



The 2020 Royal Australian and New Zealand College of Psychiatrists clinical practice guidelines for mood disorders

Gin S Malhi^{1,2,3}, Erica Bell^{1,2,3}, Darryl Bassett⁴, Philip Boyce^{5,6}, Richard Bryant⁷, Philip Hazell⁶, Malcolm Hopwood⁸, Bill Lyndon¹, Roger Mulder⁹, Richard Porter⁹, Ajeet B Singh¹⁰ and Greg Murray¹¹ Australian & New Zealand Journal of Psychiatry 2021, Vol. 55(1) 7–117 DOI: 10.1177/0004867420979353

© The Royal Australian and New Zealand College of Psychiatrists 2020 Article reuse guidelines: sagepub.com/journals-permissions journals.sagepub.com/home/anp





Abstract

Objectives: To provide advice and guidance regarding the management of mood disorders, derived from scientific evidence and supplemented by expert clinical consensus to formulate recommendations that maximise clinical utility.

Methods: Articles and information sourced from search engines including PubMed, EMBASE, MEDLINE, PsycINFO and Google Scholar were supplemented by literature known to the mood disorders committee (e.g. books, book chapters and government reports) and from published depression and bipolar disorder guidelines. Relevant information was appraised and discussed in detail by members of the mood disorders committee, with a view to formulating and developing consensus-based recommendations and clinical guidance. The guidelines were subjected to rigorous consultation and external review involving: expert and clinical advisors, key stakeholders, professional bodies and specialist groups with interest in mood disorders.

Results: The Royal Australian and New Zealand College of Psychiatrists mood disorders clinical practice guidelines 2020 (MDcpg²⁰²⁰) provide up-to-date guidance regarding the management of mood disorders that is informed by evidence and clinical experience. The guideline is intended for clinical use by psychiatrists, psychologists, primary care physicians and others with an interest in mental health care.

Conclusion: The MDcpg²⁰²⁰ builds on the previous 2015 guidelines and maintains its joint focus on both depressive and bipolar disorders. It provides up-to-date recommendations and guidance within an evidence-based framework, supplemented by expert clinical consensus.

Mood disorders committee: Gin S Malhi (Chair), Erica Bell, Darryl Bassett, Philip Boyce, Richard Bryant, Philip Hazell, Malcolm Hopwood, Bill Lyndon, Roger Mulder, Richard Porter, Ajeet B Singh and Greg Murray.

Corresponding author:

Gin S Malhi, Department of Psychiatry, Faculty of Medicine and Health, Northern Clinical School, The University of Sydney, RNSH, Sydney, NSW 2065, Australia.

Email: gin.malhi@sydney.edu.au

¹The University of Sydney, Faculty of Medicine and Health, Northern Clinical School, Department of Psychiatry, Sydney, NSW, Australia

²Academic Department of Psychiatry, Royal North Shore Hospital, Northern Sydney Local Health District, St Leonards, NSW, Australia

³CADE Clinic, Royal North Shore Hospital, Northern Sydney Local Health District, St Leonards, NSW, Australia

⁴Consultant Psychiatrist, Perth, WA, Australia

⁵Department of Psychiatry, Westmead Hospital and the Westmead Clinical School, Wentworthville, NSW, Australia

⁶Discipline of Psychiatry, Sydney Medical School, Faculty of Medicine and Health, University of Sydney, Sydney, NSW, Australia

⁷School of Psychology, University of New South Wales, Sydney, NSW, Australia

⁸Department of Psychiatry, University of Melbourne and Professorial Psychiatry Unit, Albert Road Clinic, Melbourne, VIC, Australia

⁹Department of Psychological Medicine, University of Otago, Christchurch, New Zealand

¹⁰The Geelong Clinic Healthscope, IMPACT – Institute for Mental and Physical Health and Clinical Translation, School of Medicine, Deakin University, Geelong, VIC, Australia

¹¹Centre for Mental Health, Swinburne University of Technology, Hawthorn, VIC, Australia

Keywords

Guidelines, bipolar disorder, depression, depressive disorder, management, mania, mood disorders, treatment

I. Introduction

1.1. Overview

This guideline updates the Royal Australian and New Zealand College of Psychiatrists Clinical Practice Guidelines for Mood Disorders (MDcpg²⁰¹⁵) that were published in 2015 (Malhi et al., 2015). The core composition of the Mood Disorders Committee (MDC) driving the development of the guideline (MDcpg²⁰²⁰) has remained largely the same, as has the process of evaluating the evidence and synthesising the findings.

The 2020 guidelines are published at a time of change in mental health service delivery. The COVID-19 illness and governments' attempts to manage its spread bring a range of new social, physical and psychological risks for clinicians to consider (see https://oxfordhealthbrc.nihr.ac.uk/our-work/oxppl/covid-19-and-mental-health-guidance). Acceptance and uptake of telepsychiatry has accelerated during the pandemic, with consequences for all aspects of professional practice (Smith et al., 2020). As we note below, a key challenge for clinicians is keeping abreast of technological developments, which emerge not through traditional scientific processes (across time frames of years), but through the marketplace (across time frames of months).

1.2. Methodology

Initially, the MDC identified areas within the MDcpg²⁰¹⁵ where significant changes had occurred, including the development of new therapies, or where practice and conceptualisation have evolved. Recommendations of the MDcpg²⁰¹⁵ were also carefully reviewed in light of any new evidence. The MDC then developed a draft which was informed by regular teleconferences, and a full-day face-to-face meeting.¹ The draft then underwent further revisions in light of feedback from key College committees (see Appendix A).

Once the foci of the MDcpg²⁰²⁰ agreed, the MDC resolved to develop evidence-based recommendations (EBR; see Appendix B), and where this was not possible, for example because of insufficient evidence, to develop consensus-based recommendations (CBR). To this end, literature in PubMed, EMBASE, MEDLINE, PsychINFO and Google Scholar was searched to identify current research and clinical guidance pertinent to proposed new or updated sections. Searches prioritised recent evidence, systematic reviews and meta-analyses. These literature searches were supplemented by resources known to the MDC.

The MDC comprised members of the 2015 MDC from the disciplines of psychiatry and psychology with specific expertise in the management of mood disorders in adults, children and adolescents. An additional member with expertise in child and adolescent mental health was appointed to the MDC in 2019. RANZCP committees, faculties and sections were notified of the MDcpg²⁰²⁰ and the terms of reference were approved by the RANZCP Committee for Practice, Policy and Partnerships and tabled at the RANZCP Board.

Preparation of the MDcpg²⁰²⁰ has been funded solely by the RANZCP, with acknowledgement of the significant pro-bono contributions of MDC members.

Finally, in addition to extensive iteration with College committees, the MDcpg²⁰²⁰ underwent comprehensive peer review conducted formally by the ANZJP.²

1.3. Scope

The MDcpg²⁰²⁰ retains its focus on mood disorders and continues to uniquely combine both depressive disorders and bipolar disorders, reflecting the reality of clinical practice; where mania (bipolar disorder) usually emerges in the context of pre-existing depression that may, or may not, have been diagnosed as yet. However, more emphasis has been placed on diagnosis, classification, assessment and formulation. A new framework for treatment is presented along with the introduction of a number of novel paradigms. The relationship between psychological and pharmacological approaches has also been clarified, and new sections have been added on child and adolescent mood disorders, physical treatments and response to treatment.

As per the original guidelines, the MDcpg²⁰²⁰ is intended for use by specialists (psychiatrists and psychologists) and all those involved in the clinical management of mood disorders in different settings, in particular general practitioners. Catering for such a diverse audience means that any recommendations made by the MDcpg²⁰²⁰ should be actively appraised in the reader's own professional context. Professional context includes the clinician's training (e.g. psychiatrist, GP, psychologist), expertise and interest (e.g. mood disorder specialisation, child/adolescent disorders, psychological experience) and the networks in which they practice (e.g. sole practitioner, secondary or tertiary centre, managed care). To provide one example of how context should influence application of these recommendations, while psychological treatment may be a safe initial monotherapy for severe depression when delivered within a specialist mood disorders clinic, the recommendation may not be appropriate if adopted by a sole practitioner.

Four further underpinning assumptions should be noted:

- First, the guidelines assume a model of *collaborative care* across professionals and disciplines. We acknowledge that this is not always possible but advocate that it is the ethical responsibility of professionals to attempt to create this collaboration even in sometimes suboptimal contexts.
- 2. Second, the focus of these guidelines is *clinical* management (i.e. treatment managed by clinicians such as psychiatrists, GPs and clinical psychologists), but such management occurs in the context of other determinants of mental health and well-being, including the important role played by carers, family and social support networks and services.
- 3. Third, as the title suggests, the guidelines adopt a largely nomothetic, *group-level approach* to mental health, focusing on mood disorders/diagnoses and evidence-based practice (Courtois and Brown, 2019; Van Os et al., 2019), while also pointing to idiographic considerations such as individual differences, including ethnicity, class, gender, minority group status (e.g. sexual identity), personality and common physical/mental health comorbidities. Clearly, the number and variety of these factors precludes detailed analysis and at many points the guidelines simply emphasise the clinical importance of individualised case formulation and the use of practice-based evidence to inform personalised care (see also MDcpg²⁰¹⁵).
- 4. Finally, the guidelines assume an *active engaged patient*, with whom decision-making is shared in a strong, supportive clinical relationship (Rush, 2017). This assumption is consistent with the chronic illness self-management model widely accepted in the management of mood disorders (Yatham et al., 2018), and the recovery-oriented, resilience-development emphasis of the MDcpg²⁰¹⁵. Patient preference has been shown to improve engagement, retention and outcomes (Mergl et al., 2011) and it is therefore a factor in treatment choice in some of the recommendations.

1.4. Navigating the MDcpg²⁰²⁰

The MDcpg²⁰²⁰ uses the MDcpg²⁰¹⁵ as a foundation. Many of the principles and general recommendations of the MDcpg²⁰¹⁵ still apply; however, the specifics of management have been revised and updated considerably. Therefore, to navigate the MDcpg²⁰²⁰ it is useful to briefly review its structure and to refer to the roadmap provided in Figure 1, which outlines its key components and the order in which they have been presented.

Structure. The MDcpg²⁰²⁰ begins with a new section on the aetiology and pathogenesis of mood disorders reflecting

advances in basic and clinical neuroscience yielding new knowledge that is relevant to understanding the basis of mood disorders. This is followed by an update on classification and refinement of assessment and formulation, and a new section introducing novel models for the clinical management of mood disorders.

The treatment of mood disorders is broadly divided into the management of depressive and bipolar disorders with greater emphasis on suboptimal response and the introduction of a response perspective instead of treatment resistance. More detailed management figures are presented that summarise treatment approaches for Major Depression, Bipolar Depression, Mania and Maintenance therapy for bipolar disorder (BD). In addition, totally new management figures are presented for mixed states, the appraisal of maintenance therapy in BD and the channelling of response. The clinical management of complex presentations and special populations has also been updated with particular emphasis on children and adolescents.

2. Classification

The MDcpg²⁰²⁰ adopts a pragmatic approach to mood disorders taxonomy so that diagnostic and treatment recommendations can be easily applied to clinical practice.

2.1. Phenomenology

The signs and symptoms that define mood disorders are essentially those shown in Figure 2. Traditionally, these have been divided into those that characterise depression and those that signify mania (Malhi and Bell, 2019a; Malhi and Mann, 2018). Many symptoms belong to one syndrome or the other depending on the direction of change. For example, a lack of energy (fatigue, lassitude) reflecting depression versus increased energy that typifies mania. However, some symptoms are more specific for one pole as compared to the other, such as guilt in depression and prolixity in mania.

Notably, few symptoms are unique to either syndrome and some, such as irritability, seem to occur equally in both (Bell et al., 2020). Furthermore, many of the symptoms are not too dissimilar to normal changes that individuals experience, and it may be simply the duration and severity that is deemed unusual or cause for concern. For example, changes in sleep and appetite, vicissitudes of mood, being able to attend and concentrate, and having motivation and drive. Normally, all of these vary considerably in normal health and so determining cut offs can be difficult both subjectively and objectively. Therefore, clinically, it is important to elicit these symptoms if they are not spontaneously reported. In other words, it is necessary to ask systematically about each of the symptoms and also inquire as to whether they are causing any functional impairment, that is to say, imposing any limitations on what the person can do in their day-to-day activities, both work and leisure.

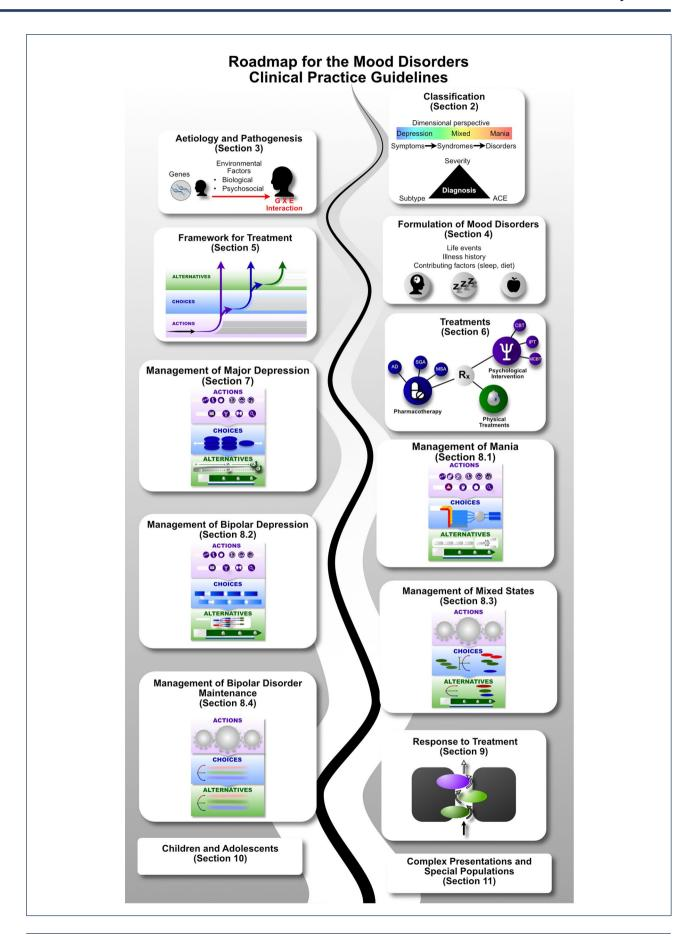


Figure 1. Roadmap to the 2020 Mood Disorders Clinical Practice Guidelines.

Beginning with the classification of mood disorders, the CPGs first define depression and bipolar disorders and then explain the aetiology and pathogenesis of these illnesses, focusing on key determinants. The formulation of mood disorders is then outlined to accord with a new framework for treatment. The treatments and the evidence for them are then reviewed in detail, providing the necessary context for management strategies which follow. The clinical management of mood disorders is then considered, moving across the spectrum from depression to mania and from acute treatment to maintenance therapy – concluding with a detailed examination of response to treatments. The guidelines finally consider child and adolescent presentations of mood disorders, and other complex presentations alongside the occurrence of mood disorders in special populations and at particular times in life.

Some symptoms may require more active probing by the clinician. For example, patients may be reluctant to raise issues of self-harm and suicide (Malhi et al., 2019a). Most patients will not volunteer these ideas unless specifically asked, and even then, may be somewhat guarded. The onset of some symptoms can be insidious and indeed so gradual that the individual themselves is unaware of any significant change. For example, the loss of the ability to experience pleasure (anhedonia) may be gradual and subtle and may only become evident through targeted inquiry. In addition to eliciting the full gamut of symptoms, it is important also to screen for these over a reasonable period of time. While diagnoses require symptoms to be present for at least 2 weeks for depression and a week for mania, these duration criteria are somewhat arbitrary. Clinically, it is more important to review the history for several months prior to presentation to identify the onset of an episode of illness. As with all psychiatric history (anamnesis), it is important to obtain a corroborative account, and this is particularly useful when assessing for change.

Finally, it is important to note that typically, emotional symptoms fluctuate and may do so even within the period of 1 day (diurnal variation), and so it may be necessary to assess patients at different times of the day to obtain an accurate picture of their mental state (Kaufmann et al., 2020). It is also important to remember that symptoms can be masked by medication.

2.2. Spectrum

The term mood disorders in the MDcpg²⁰²⁰ encompasses both depressive and bipolar disorders which exist on a continuum (see Figure 3). The concept of a spectrum is important to bear in mind when considering the diagnosis and the management of mood disorders. This dimensional perspective applies to both syndromes individually, such as depression and mania, and to the juxtaposition of disorders within the broader category of mood disorders. It also applies more granularly to individual symptoms such as low mood, lack of energy and cognitive slowing. The concept of dimensionality is important and is reflected in a number of substantive changes to classification in this guideline.

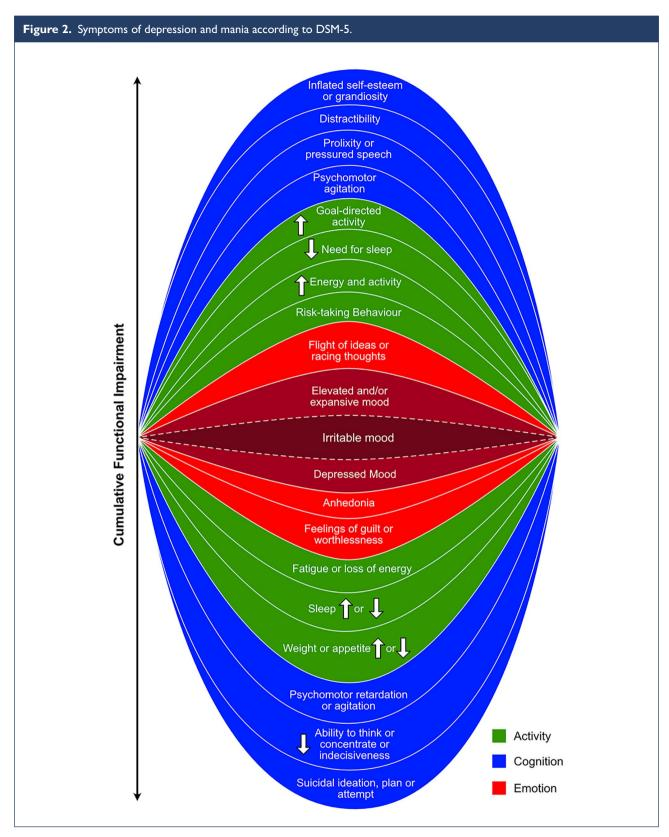
This spectrum differs from what has been described as the 'bipolar spectrum' in which the affective instability of borderline personality disorder, cyclothymia and bipolar disorder subtypes are considered to be on a continuum (Akiskal and Pinto, 1999).

2.3. Classification systems: DSM-5 and ICD-11

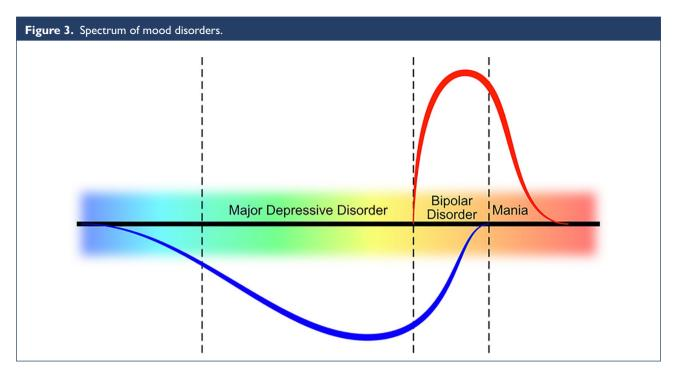
In clinical and research practice, the definitions of mood disorders are drawn from the major classificatory systems DSM-5 and ICD-11. The MDcpg²⁰²⁰ recognises practical strengths of these taxonomies such as their reliability, familiarity and frequency of uptake and therefore they remain an option for describing the clinical presentations of mood disorders. However, there are key aspects (see 1–3 below) that we consider to be important for achieving more accurate and meaningful diagnoses (Malhi and Bell, 2019c). In addition, the MDcpg²⁰²⁰ provides alternative schemas that better approximate clinical description with reality and enrich diagnostic formulation:

- 1. First, the MDcpg²⁰²⁰ no longer distinguishes bipolar I and bipolar II disorder. It is our basic premise that all syndromes characterised by symptoms of mania are best described simply as bipolar disorder (see *Bipolar disorder subtypes, in section 2.3*).
- Second, a new model for grouping the phenomenology of mood disorders is presented (see ACE model, in section 2.3). It offers an alternative to the standard classification models and the subtyping approach. Used in conjunction with the existing schemas, it enables the diagnosis of mood disorders to be more specific and their management to be more sophisticated.
- Third, mixed mood states are conceptualised differently to how they are in DSM-5 and ICD-11, and this allows for their coexistence as an independent mood state alongside depression and mania.

Bipolar disorder subtypes. Both DSM-5 and ICD-11 divide bipolar disorders into bipolar I and bipolar II (Nierenberg, 2019). However, the MDcpg²⁰²⁰ no longer makes this distinction because partitioning bipolar disorder in this manner is arbitrary and does not meaningfully inform management (Malhi et al., 2019f). Categorising bipolar presentations as bipolar II also fails to capture those individuals that have mania for very short periods of time (e.g. 2–3 days) and the alternatives offered by DSM-5, for example, short-duration hypomania, are rarely used (Gitlin and



This schematic shows the symptoms listed within DSM-5 for an episode of both mania and depression. These symptoms have been coloured according to the ACE domains (see 'ACE model', in section 6.1) in which they are predominant (Green = activity; Blue = cognition; Red = emotion). These symptoms, although producing cumulative functional impairment as more are present, are not ranked in any particular order (i.e. inflated self-esteem is not more indicative of mania than elevated and/or expansive mood).



In addition to individual symptoms being dimensional (varying severity), such as level of energy, ability to concentrate and feelings of pleasure, mood disorder diagnoses are also thought to exist on a spectrum. This ranges from mania through bipolar disorder to major depressive disorder. The schematic shows the various 'diagnostic categories' (shown within a colour spectrum band) and also shows the two syndromes, mania and depression. Of note, both mania and depression can be present uniquely giving rise to unipolar mania and unipolar depressive disorder but can also occur together (shown overlapping) to create bipolar disorder (Angst et al., 2019). Critically, the schematic suggests that there is no meaningful distinction between the depressive symptoms in major depressive disorder and those seen as part of bipolar disorder, namely 'bipolar depression' and to date, this appears to be a valid interpretation. Finally, the figure makes an important point regarding mania, which can occur on its own (though rare) and must be present in order to designate bipolar disorder.

Malhi, 2020; Malhi et al., 2019f). Thus, in the MDcpg²⁰²⁰ all syndromes characterised by symptoms of mania are simply referred to as bipolar disorder.

To quantify the duration of mania, the number of days can be specified (e.g. symptoms of mania lasting for 5 days) (Malhi et al., 2019g) and to measure impact the degree of impairment can be described as mild, moderate or severe. The relevant prevalence statistics for both depression and bipolar disorder are briefly summarised in Table 1.

ACE model. DSM has long conceptualised mood disorders as discrete syndromes. A key problem is that conceptualising mood disorders in this categorical and largely dichotomous manner fails to capture clinical reality, in which admixtures of the two mood states are common. The ACE model, which emphasises the domains of activity and cognition alongside emotion, provides one means of addressing these problems (Grunebaum, 2019; Malhi et al., 2018a).

Using the ACE model, the primacy given to mood states can be supplanted by the three main components: *activity, cognition* and *emotion*. For the most part, the severity of symptoms within a domain, and the domains themselves, varies in unison, reflecting the intrinsic coupling of the various pathophysiological components. Naturally, some separation may occur because of inherent latencies and

Table 1. Prevalence of mood disorders.

Depression

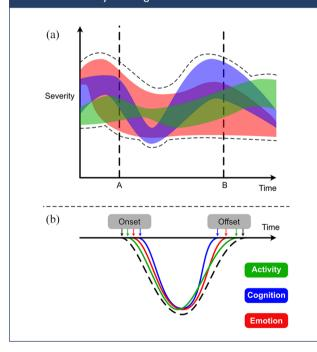
- 12-month prevalence of major depressive disorder 6%.
- Lifetime risk of depression II-I5%
- In primary care one in 10 patients present with depressive symptoms
- Onset of first episode of depression-adolescence to mid-40s
- 40% of patients with major depressive disorder experience their first episode of depression before the age of 20
- Average age of onset of depression is mid-20s
- Gender ratio F:M 2:1

Bipolar disorder

- Lifetime prevalence of bipolar disorder is 1%
- Lifetime prevalence of bipolar spectrum disorders is 2.5%
- Nearly half of patients experience recurrence within 2 years
- Mean age of onset is late teens, but mean age of diagnosis is late 20s
- Ratio of manic episodes to depressive episodes is 1:3
- Highest suicide risk (30–60 times the general population)
- Gender ratio F:M 1:1

qualities of certain symptoms and domains. The model is useful, however, because, unlike the dichotomous, polarity-driven model used to define depression and bipolar disorder, the ACE model allows for the conceptualisation of

Figure 4. Differential components and timing of ACE components within mood episodes (adapted from Malhi et al., 2018a). (A) The schematic shows the three activity (green), cognition (blue) and emotion (red) that vary in severity over time. The overall range of severity (peak and trough) is shown with a black dashed line. At points A and B, the overall severity seems to be the same. However, it is evident that the various domains vary significantly such that the most prominent at point A is emotion, followed by cognition, however, at point B this order is reversed, and cognition is the major contributor to severity. Thus, by mapping domains and individual symptoms, rather than the syndrome as a whole, the ACE model provides a more granular understanding of changes over time. (B) The differential onset and offset of symptoms over time. The black dashed line shows the overall change in symptoms with depression emerging gradually and resolving slowly. However, within this, it can be seen that changes in activity precede those of emotion and cognition and that in response to treatment or spontaneous remission, it is the cognitive symptoms that recover first followed by emotion, with activity taking the longest. This is important when monitoring the effects of treatments and also when communicating to patients what to anticipate as regards recovery. Often as initial symptoms remit, they may lead a patient to believe that they have recovered and may even prompt them to consider stopping treatment. However, as is evident, some symptoms take considerably longer to remit and therefore it is important to emphasise to patients that they continue with treatment until they have regained full function.



mixed states as an asynchrony of the domains. The 'pure' states of depression and mania therefore simply reflect the occasions when the direction of change and the severity of symptoms are similar. Mixed states, therefore, arise when there is an uncoupling between the various domains and the symptoms they contain.

In the ACE model, symptoms can be mapped along each of the domains (axes) in unison or separately (see Figures

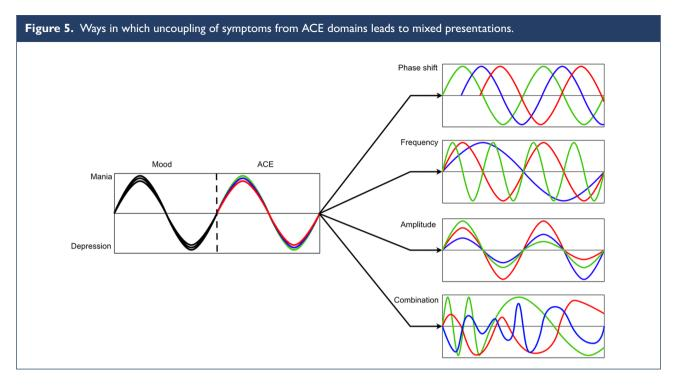
4–8). Asynchrony between the various domains allows for the expression of mixed states – for example, permitting individuals to be simultaneously extremely low in mood and yet agitated in activity and accelerated in thinking (cognition). The model also explains how treatments, which differentially impact the various domains, may result in a complex mixed picture in which the domains are uncoupled - for example, in response to an antidepressant with cognitive and activating properties these domains may separate from mood (see Figure 7). Furthermore, the ACE model facilitates the detection of mood disorders by drawing attention to those symptoms that patients more commonly experience. For instance, the inability to think, concentrate or remember things, or be motivated and active in terms of functioning. By assigning equal importance to a much broader range of phenomenology, the ACE model ensures that, in the context of treatment, goals such as remission and recovery are gauged across the full spectrum of symptoms.

Thus, in addition to providing greater cross-sectional richness, the ACE model also affords a more granular consideration of the natural chronology of symptoms, allowing for differential response times across domains (see Figure 4).

The ACE model is yet to be widely used in clinical outcomes research, so treatment recommendations in MDcpg²⁰²⁰ remain largely informed by trials using the categorical DSM/ICD diagnoses. The ACE model is offered here as a useful dimensional addition to case formulation and treatment planning (Henry, 2019) (see section 4 'The formulation of mood disorders'). The categorical diagnoses remain pragmatically useful, and next we introduce some clinical nuances concerning these diagnoses.

Mixed states. Mood states featuring symptoms that are regarded typically as those of depression or mania, when occurring concurrently, are described as mixed states. Research studies have shown that these mixed states are relatively common in clinical practice, but remarkably they are seldom diagnosed. Previously (in DSM-IV) mixed states could be captured and coded as mixed episodes; however, this is no longer the case and so data regarding the prevalence of mixed states are scarce. In place of mixed episodes, DSM-5 introduced a specifier ('with mixed features', referring to the presence of symptoms from 'the opposite pole') that can be 'attached' to a mood episode such as depression or mania (Kontis and N Fountoulakis, 2019).

However, the DSM-5 mixed states specifier fails to accurately capture mixed states because, somewhat ironically, its definition of 'at least three of the following symptoms' (from the opposite pole) does not specify which symptoms are most important and key symptoms such as distractibility, irritability and psychomotor agitation do not feature. This means all manner of mixed states are lumped together with no consideration of the number or nature of the symptoms (Barbuti et al., 2019). Recently developed rating scales may be able to capture the clinical profile of mixed states in granular detail but as yet these are not being widely used (Malhi



On the left the schematic shows the typical changes in mood that reflect mania and depression (black). The trifold composition of these is then shown within the ACE model reflecting activity (green), cognition (blue) and emotion (red). The figures on the right show how changes of different kinds can, each and altogether, lead to a complex presentation in which the symptoms appear to be mixed. A shift in phase, a change in frequency, an alteration in amplitude and combinations of these can lead to a wide variety of manifestations as well as differing levels of severity. This is important to understand as it reflects reality, where mixed states are varied and complex, and pure states of mania and depression are comparatively uncommon.

et al., 2017a; Zimmerman et al., 2014). In addition to using rating scales, the ACE model may assist in defining mixed states.

In the ACE model, there is no tension between having mixed states and 'pure' forms of depression and mania to conceptualise the nature of the component symptoms and domains of mood disorders. This is in contrast to DSM, where an impression of mixed states can only be captured by specifying symptoms occurring in a predominant depressive or manic mood state, which does not reflect reality.

This conceptualisation of mixed states is not new and it draws upon that originally proposed by Weygandt and Kraeplin. Recently, it has once again been described in detail (Malhi et al., 2018a, 2019e).

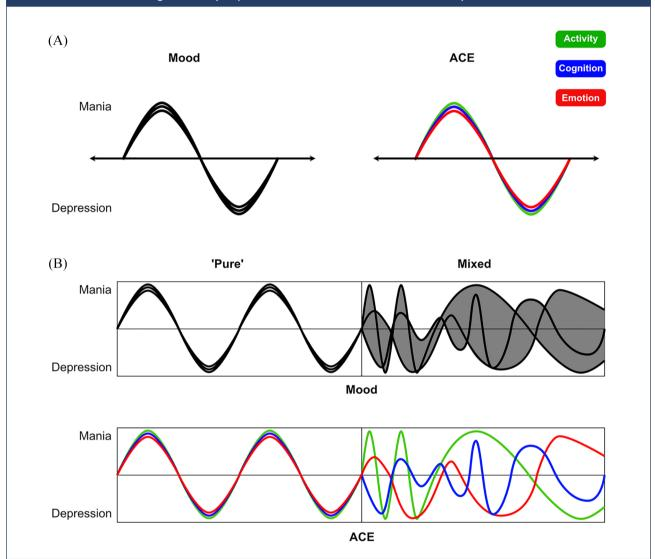
It is important to note that mixed states themselves are likely to be very heterogeneous. First, because of different causes bringing about mixed states, and second, simply because of the very many symptoms that can be variously combined to produce a myriad of presentations. Dissecting the latter clearly requires further research; however, it is important to separate the various aetiological subtypes as this greatly informs treatment strategies.

Given the potentially recurrent nature of mood disorders, the typical patterns of distribution of mood episodes in which depression and mania alternate can appear such that they are *juxtaposed* or that they are *interspersed*,

shifting from one episode to the next, or *dispersed* with periods of euthymia separating them. It is therefore natural at times for patients to experience transition directly from mania into depression and vice versa. As one episode subsides, the other takes hold, presumably because of the underlying mechanisms gearing such changes. In these instances, there will inevitably be brief periods of time where there is intermingling of depressive and manic mood symptoms. These periods are best described as *transitional* mixed states, as they occur 'naturally' and reflect the changing pattern of mood disorders.

Another potential kind of mixed state is in fact a phenocopy wherein extremely rapid cycling of mood symptoms from depression to mania and vice versa can appear to create a state in which both depressive and manic symptoms co-occur. Rapid cycling is broadly and non-specifically defined as four or more episodes of either mania or depression occurring over a period of 12 months.³ However, in practice, it is not uncommon for many more episodes to occur within a period of 12 months and there are many instances in which rapid cycling appears to occur with a periodicity of weeks and sometimes days. These kinds of presentations have been described as ultra-rapid cycling and ultradian. Given that an episode of mania requires symptoms to be present for 7 days or more, and depression requires symptoms to be present for at least 2 weeks, it can

Figure 6. Conceptualisation of mixed states according to the ACE model. (A) The conventional model of mood disorders with changes in mood (along with other symptoms) contributing to expressions of mania and depression. These can be partitioned into activity, cognition and emotion shown respectively in green, blue, and red as part of the ACE model. (B) The pure states of depression and mania are contrasted with the common mixed presentations seen in clinical practice. If only mood is mapped, as in the upper part of the diagram, mixed states do not follow from the bipolar dichotomy of mania and depression (denoted by grey shading). They are, therefore, challenging to diagnose clinically and have proven difficult to investigate. However, if mood states are mapped using the ACE model, then mixed states can be readily understood as uncoupling of the various symptoms from different domains leading to a variety of patterns and manifestations as seen in clinical practice.

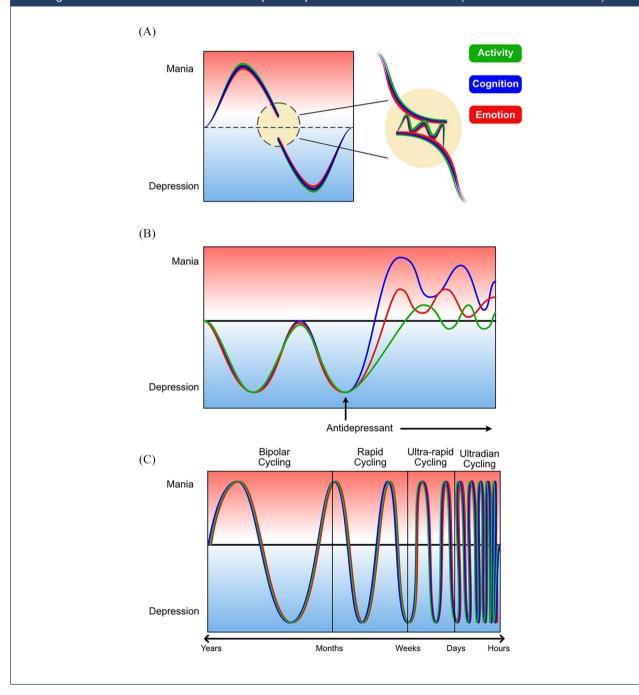


be seen that if the polarity of symptoms is changing within these time frames, then technically it is not possible to define either episode and so essentially a mixed state exists. However, this is not a 'true' mixed state per se as the symptoms are not necessarily comingled or coterminous, but instead occur with a rapidity and frequency that cannot be captured descriptively. This then is a *cycling* mixed state.

The third kind of mixed state that is separate from idiopathic mixed states is that which is caused/triggered by a treatment. Usually, it is when a treatment is first commenced that this type of mixed state occurs. However, sometimes it can be because of a change in dose. This type of mixed state occurs because treatments have differential effects on the various symptoms and domains and if this difference in efficacy is marked, then an effect may occur almost exclusively within symptoms within one or two of the three domains. This then leads to uncoupling between activity, cognition and emotion, which clinically manifests as a mixed mood state.

Therefore, in sum, there are four types of mixed states: transitional, treatment-induced, cycling and idiopathic.

Figure 7. Aetiological subtypes of mixed mood states (adapted from Malhi et al., 2019e). This schematic shows the heterogeneity of mixed states illustrating three alternative phenocopies of *idiopathic* mixed states. (A) *Transitional* mixed states in which the period of transition between mania and depression inevitably involves a brief time during which symptoms from both depression and mania may be present (yellow circle). This can give the impression of a mixed mood state when in fact it is the straightforward shifting of mood from one pole to the other. Note, although the transition is shown from mania to depression, the converse is also possible. The mixed state can be further extended if the latency of individual domains is different. (B) The effect of an antidepressant which can lead to the uncoupling of the domains and thus produce a mixed state. The differential impact of an antidepressant – for example, affecting cognition more so than emotion and activity – may lead to a difference emerging in the rate of change of symptoms such that the various domains are uncoupled for a period of time. This is a *treatment induced* mixed state, which is different to an intrinsic (idiopathic) mixed state. (C) Shows how rapid cycling can occur at extremely high frequency such as ultra-rapid and ultradian cycling with mood swings occurring in days and hours. The rapid swings can give the impression of a mixed state with an individual appearing depressed in the morning and manic in the afternoon, for example. Such rapid changes would also be subject to transitional mixed states; however, again, this is not a true intrinsic mixed state. The aetiology of these three types of mixed states is important as treatment approaches to manage these mixed states are different to those potentially useful for intrinsic mixed states (see section 8.3. 'Mixed states').



Mixed (mood) states versus affective dysregulation in border-line personality disorder. Patients with borderline personality disorders (BPD) are known to suffer significant periods of affective dysregulation which can resemble Mixed States. While the clinical presentations of emotional disturbance in each of these disorders are characterised by common features of multiple emotional, cognitive and behavioural disturbances, there are important distinguishing features of each (Bassett, 2012; Bassett et al., 2017; Bayes et al., 2016a, 2019; Chapman, 2019).

The affective dysregulation evident in BPD is typically characterised by rage, irritability, affective instability or lability (changes occurring over minutes or hours), and often prominent efforts to prevent abandonment despite abrasive interpersonal behaviours. Depressed and anxious mood may be prominent, but usually less intensely than anger. Indeed, interpersonal difficulties frequently precipitate affective instability. The pursuit of important life goals is often severely disrupted, particularly significant relationships.

In contrast, mixed mood states in bipolar disorders typically comprise combinations of a variety of affective symptoms (e.g. depression and mania), with concomitant disruptions of thought processes and behaviours. Changes in these states extend over hours or days, and only occasionally include rage as a prominent emotional state. Depressed mood is more common, although elevated mood also occurs. The development of mixed affective states tends to occur with a prominent level of autonomy, only being linked to external events and interpersonal interactions to a limited degree.

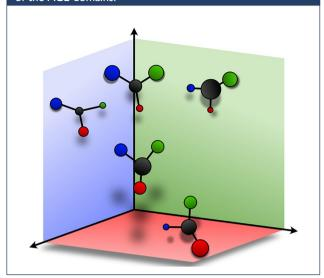
2.4. Severity

The categorisation of mood disorders according to severity is widely used in clinical practice. Severity serves as a shorthand for acuity of illness and the need for different kinds of interventions. It is also used to indicate different types of depression. For example, 'severe depression' is often used to indicate melancholic and psychotic presentations of mood disorders and those featuring suicidal thinking. Clinically, depression is also often described as mild or moderate — suggesting that it can perhaps be managed within the community or that it is likely to be responsive to psychological interventions alone.

In DSM-5, severity is implied by the number of symptoms the individual has and the extent to which they are functionally impaired. Similarly, the effect on functioning is captured in ICD-10/11 with depressive episodes described as mild, moderate or severe on the basis of the number of symptoms they are experiencing and the degree of distress this causes along with their impact on activities.

However, these broad bands of severity (mild, moderate, severe), while pragmatic and sometimes useful, are difficult

Figure 8. Schematic showing how symptoms relate to each of the ACE domains.



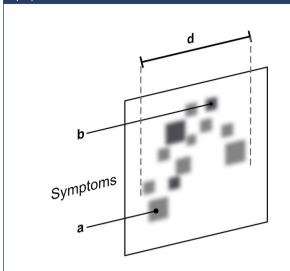
This schematic illustrates how individual symptoms of mood disorders can be conceptualised as relating to the domains of activity (green), cognition (blue) and emotion (red). Here, each collection of spheres is representative of a symptom. The size of the coloured spheres indicates how strongly the symptom aligns with the corresponding domain, for example, a symptom with a large red sphere but small green and blue spheres is closely aligned with the emotion domain. The black central sphere of each symptom is representative of the severity of the symptom, with larger black spheres indicating greater severity. The positioning of each symptom in the three-dimensional space is a further indicator of how each symptom relates to the three ACE domains, with the proximity of a symptom to a domain indicating how strongly that symptom aligns with that domain.

to apply with consistency and often do not provide sufficient detail to meaningfully inform treatment. Therefore, where possible, other schemas (e.g. ACE model and subtypes) should be used in conjunction with an assessment of severity to inform management (see section 4.1. 'Formulation' and Figure 12).

2.5. Subtypes

Depression is heterogeneous and is thought to comprise a number of subtypes (see MDcpg²⁰¹⁵, page 102). Each subtype is characterised phenotypically by the prominence of particular symptoms (see Figures 9–12). Clinically, specifying depression as a subtype can be helpful in determining management. *Anxious distress*, for example, denotes high levels of anxiety and possible risk of suicide. *Mixed features* reflect a bipolar diathesis and require caution when prescribing conventional antidepressants. Some subtypes respond preferentially to particular medications. For example, *melancholia*, which is often characterised by anhedonia, psychomotor changes and guilt, is more likely to benefit from broad-spectrum antidepressant treatment and agents that engage dopaminergic and noradrenergic

Figure 9. Diagnostic approaches to mood disorders – symptoms.

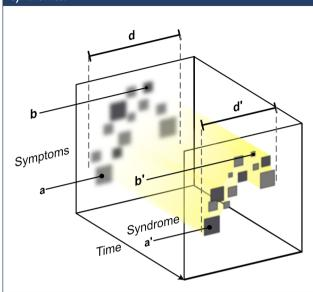


This figure shows a variety of symptoms putatively belonging to mood disorders. They are distributed broadly, of various sizes and differing shades of grey. Each square represents a symptom and the differences in size reflect the relative contribution of each symptom to the mood disorder. For example, guilt and anhedonia generally carry more weight than fatigue and changes in appetite. The relative contribution of particular symptoms (the size) will vary from individual to individual and from presentation to presentation but in the evolution of a specific episode (as shown in Figures 9–12) the pattern and differential in size remains the same. The contribution of a symptom to the overall clinical picture is different to its severity. Severity is shown by differences in the shades of grey - with darker colours reflecting greater severity of that particular symptom as compared to others. Therefore, in this figure, comparing symptoms a and b, it can be seen that symptom a could be a symptom such as anhedonia, which is more characteristic of a mood disorder such as depression, whereas b, being much smaller, could reflect anxiety (still a common feature but not a core characteristic). However, in this instance, the latter (b, representing say anxiety) is much more intense (severe) and hence is darker than a, which is present, but not to a marked extent.

neurotransmission (Malhi et al., 2005). This is even more the case with psychotic depression in which the features of psychosis can be mood congruent or incongruent and typically involve delusions and sometimes even hallucinations. In this subtype, antipsychotic medication along with antidepressants is more effective than either alone and ECT is sometimes needed (see section 4.1. 'Formulation', for integration of schemas when determining treatment).

The unification of diagnostic approaches for mood disorders. Greater precision can be achieved by employing a number of diagnostic approaches in unison. Figures 9–12 show the emergence of a mood disorder and illustrate the integration of several approaches (Figure 12). These are explained separately in Figures 9–12 as symptoms progress to form a syndrome and then attract a mood disorder diagnosis (Figures adapted from Malhi et al., 2020b).

Figure 10. Diagnostic approaches to mood disorders – syndromes.

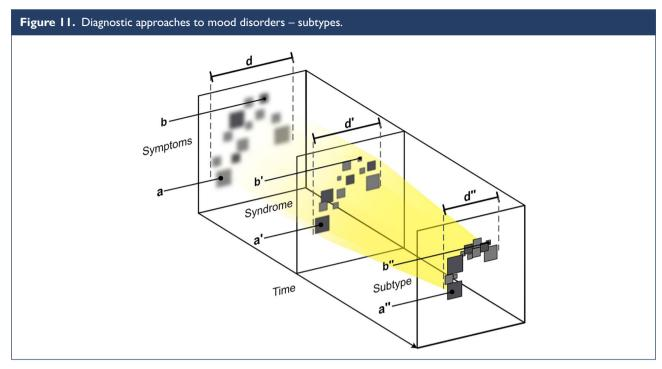


This schematic shows the emergence of a syndrome. The aggregation of symptoms to form a syndrome is shown schematically by the symptoms gradually coming together over time (\underline{d} to \underline{d}). The symptoms at the syndrome level are necessarily more closely associated – reflecting their inter-relatedness. During the transition from symptoms to syndrome, the boundaries of individual symptoms also become clearer reflecting consolidation of underlying mechanisms that putatively drive their generation. This increased delineation lends clarity to the designation of a group of symptoms as a syndrome. The change in shading from \underline{a} to \underline{a} for example, indicates that this particular symptom has increased in severity – and as individual symptoms become clearer and more prominent, the syndrome as a whole also becomes more discernible clinically.

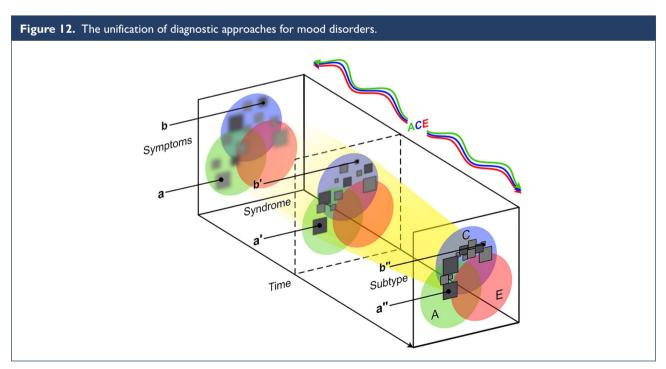
2.6. Bereavement

Depression after bereavement is common, with longitudinal assessments indicating that 20–25% of bereaved people develop depression at some point (Galatzer-Levy and Bonanno, 2012; Maccallum et al., 2015; Pham et al., 2018). Prior to DSM-5, clinicians were advised to use caution in diagnosing depression after bereavement because it may result in over-diagnosis in the context of expected levels of grief. In DSM-5, this 'bereavement exclusion' was removed because of evidence that depression in the wake of bereavement is not qualitatively different from depression following other life stressors (Kendler et al., 2008) and subsequent evidence has supported this decision (Jozwiak et al., 2013).

DSM-5's decision to remove the bereavement exclusion from major depressive disorder (MDD) was widely criticised as 'medicalising grief', but DSM-5 is clear that (a) understandable and culturally appropriate responses to life events (like grief as a response to bereavement) are not mental disorders and (b) MDD is a mental disorder which can be triggered by stressors including, *but not limited to*, bereavement (see section 3.1 'Stress').



The aggregation of symptoms continues ($\underline{d'}$ to $\underline{d''}$) indicating that symptoms are now strongly correlated and associated with each other, and at this point a diagnosis can be made; and a particular subtype may be evident. At the same time, throughout this process there is increasing functional impairment, and this is shown by the overall yellow shading of the symptoms as they form a syndrome and then a potential subtype. Darkening of the yellow shading reflects increasing functional compromise because of the mood disorder. This is important because it is the aspect of the illness that usually concerns patients the most and because it is a summative effect of the illness it can serve as a useful diagnostic measure.



Here, the backdrop to the symptoms is shown indicating that each belongs to one or more domains, namely activity (A, green), cognition (C, blue) and emotion (E, red). These three overlapping domains also provide a useful perspective from which to view the emergence of a syndrome. The variation in different domains is shown as fluctuations within the ACE model schematic and it is important to note that syndromes span the various domains and indeed individual symptoms can also migrate as they crystallise. For example, after initially manifesting within the activity domain symptom \underline{a} gravitates increasingly towards its cognitive and emotional components (\underline{a} to \underline{a} ' to \underline{a} '). Thus, by carefully appraising and integrating the various aspects of symptoms as they emerge and coalesce to form mood disorder syndromes and by utilising more than one means of arriving at a diagnosis, the figure illustrates how a more precise and sophisticated diagnosis can be achieved.

Considerable evidence has now accumulated that a third possible mood outcome of bereavement can be delineated. ICD-11 has introduced the new diagnosis of *prolonged grief disorder*, a symptom constellation that can be differentiated from both normal grief and major depression. The disorder is characterised by *persistent longing* for the deceased that is associated with *emotional pain* and can also involve a sense of *meaninglessness, inability to accept the death, difficulty in engaging with future activities or other relationships*, and *loss of identity*. In practice, it is very common to have comorbid major depressive disorder and prolonged grief disorder, and therefore clinically, the main point to note in making a differential diagnosis is to elicit the presence of persistent yearning or longing for the deceased that impedes one's ability to function (Shear, 2015).

The clinical significance of this new diagnosis is that prolonged grief disorder may warrant a specific treatment approach. A series of controlled trials have shown that cognitive behaviour therapy involving emotional processing of the loss via a form of exposure therapy, cognitive reframing of beliefs about the loss, and structured activities to bolster future goal setting and activity scheduling leads to a marked reduction of prolonged grief symptoms (Bryant et al., 2014; Shear et al., 2014). Importantly, this approach has been shown to be superior to interpersonal psychological therapy (Shear et al., 2005) and antidepressant treatment (Shear et al., 2016).

2.7. Mood disorders and personality disorders

The forthcoming version of the International Classification of Diseases (ICD-11) allows clinicians to describe the core personality function as mild, moderate or severe when characterising personality disorder (PD; Tyrer et al., 2019). Clinicians can then choose to describe features of personality disorder by specifying one or more trait domains: negative affectivity, detachment, disinhibition, dissociality and anankastia. Additionally, a borderline pattern qualifier may be used. Assessing core personality functioning may be more useful than assessing specific PD types since it is more predictive of psychosocial functioning (Crawford et al., 2011; Morey et al., 2013). Patients struggling with impaired capacities for emotional regulation, self-worth and intimacy may be more likely to experience depression and less likely to remit (Bach, 2018). Accessing core personality functioning should help inform clinical management of patients with mild to moderate depression according to the level of their personality dysfunction. Those with more personality dysfunction may need more intensive and supportive treatment (Bach, 2018).

The distinction between BPD and mood disorders has become clearer. Developmentally, patients with BPD have been reported to have higher prevalence and greater severity of adverse childhood events, particularly sexual abuse,

and depersonalisation during childhood (Bayes et al., 2016b). Clinically, the traits of emotional lability, anxiousness, separation insecurity, hostility, impulsivity, risk taking and chaotic interpersonal relationships are significantly more prominent in BPD than bipolar disorder (Fowler et al., 2019).

2.8. Adolescents and children

Major depression. MDD is relatively uncommon in children and unlike its distribution in adults, it affects males and females equally. However, the incidence of MDD rises from mid-adolescence, when the M:F ratio begins to approach that seen in adult populations. The predominant symptom of childhood depression may be irritability rather than depressed mood, and other typical features include an insidious onset and periods of normal reactivity, such as when playing with friends. Melancholic features are extremely rare and invite a search for an organic cause such as prolactinoma. Hallucinations may be reported but are often a marker of traumatic experiences rather than psychosis (Hielscher et al., 2018; Nam et al., 2016). Finally, death by suicide is very uncommon in prepubertal children, but many depressed children harbour suicidal thoughts.

Bipolar disorder. Early-onset BD can occur in young adolescents but is rare in children. The unofficial term 'paediatric bipolar disorder' has been used to describe young people with classic episodic and severe mood fluctuation, but confusingly has also been applied to children with persistent and severe hyperactivity, impulsivity, affective dysregulation and explosive temper (Duffy et al., 2020; Vaudreuil et al., 2019). The case for the latter being a variant or subtype of BD is unproven and the reliable diagnosis of bipolar disorder in young children remains questionable (Malhi and Bell, 2020).

Disruptive mood dysregulation disorder (DMDD). A new category Disruptive Mood Dysregulation Disorder (DMDD) was created in DSM-5 to describe children who have persistent irritability. Children with persistent irritability may go onto develop MDD, which is why DMDD was included for classificatory purposes within depressive disorders. Part of the motivation for developing a diagnosis of DMDD was to stem the over-diagnosis of BD in children, and DMDD remains contentious because of its high overlap with Oppositional Defiant Disorder (Mayes et al., 2016) and because of difficulties in accurately applying its criteria in practice (Malhi and Bell, 2019b). As a risk marker for the subsequent onset of MDD, the diagnosis of DMDD is redundant, as its features are already captured by the irritability dimension (as opposed to the vindictive/defiant dimension) of Oppositional Defiant Disorder (Déry et al., 2017). Indeed, the World Health Organization's International Classification of Diseases, 11th Revision (ICD-11) panel of experts

recommend that DMDD symptoms are classified as an ODD specifier rather than a separate diagnosis.

3. Aetiology and pathogenesis of mood disorders

The aetiology and pathogenesis of mood disorders includes a multitude of biopsychosocial factors operating in an interacting and dynamic fashion (see MDcpg²⁰¹⁵, Figure 3). Beyond this general statement about complexity, the specific aetiological cascades ending in diagnosed mood disorders remain elusive. Indeed, disappointing progress towards understanding specific aetiologies of the existing diagnoses – neither neuroscience nor genetics has produced a laboratory test for any mood disorders – is a primary motivation for the sea-change towards dimensional approaches like the ACE model (Insel, 2014; Malhi et al., 2018a).

Four prominent and complementary approaches to mood disorder aetiology are outlined here: the role of stress and coping; genetics and gene-environment interactions; emerging evidence for the role of circadian function; and the importance of cognition in both the aetiology and ongoing functional compromise associated with mood disorders (Figure 13).

3.1. Stress

Research into stress as a risk factor for mood disorders has focused primarily on two classes of psychosocial stressor, distal stress related to childhood adversity and proximal stress of life events in adulthood (see Uher, 2014, for a comprehensive list of environmental risk factors across development).

Childhood maltreatment (trauma/abuse/neglect) is an important environmental factor in the aetiology of mood disorders (Brühl et al., 2019; Buckman et al., 2018). A large cohort study of over 11 million adults in the United Kingdom, for example, found that those who disclosed childhood maltreatment were 2.14 times more likely to have a psychiatric diagnosis – with mood disorders featuring particularly prominently (Chandan et al., 2019). Earlier literature identified an even higher relative risk, with a fourfold increase in risk of depression in women who have survived childhood abuse (Mullen et al., 1996). Girls are 2–3 times more likely to be victims of sexual abuse, the sequelae of which are recognised as a significant driver of the 2 to 1 predominance of depression in females in adolescents and adults (Piccinelli and Wilkinson, 2000).

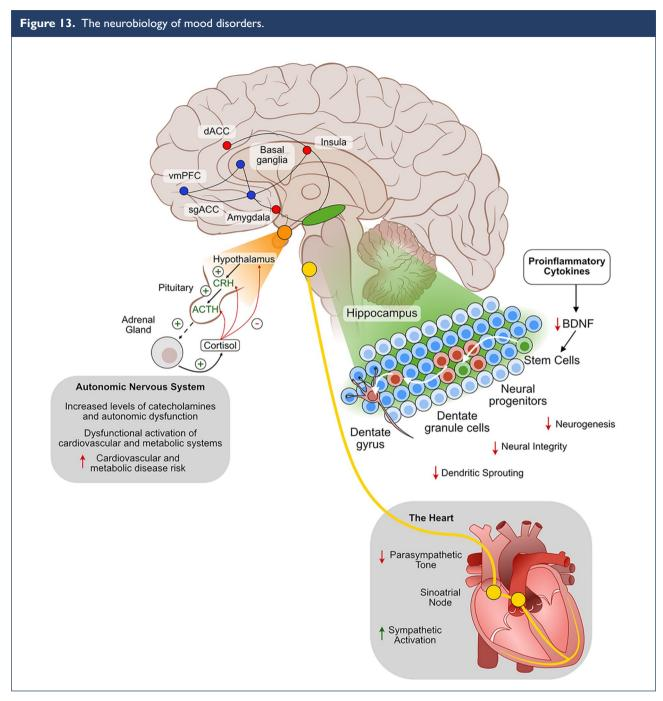
While extant research has shown that early life stressors are particularly influential in lifetime risk for depression, adult stressors also increase risk (Gibb et al., 2003; Harkness et al., 2006). An association between stressors and risk for depression has been demonstrated for both acute (Kendler et al., 1998) and chronic (Hammen et al., 2009) stressors.

Stressful life events include life-threatening or chronic illness, financial difficulties, loss of employment, separation, bereavement and being subjected to violence. Interpersonal trauma appears to be more prognostic of relapse than daily stressors (Beshai et al., 2011). There is some evidence that stressful life events may be more strongly associated with first and second episodes of depression than later ones (Stroud et al., 2008), and a similar pattern of decreasing (though still significant) impact with episodes has been demonstrated in bipolar disorder (Kemner et al., 2015).

The role of stress has been less researched in bipolar disorder than unipolar depression, but similar patterns are emerging. Childhood adversity (including early emotional trauma, parental psychopathology and family conflict) increases risk of developing bipolar spectrum disorders (Palmier-Claus et al., 2016) and is linked to a poorer clinical picture (Farias et al., 2019) and prognosis (Agnew-Blais and Danese, 2016) among people with a bipolar diagnosis. Among people diagnosed with bipolar disorder, recent life stress and other negative events increase depressive relapse risk (Rowland and Marwaha, 2018), while manic relapse may be more strongly linked to goal-attainment events (e.g. getting married, graduating) (Johnson et al., 2017).

There is evidence that physical abuse and sexual maltreatment in childhood predict first onset and recurrent mania (Gilman et al., 2015). Among those with childhood adversity, Gilman et al. found that past-year life events in adulthood (interpersonal instability and financial hardship) contributed additional risk for first onset mania, but only among those with a history of childhood physical abuse or neglect. For those with a childhood history of sexual maltreatment, on the other hand, Gilman et al. (2015) found that the extreme effects of adverse childhood environment on first onset mania obscured any signal of additional stress arising in adulthood.

The impact of stress on multiple bodily systems (with potentially sensitising consequences for future stress) has been well demonstrated. These effects include neurochemical changes implicated in depressive states (Anisman, 2009). Stressors can activate cytokines, stimulate growth factors (e.g. brain-derived neurotrophic factor) and trigger the release of HPA axis-related hormones, which can in turn impact depression (Cassiers et al., 2019). Experiences of chronic and uncontrollable stress (as emphasised in learned helplessness models of depression) exacerbate negative attributional style (Alloy et al., 1984) and trigger a self-reinforcing cascade of neuroendocrine and inflammatory processes that result in further sensitisation to depressive states among susceptible individuals (Cassiers et al., 2019; Richter-Levin and Xu, 2018). Differential methylation in human spermatozoa has been found in victims of childhood maltreatment, providing a possible mechanistic link between such environmental adversity and epigenetic modification of gene expression (Roberts et al., 2018).



This schematic shows some of the key nodes within neural networks thought to underpin emotional mentation. These brain regions and neural networks have individual functions and also serve collective functions and are impacted by their connections with each other and by influences and inputs from other parts of the body. Examples of these include connections with the neuroendocrine axis, in particular, the hypothalamic pituitary adrenal axis (HPA) that subserves responses to stress, and which in addition to being modulated by hormonal processes, is subject to autonomic nervous system control. Changes in the latter, and more specifically cardiac changes related to parasympathetic and sympathetic tone, can also modify inputs to the brain. A key region that is important to emotional processing and subject to many of these inputs, and itself provides outputs to many networks within the brain, is the hippocampus. The schematic shows the emergence of cells that begin as stem cells under the influence of brain-derived neurotrophic factor (BDNF). The generation of new cells and the many steps involved are all subject to influences such as those from proinflammatory cytokines that can diminish neurogenesis, neural integrity and reduce dendritic sprouting, thereby diminishing the functional capacity of the hippocampus. These types of changes within the brain that are driven by stress are thought to underpin the emergence of emotional disorders, such as depression and bipolar disorder. In addition, neural networks involved in emotional regulation and processing of emotion play a significant role, as do intrinsic biological factors that contribute to the development of necessary neural structures. Psychosocial and environmental factors are thus able to impact these complex systems and their sophisticated interactions, and it is disruptions within these that ultimately lead to changes that are reflected as clinical symptomatology of mood disorders.

Animal and clinical studies have linked early childhood trauma to depression via changes in the HPA axis, particularly glucocorticoid receptor hypofunction (Stetler and Miller, 2011), and even more specifically childhood adversity results in DNA methylation of key sites in the glucocorticoid receptor gene reducing its expression (Entringer et al., 2015). Not surprisingly, there is also evidence of effects of early childhood adversity on psychological processes (including dysfunctional cognitive schemas, learned helplessness, etc.), which, analogous to the sensitisation of the HPA axis and DNA methylation, predispose the individual to strong emotional responses and an inability to cope in the face of later stressors (Tafet and Nemeroff, 2015). Therefore, through neurobiological, psychological and behavioural mechanisms, exposure to emotional neglect, or sexual and physical abuse, has a significant and profound effect on the likelihood, severity and chronicity of major depression (Malhi and Mann, 2018). Diathesis-stress models of mood disorder posit that these underlying genetic, neurobiological, or cognitive vulnerabilities interact with environmental stressors to produce symptoms and syndromes (Border et al., 2019; Levinson, 2006; Southwick et al., 2004).

In the context of stress, it is particularly worth noting that prolonged and repeated stressors can impact the biological, psychological and social systems that modulate mood. Prolonged and repeated exposure to natural disasters, such as bushfires, floods and earthquakes can increase mood disorders (Bryant et al., 2017). For example, there is emerging evidence in relation to the COVID-19 pandemic that suggests social isolation, fears of transmission and financial stress arising from economic downturn can lead to increased mood disorders (Li et al., 2020). Clinicians should be sensitive to contextual factors that may affect the mood states of people who ordinarily would not have developed mood disorders.

Thus far, we have presented data on stress as an objective phenomenon, but of course the same life event may have very different meanings and consequences for different people (Luhmann et al., 2012; Park, 2010). Relevant scientific models of this dynamic include Lazarus and Folkman's seminal transactional theory of stress and coping (Lazarus and Folkman, 1984), which emphasises that personal outcomes of stress depend on the attributions (interpretations of the event) and coping behaviours (attempts to deal with stress) that the person brings to the challenge. This critical mediating role of *the person* in determining the consequences of stress has dominated psychological approaches to stress for the past 50 years and still underpins CBT and related psychological treatments of mood disorders.

Coping explains moderate amounts of variance in crosssectional and prospective depression risk, playing multiple roles in developmental cascades towards mood disorder (Zimmer-Gembeck and Skinner, 2016). Successful coping with adversity can also decrease risk for mood disorder and resilience is a protective factor with adaptive components that are developed primarily in the context of adversity (Malhi et al., 2019b). As highlighted in MDcpg²⁰¹⁵, the development of resilience is a key target of all treatments for mood disorders.

Consistent with Lazarus and Folkman's transactional theory of stress, there is evidence for bidirectional relationships between stress and mood problems. Specifically, the psychological sequelae of depression may contribute to the occurrence of future stressful events, which in turn can compound the likelihood of further depression thus creating a vicious cycle (Hammen, 1991). Contributing factors include cognitive attributional style, personality traits (especially trait neuroticism), attachment styles, interpersonal relationships and coping behaviours (Liu and Alloy, 2010) (contemporary research in this domain is often framed in terms of emotion regulation (Aldao et al., 2010). There is some evidence that the hypothesis can be extended to bipolar spectrum disorders (Bender et al., 2010).

Gender differences in the experience of, and response to, stress are one component of the substantial gender differences in prevalence of major depressive disorder. There is robust evidence that biological (e.g. hormonal), social (e.g. exposure to sexual abuse, see above) and psychological factors (e.g. attributional and coping styles) play interacting roles in the much greater risk for females (Hyde et al., 2008). An influential approach (Response Styles Theory; Nolen-Hoeksema et al., 2008) proposes that gender differences in depression are partly attributable to gender differences in coping. Specifically, that rumination can be a coping strategy that is conducive to depression, and females tend to respond to dysphoria with internalised coping (particularly rumination), while males more commonly employ externalised distraction (Leadbeater et al., 1999). Interestingly, early functional brain changes have been found in adolescent girls with emotional symptoms - thought to be the neural antecedents of later mood disorders (Das et al., 2013; Malhi et al., 2019d).

For some patients with mood disorders, there will be a less clear link to past and current stressors. While the concept of endogenous and exogenous depression has faded from prominence, there is still merit in the concept that some mood states are more closely tied to environmental stressors than others (Mendels and Cochrane, 1968). Nonetheless, robust evidence for stress as a ubiquitous (albeit non-specific) risk factor for mood disorders encourages clinicians to ask how life has been treating their patients and (from an appraisal/coping perspective) how their patients have been responding (Nemeroff, 2016; Tunnard et al., 2014).

3.2. Genetics

Family studies and monozygotic twin concordance studies demonstrate an important heritable risk for mood disorders

(particularly bipolar disorders) suggesting that they are to a large degree attributable to genetic factors (McGuffin et al., 2003; Malhi et al., 2000). While this broad conclusion is beyond dispute and is a core plank in the explanation of mood disorders, more recent molecular genetic research has complicated the notion of 'genetic factors' in two major ways.

First, early assumptions that the mechanism of inheritance would involve a small set of genes, linked specifically to binary diagnoses, acting independently of the environment have been shown to be false (Uher and Zwicker, 2017). Genetic mechanisms likely involve many thousands of genetic variants, in reciprocal interaction with each other, environmental exposures and random factors (Craddock and Sklar, 2013; Mullins et al., 2016). The pathways from genes to diagnostic phenotypes are complex and extensive, passing through poorly understood intermediate traits at many biobehavioural levels (see the influential watershed metaphor; Keller and Miller, 2006). Moreover, there is no one-to-one association between any identified genetic characteristics and any recognised mental disorder: some two thirds of genetic associations are shared across schizophrenia and the mood disorders, for example (Cross-Disorder Group of the Psychiatric Genomics Consortium, 2013). To date, no clinically useful links between candidate gene polymorphisms and genome-wide association study genetic loci have been identified (Stahl et al., 2019; Wray et al., 2018).

Second, the heritability estimates derived from twin studies have become contentious. The 'heritability gap' refers to the difference between the large phenotypic variance attributed to genes by twin and family studies (approximately 60% and 45% for bipolar and unipolar disorders, respectively), and the much smaller variance attributable to genes by molecular estimates (approximately 25% and 5%, respectively; Uher and Zwicker, 2017). Explanation for the gap is not settled, but it has thrown the 'equal environments' assumption of twin studies in doubt (Young, 2019) and encouraged rigorous work into gene-environment ($G \times E$) interactions (Uher and Zwicker, 2017).

Early $G \times E$ studies pointed to an association between variants of the serotonin transporter promoter region and risk of depression, contingent on exposure to trauma (Caspi et al., 2003). This finding was of great interest in providing evidence of the theoretically important notion of gene–environment interactions and also encouraging research into epigenetic mechanisms in pathogenesis. However, findings for specific gene interactions with environmental stress (including Caspi et al., 2003) have proven difficult to replicate (Border et al., 2019).

Polygenic risk scores (PRS) have greater promise as the genetic variable in putative $G \times E$ interactions. Effect sizes remain small for the PRS main effect (e.g. <2% of variance in diagnostic outcomes in a recent meta-analysis; Mistry et al., 2018). Explanatory power is smaller again for hypothesised multiplicative interactions between PRS and adverse life events (e.g. 0.12%; Arnau-Soler et al., 2019;

Colodro-Conde et al., 2018). There is no evidence that any extant $G \times E$ score is clinically useful as a risk tool: early studies are showing some promise with the polygenetic risk approach (Fang et al., 2020), but effect sizes lack clinical utility. Future risk scores will combine multiple risk gene loci (polygenetic risk) with environmental risks factors (stress, trauma, microbiome) in order to help stratify vulnerability at a population level and target preventative resources to those most at risk of developing mood disorders (Malhi, 2020). The extent to which human volition (e.g. coping and attribution, see above) sets a ceiling on such predictive models is unknown.

Current trends in G × E research include a pivot from the genetics of vulnerability towards the genetics of plasticity (sensitivity to both positive and negative features of the environment, for example, Belsky and Pluess, 2009); and attention to the challenge of heterotypic continuity (the presence of disorder tends to be stable across development, while its manifestations vary; Uher and Zwicker, 2017). Mechanisms under investigation include epigenesis (stressors altering gene expression; McEwen, 2020) and changes to the microbiome (Marin et al., 2017; Painold et al., 2019). There is currently little evidence that therapeutic approaches can modify pathogenic epigenetic effects, and further research is needed before clinical applications can be considered (Cai et al., 2015; Smith et al., 2016).

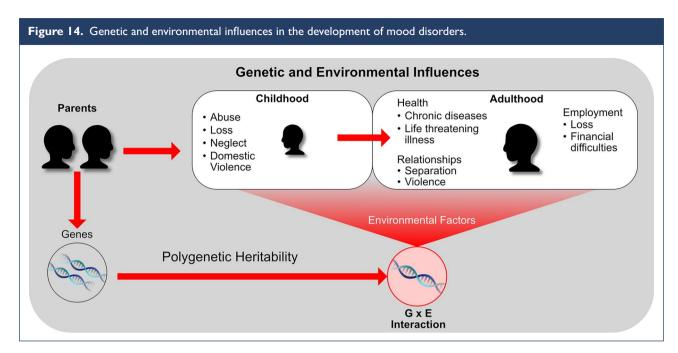
In sum, we strongly encourage mood disorder case formulations to include genetic (through the proxy of family history) (Mistry et al., 2018), environmental (especially childhood trauma, but also adult stressors) and psychological risk/resilience factors (including attributional style and coping habits; Figure 14).

3.3. Circadian function

Motivated by the lack of recent breakthroughs in pharmacotherapy or psychotherapy for mood disorders, increasing research attention has been directed to circadian function as a risk factor and a potential intervention target.

The circadian system is adapted to optimise coordination of internal biological, neurocognitive and psychological processes, and synchronisation of these with the planet's 24-hour light/dark cycle (see Figure 15). In humans, the circadian system is best understood as an open, multi-level motivational system that provides the temporal framework and impetus to support more complex engagements with the environment (Murray, 2019a). Not surprisingly, then, disorders of activity, cognition and emotion are associated with circadian abnormalities.

This is perhaps most evident in BD, where marked disturbances of circadian *rhythms* (measurable physiological, cognitive or behavioural processes exhibiting the approximately 24-hour imprint of the circadian *system*) are evident during episodes of illness. However, abnormalities persist during periods of remission and manifest as disturbances of



The aetiology and pathogenesis of mood disorders is complex. The illnesses come to the fore during development and manifest as individuals mature. However, the origins clearly extend back to early life and vulnerabilities are likely encoded genetically. Parents pass on their genes and also provide the early environment that contributes to the development of mood disorders (even in their absence, for example, via neglect). However, these vulnerabilities, in and of themselves, are not always sufficient and environmental factors play a significant role both initiating and precipitating pathogenesis. Hence, this schematic summarises the many genetic and environmental influences that putatively impact an individual who develops a mood disorder during their childhood and adulthood through complex interactions between genes and the environment. Clinically, the figure underscores the importance of understanding an individual's family history, early childhood and developmental history and the many stressors and life events that can act as precipitants, triggers and maintaining factors for mood disorders. All behavioural and psychological models of treatment are premised on a model of aetiology that recognises not just genetic and environmental influences in the development of vulnerability, but also the role of the individual in managing stress (see section 3.1 'Stress'). Once we consider the person an agent (rather than an outcome of a complex interaction of internal and external causes), psychological interventions make sense, and we notice that attributions and coping skills also influence onset and prognosis of mood disorders.

sleep (Harvey, 2008), social (Jones et al., 2005) and physiological rhythms (Boland et al., 2012). Abnormalities have been reliably demonstrated in daily rhythms of body temperature, melatonin secretion, activity and sleep timing, and sleep/wake cycles (Soreca, 2014). Such abnormalities

could simply be epiphenomena or consequences of the disorder, but a wide range of evidence suggests that circadian abnormalities may be causal in BD and as such are of interest as a potential treatment target (Logan and McClung, 2019; Murray and Harvey, 2010).

The open nature of the circadian system (adapted to ensure daily synchronisation with seasonally-varying daylength via light information and other zeitgebers ['time-givers']) is important to the *social zeitgeber theory* of mood disorders, which proposes that weakened zeitgeber scaffolding due to stressful life events perturbs circadian function (Grandin et al., 2006).

It is useful to briefly explicate the relationship between circadian function and sleep. The circadian system is phylogenetically older and more pervasive than sleep and provides an oscillatory foundation upon which the sleep system functions. From a circadian viewpoint, then, the sleepwake cycle can be considered the most apparent circadian rhythm in humans: sleep and wake are simply different phases of a 24-hour rhythm in behavioural engagement (Murray, 2019a). From the viewpoint of sleep per se, the circadian system is one of two primary drivers of sleep propensity. Borbély's influential two-process model of sleep regulation (Borbély, 1982) proposes that the circadian system regulates sleep timing and architecture in a bidirectional interaction with sleep homeostasis (the build-up of sleep pressure during the day, and its dissipation at night during sleep).

Circadian and sleep disturbances may also be important in the pathophysiology of depressive episodes of MDD (Hühne et al., 2018). The core symptoms of depression imply circadian disruption such as: changes in the sleep/wake cycle; diurnal variation in the severity of mood symptoms; and variations in the daily cyclic levels of hormones and neurotransmitters (Edgar and McClung, 2013). There is also evidence that the disruption of circadian rhythms is a potential trigger for depressive episodes in vulnerable individuals (Ehlers et al., 1988).

The circadian level of explanation encapsulates many of the themes raised above in the broad overview of aetiology and pathogenesis. The involvement of genes is suggested by animal research using knock-out models; the pathways from molecular genetic clockwork to functional phenotypes are complex and varied; circadian processes are not pathologies per se but are involved in phenotypes that may underpin mood and other diagnostic syndromes (eveningness, decreased 24-hour amplitude of activity, poor sleep, etc.); a diathesis in circadian function may predispose to disorder or relapse; this vulnerability can be activated by stressors, but also moderated by coping behaviours as taught in behavioural therapies.

3.4. Cognition

Many patients with mood disorders have significant cognitive impairment upon objective assessment (Douglas et al., 2018; Miskowiak et al., 2019) that is closely linked to general functioning (Baune and Malhi, 2015; McIntyre et al., 2013) and perhaps also to the risk of relapse (Schmid and Hammar, 2013). In addition, some patients perceive that they have significant cognitive impairment. This group do

not necessarily overlap with those who have objective impairment, and in practice there is often little correlation between objective and subjective impairment of cognition (Miskowiak et al., 2016; Petersen et al., 2019).

Cognitive impairment occurs during episodes of both mania and depression, but may also be present between episodes of illness in patients with recurrent mood disorders (Porter et al., 2015). The long-term impact of this impairment is not clear given the difficulty of longitudinal studies.

Given the effect on functioning and relapse, it is likely that cognitive impairment significantly worsens the course of the illness; but data is lacking. There is some evidence of progression of cognitive impairment in unipolar patients which may be related to the number of episodes individuals experience (Gorwood et al., 2008; Semkovska et al., 2019). However, it may be that episodes and cognitive impairment are markers of a more functionally debilitating illness (Porter and Douglas, 2019). Longer follow-up studies of bipolar disorder are few and the long-term outcome of cognitive impairment in bipolar disorders not well established but the current data does not suggest inexorable progression (Bora and Ozerdem, 2017). Once again, the issue of whether episodes of illness progressively worsen cognitive impairment is not yet clear.

Interestingly, not all patients are impaired and there is the suggestion that patients with both unipolar and bipolar mood disorders cluster into three groups – those with global impairment, specific impairment or not impaired in comparison with healthy subjects (Burdick et al., 2014). There are unlikely to be clear boundaries between these groups and a spectrum of impairment seems more likely. While cognitive impairment is of critical importance to patients and likely holds significant clues as to the pathophysiology of mood disorders, as yet surprisingly little is known about its determinants.

The role of cognition in mood disorders is even more complicated in the elderly, where vascular changes and Alzheimer's disease are more common than in the general population. The onset of these diseases will compromise their cognitive functioning compounding their pre-existing dysfunction.

Some cognitive compromise arises as a consequence of treatment, although it is not clear which particular treatments increase the risk of cognitive impairment in mood disorders (Bourne et al., 2013). However, there are commonly used treatments that have the potential to cause cognitive impairment. These include, for example, tricyclic antidepressants (particularly in the elderly) and lithium (Malhi et al., 2016c). The effects of ECT on cognition are complicated and are discussed in detail below (see section 'ECT').

Assessment of cognition

Instruments and tools. Clinicians need to be mindful of possible cognitive impairment and should routinely enquire

about this with their patients. Standardised instruments are of benefit to quantify, and monitor, the degree of impairment and can aid clinicians understanding their patients' perception of cognitive impairment. One useful instrument, specifically designed for use in patients with bipolar disorder that can also be used in major depressive disorder, is the COBRA⁴ (Ott et al., 2016; Rosa et al., 2013). When possible, patients should have brief cognitive testing. Various short and easily administered tools are available including the THINC-it computerised battery (McIntyre et al., 2017) and the screen for cognitive impairment in psychiatry (SCIP), a brief pen and paper tool which can be administered at the bedside (Ott et al., 2016).

Timing. In general, it is best to assess cognitive function when patients are euthymic. In practice, this may be difficult to achieve, in which case a pragmatic approach can be taken especially given a relative lack of evidence of correlation between severity of depression and severity of cognitive difficulties. Suggested questions to use clinically to screen for cognitive difficulties are given in Box 1.

Box 1. Suggested questions for clinicians to screen for cognitive impairment in mood disorders.

- I. Do you find that you are slower in your thinking than you used to be?
- Do you find that you are more distractible than you used to be?
- 3. Do you find that you cannot hold things in your mind, such as shopping lists and telephone numbers?
- 4. Do you find that it is more difficult to learn new things?
- 5. Do you find that you forget people's names or other things that you used to remember?
- 6. Do you find that it is difficult to plan and carry out activities that have a number of steps?
- 7. Do you find that you are able to concentrate when reading a book or newspaper, but have to keep rereading a paragraph?

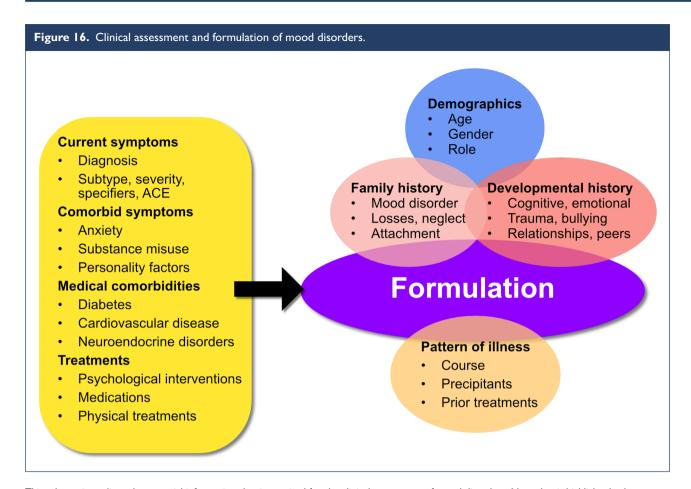
4. The formulation of mood disorders

The assessment and formulation of a mood disorder is arguably the most important aspect of clinical management as this determines all future steps. Adherence to the biopsychosocial and lifestyle model, entailing both cross-sectional and longitudinal appraisal of the clinical picture, remains the cornerstone of diagnosis and treatment. Therefore, much of the advice in the MDcpg²⁰¹⁵ remains relevant. However, in some areas where there has been considerable development, for example, because of technological advances, more detailed monitoring of physiological and behavioural aspects of mood disorders is now possible.

To address the need for a more sophisticated approach to the assessment and formulation of a mood disorder diagnosis, the MDcpg²⁰²⁰ provides a multifaceted approach for the diagnosis of mood disorders.

4.1. Formulation

The formulation of a mood disorder is the end result of a process that comprises a number of components. From the clinician's perspective, the first of these is the detection and diagnosis of an illness. This component can take place in a variety of settings (see section 4.2. 'Setting of care') and initially requires the individual (or those around them) to recognise that there is a problem and for them to seek help. This is usually driven by the patient experiencing distress. Therefore, at the outset of an assessment it is important to acknowledge the patient's feelings and demonstrate that the troubling symptoms they are experiencing are recognised and that their concern is appropriate. Eliciting the symptoms of depression is relatively straightforward using openended questions, active listening and focused questions to ensure all mood symptoms are assessed. This can be aided by the use of questionnaires which can be self-report or clinician-administered. However, in order to arrive at a diagnosis, a threshold needs to be determined. Focusing on symptoms alone, a diagnosis can be made based on the specifications set out in classificatory systems such as DSM-5 and ICD (see section 2, 'Classification'). However, these are summated rather crudely, and the diagnosis does not convey sufficient meaningful information regarding the clinical profile of the individual. To enhance the diagnostic usefulness of the clinical symptoms, they may be grouped according to the ACE model (see 'Ace model' in section 2), which provides an indication of which domains are most affected. This model also ensures a broader perspective is maintained and allows for the possibility that the main problem areas concern activity and/or cognition and not just emotion. Adding a further layer of sophistication, symptoms can be rated in terms of severity and the extent to which they impact functioning, that is, the degree to which they impair activities the individual would normally be engaged in. Severity can be rated and communicated broadly as mild, moderate or severe, indicating to some degree the acuity of the illness and the urgency with which treatment is needed. The diagnosis can be further nuanced by considering whether the symptoms at the level of syndromes form specific subtypes such as anxious distress or melancholia. These are potentially indicative of the 'kinds' of treatments that are likely to be of benefit. This multilevel approach to diagnosis provides considerable depth and allows for a three-dimensional perspective on any particular syndrome (see Figures 9-12). This provides the basis for planning more sophisticated treatment which allows targeting of specific domains, as well as levels of severity and subtypes of depression. This granular approach to phenomenology can be enriched further by adding a longitudinal perspective, as discussed in greater detail in the



This schematic outlines the essential information that is required for the clinical assessment of mood disorders. Note that it highlights both current considerations and those from the past.

After determining the individual's demographic information – their age gender and current role, it is important to gather a clear history of the current symptoms, so has to be able to arrive at a mood disorder diagnosis and specify its nature in terms of severity and subtype. This is also the time to inquire about concurrent psychological symptoms such as anxiety and any pertinent medical comorbidities for instance cardiovascular disease. It is also essential to review the current treatments the person is receiving – making sure to note whether these are effective. This part of the history should provide a clear picture of the *presenting complaint* and if a mood disorder seems likely then the evolution all the various symptoms needs to be explored.

Specifically, it is important to map the course of the syndrome and to identify key precipitants and again detail the treatments received and their effects. The pattern of the illness is valuable knowledge, and so again, it is important to capture this carefully and in as much detail as possible. This information can then be set against the person's family history and in particular knowledge of whether other family members have similar symptoms. If so, then it is essential to document their diagnoses and treatments in full. It is also important when gathering the family history to gauge matters such as attachment, bonding and the care the person received as a child. The developmental history of the person should also be charted, ideally chronologically through all levels of schooling, noting cognitive and emotional growth through to the present time, including work if applicable. In this context it is useful to note instances of trauma such as emotional abuse, bullying and how this may have impacted peer, family and partner relationships.

Together this information should provide a clear understanding of the context within which the mood disorder symptoms have emerged and what aspects of the person's life may have contributed. By gaining a deep understanding of the individual's upbringing, their sense of self and their formative relationships, insights can be gained as to what has occurred, how it has impacted the individual, and how this has manifested clinically. Synthesised appropriately this information should allow meaningful *formulation* of the person's mood disorder and provide a clear framework for management.

MDcpg²⁰¹⁵, in which each episode is characterised in terms of its course, context and pattern over time. Still further texture can be added by considering the broader psychosocial factors associated with the current mood episode.

The MDcpg²⁰¹⁵ considers in detail some important aspects of clinical assessment, such as setting the stage for management. Assessment makes use of the 5P+ model and is set against the Biopsychosocial lifestyle model (see Figure 3, MDcpg²⁰¹⁵). Mood disorders can be further characterised with respect to the illness history and comorbidities, both

past and present, and these are summarised in Figure 16. Key among these, and worthy of particular consideration, are the comorbidities of anxiety and substance misuse, concurrent medical illnesses such as heart disease, diabetes and inflammatory disorders.

4.2 Setting of care

Adults. Adult mental health services assisting Australians and New Zealanders with mood disorders are diverse and

include services within private, public, primary and tertiary sectors. This diversity can result in what may seem a complex system to navigate, a point noted in many recent reviews of mental health care in both countries (NMHC, 2014). For the individual with a mood disorder this can result in inconsistent access to care and inefficient targeting of resources. The specific risk mostly relates to adequate capacity for escalation across levels of care when required. A systematic approach to mapping population need can then be utilised to enable sufficient resourcing.

In defining the desirable characteristics of a service system response to mood disorders, it is valuable to refer to the seminal work from the United Kingdom, by Goldberg and Huxley (1980), who described a tiered approach to mental health care. Specifically, they identified differing levels (and prevalence) of morbidity and levels of care. At the base is morbidity in the community, where public health measures, such as improving health literacy and self-help, are paramount. The resources available at this level of care have expanded considerably in the last decade (see www.headtohealth.gov.au/) but questions remain about appropriateness of targeting and linkage to traditional clinical services.

At the next level is morbidity in primary care, where identification of mood disorders is essential and is a filter to receiving treatment. The filter to either public or private secondary care is based to a large degree on access (geographical and economic) and on the severity and complexity of the disorder. In an Australian and New Zealand context, it is important to acknowledge the need for services that are culturally appropriate for Aboriginal and Torres Strait Islander and Māori people. Further complicating access is divergence in resource allocation between private and public psychiatry, between urban and rural or remote regions and across primary and secondary care. For example, general practitioners in isolated areas are often forced to assume responsibility for higher levels of morbidity than their metropolitan counterparts and yet have fewer specialist services. The impact of the COVID-19 pandemic is forcing mental health professionals to utilise technology for clinical activity on a larger scale than ever before, which may ultimately assist with this issue by leading to enduring practice change.

The final level of care is that provided by inpatient care (public or private) for those with the most severe disorders. Goldberg and Huxley noted the frequent failure to recognise other levels of care by practitioners, in particular that specialist services often fail to recognise the role of primary level care. This is important because the role of primary care is critical in meeting the challenges of common mental health disorders such as depression.

An additional issue is the question of access to novel treatments through research, particularly for those patients with treatment-resistant disorders. Clinical trials relevant to patients with mood disorders are almost exclusively available in a small number of tertiary clinical or academic centres. Access is thus limited and selection criteria for trials often exclude the kind of complex comorbid pathology that is the clinical norm in specialist care. This is in contrast to other areas of medicine such as oncology where clinical trials and other research exist in a clearer continuum with clinical care.

This simple tiering of services helps direct both planning of resources and guiding individuals to the appropriate level of care. In recognition of changing treatment resources, we have suggested an additional, more formalised layer for interventions at the community level that includes the use of online education and therapy. These may occur prior to any face-to-face consultation (see Table 2).

It is appropriate to consider current symptom level and issues of risk in making clinical decisions about level of care. For example, an individual may need to access the service system directly at level 5 if they have imminent risk of suicidal behaviour. Table 2 shows the five levels of care in which, depending on context and diagnosis, different levels of care are provided for the management of mood disorders.

This tiered model may also be helpful for service system development. It is vital that all patients with mood disorders have adequate access to the required resources independent of their financial situation. Currently one of the challenging access points is the transition from level 2 to 3 with either a lack of publicly accessible specialist outpatient services and/or private specialist services. This requires addressing as a public health priority.

It is important to consider the needs of Indigenous people in Mental Health Services. Various data currently suggest inequitable access. For example in New Zealand, Māori experience barriers to accessing primary health care (Ministry of Health, 2014), are less likely to be admitted to hospital for depression (Baxter, 2008) and may experience discrimination within mental health services (Johnstone and Read, 2000). Detailed discussion on alternative 'service delivery models' for Indigenous people was presented in the MDcpg²⁰¹⁵, and further detailed discussion is presented in Te Rau Matatini (2015).

Children and adolescents. Child and adolescent mental health services in Australia and New Zealand are typically organised around the tier system developed for the National Health Service (NHS) in the United Kingdom. This allows some flexibility, with each level of severity bridging two tiers, and as severity of depression increases, management moves to successively higher tiers and more specified services. The system is under review, but presently is configured as follows (see Table 3 and Figure 17).

5. A framework for treatment: actions, choices, alternatives

A key translational challenge for any clinical practice guideline is to encourage fidelity to best practice in the general

Table 2. Levels of care for mood disorders.

Level	Context	Diagnosis	Treatment
I	Self-care: general population - e.g. self-diagnosis via online questionnaire	Depressive symptoms and non-specific distress	Self-help approaches, internet or digital interventions
2	Outpatient care: GP, community services	Mild-moderate depression	Stepped care approach
3	Specialist service diagnosis	Bipolar disorder Severe major depression with: • Marked impairment • Psychosis • Melancholia • Treatment resistance	Later options in stepped care approach
4	Inpatient care: voluntary admission	Admission to hospital indicated • Severe depression with suicidal intent or • Agitated melancholia or • Psychotic depression or • Treatment-refractory depression or • Mania	Higher-level observation Complex pharmacotherapy ECT
5	Inpatient care: involuntary admission	As for level 4, patient at risk and not competent to make decisions (e.g. severe mania, catatonia)	As for level 4

ECT: electroconvulsive therapy.

Table 3. Tier system for setting of care for children and adolescents.

Tier I	General advice and treatment for less severe problems by non-mental health specialists working in general services, such as GPs, school nurses, social workers and voluntary agencies.	
Tier 2	Usually CAMHS specialists working in community and primary care, such as mental health workers and counsellors working in clinics, schools and youth services.	
Tier 3	Usually a multi-disciplinary team or service working in a community mental health clinic providing a specialised service for more severe disorders, with team members including psychiatrists, social workers, board certified behaviour analysts, clinical psychologists, psychotherapists and other therapists.	
Tier 4	Highly specialist services for children and young people with serious problems, such as day units, specialised outpatient teams and in-patient units.	

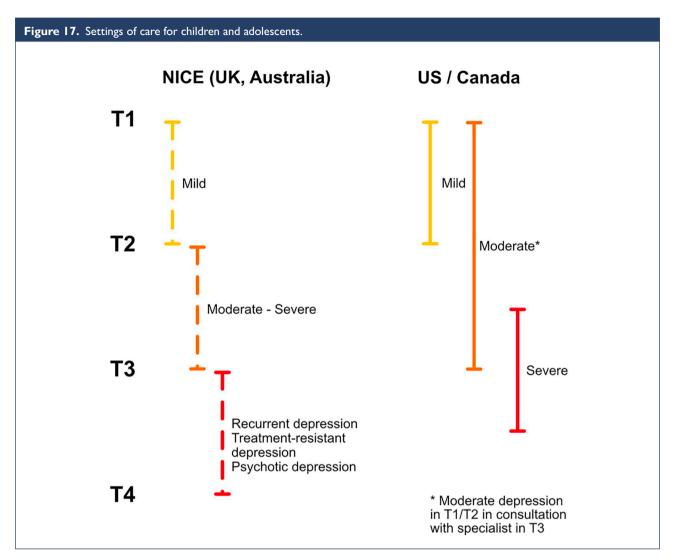
Source: Department for Children Schools and Families (2010). CAMHS: child and adolescent mental health services.

case while supporting clinicians' expert flexibility in working with their particular patients. MDcpg²⁰²⁰ addresses this challenge by presenting recommendations in a hierarchy from most to least prescriptive: the guideline is organised around treatments that are essential in all cases (*Actions*), treatments that are available if these actions aren't sufficient (*Choices*) and remaining treatments that may be considered (*Alternatives*). As shown in Figure 18, this approach also acts as a treatment framework to assist clinicians organise their decisions around treatments. It offers clinicians and patients alike clarity regarding treatment decisions and can be applied to determining broad options such as whether to prescribe medication, or consider physical treatments, or specific

treatment decisions such as stopping or starting treatment, increasing dosage or the selection of a specific medication or intervention.

5.1. Aims of treatment

Starting with the World Health Organization's holistic definition of health as not merely the absence of disease, the importance of flourishing as a focus of mental health efforts is seen in the recovery-oriented practice prescribed by national mental health policies (e.g. Commonwealth of Australia, 2013; Paterson et al., 2018; UK Department of Health, 2011; US Department of Health and Human Services,



The NICE Guideline for Bipolar Disorder recommends if bipolar disorder is suspected in children or young people aged under 14 years, they are referred to Tier 3 or 4 services. Older youth may be referred to services which have expertise in the assessment and management of bipolar disorder (National Institute for Health and Care Excellence (NICE), 2019a). The updated NICE Guideline for depression in children and adolescents (Depression in children and adolescents: identification and management NG134, June 2019, www.nice.org.uk/guidance/ng134/chapter/Recommendations#stepped-care) recommends that mild depression, including dysthymia, is managed in Tier 1 or 2 services. Moderate to severe depression is managed in Tier 2 or 3 services, regardless of treatment modality. Depression unresponsive to treatment, recurrent depression and psychotic depression is managed in Tier 3 or 4 services. Guidelines directed to paediatricians in the United States and Canada (Cheung et al., 2018) similarly recommend that mild depression may be managed in the equivalent of Tier 1 or 2 services. Moderate depression may be managed by Tier 1 or 2 services in consultation with Tier 3 services. Severe depression should be managed by Tier 3 services.

2003), the elevation of quality of life (Morton et al., 2017) and the personal growth targets of positive psychology (Celano et al., 2020). The MDcpg²⁰¹⁵ recommended that the aims of mood disorder treatment should go beyond symptom relief to include resilience and improved well-being, and this position continues in the MDcpg²⁰²⁰.

Consistent with these more holistic views of mental health, resilience refers to the ability to adapt to, and recover from, stress; not simply the absence of vulnerability (Malhi et al., 2019b). There is evidence that resilience plays a mitigating role across all stages in the management of mood disorders (see MDcpg²⁰¹⁵, and consideration of coping responses above). Personal recovery (as

contrasted with symptomatic or functional recovery) refers to the process of adaptation to serious mental illness and encourages clinicians to have a more active engagement with patients. Quality of life is a patient-valued treatment outcome which can provide a constructive compass for collaborative treatment planning (Murray et al., 2017). The consequent emphasis on empowerment and hope is particularly important in the management of mood disorders, which typically require a chronic illness self-management framework (Yatham et al., 2018).

These humanistic approaches are sometimes caricatured as overlooking the real disruptions and risks of psychopathology. In contrast, MDcpg²⁰²⁰ proposes that the clinician's

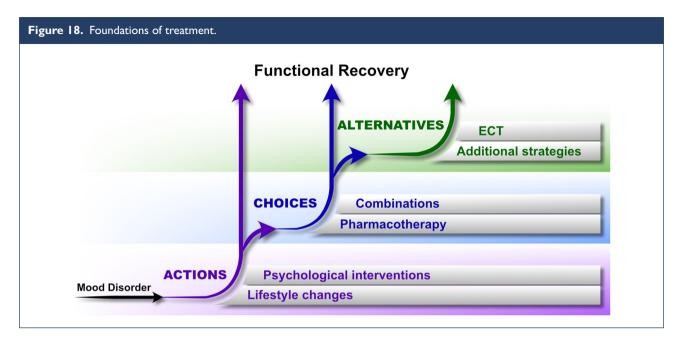


Figure 18 demonstrates the biopsychosocial and lifestyle elements of the MDcpg²⁰²⁰ treatment framework, applicable to all phases of all mood disorders. Three additional features are noteworthy. First, the framework shows that lifestyle changes and psychological interventions are foundational in the treatment of mood disorders. These are both recommended *Actions* – essentially non-negotiable and to be discussed with all patients. Lifestyle changes include smoking cessation, limiting alcohol and substance misuse, instituting exercise, sleep hygiene and a healthy diet. An evidence-informed innovation in MDcpg²⁰²⁰ is the prioritisation of psychological intervention as a foundational action in the treatment of all mood disorders: all patients should be offered structured psychological treatment. Second, clinician *Choices* are then layered on top of this base. *Choices* begin with straightforward pharmacotherapy, traditionally the focus of mood disorder management, but seen here as resting on the foundation of lifestyle changes and psychological intervention. Treatment may then need to progress to permutations (combinations and augmentation strategies), and possibly further to *Alternatives*, including physical treatments such as ECT. Finally, the schematic shows how functional recovery can be achieved at many steps along this process, with 'earlier' functional recovery precluding the need for more invasive intervention.

task is to pay proper attention across the spectrum of treatment aims (see Figure 19). The different types of treatment targets will be weighted differently for different patients at different times, but the full suite of aims should always be held in mind. As considered below, for example, the maintenance phase in mood disorder management provides a window of opportunity for clinicians and patients to shift focus from managing acute symptoms to building resilience and clarifying positive, personally meaningful goals for treatment.

5.2. Social context of clinical practice

The assessment and management of mood disorders occurs in a social context that influences access to, and cost of, care. It is our position that all individuals with mood disorders should have equitable access to affordable, evidence-based high-quality mental health care. As highlighted in recent government-supported reviews (Productivity Commission, 2019), this ideal is often not met, with lower socioeconomic status and rurality associated with more limited treatment options. Multiple reports have acknowledged that access is not equitable for Aboriginal and Torres Strait Islander or Māori peoples, highlighting that this is an area that clearly still requires resolution. While digital platforms are starting to impact these inequities (see section 6.1

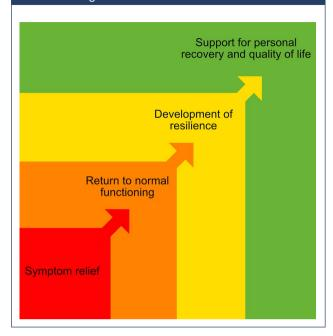
'Digital therapies'), it is incumbent upon each practitioner to maintain a sophisticated awareness of the local clinical services and social supports (e.g. financial, disability, housing, employment and educational).

Access may also vary in relation to specific treatment options. For example, there are significant variations in the availability of antidepressant medications and evidence-based psychotherapy between Australia and New Zealand and indeed other countries in our region. It is again incumbent on practitioners to have up-to-date expertise on rules and regulations in their jurisdiction, including specific indications/reimbursements in the treatment of mood disorders. We believe that it is also incumbent on organisations and individuals to advocate for full access to medications and high-quality evidence-based psychological treatments. The emphasis on digital delivery of psychological treatments in MDcpg²⁰²⁰ (below) is driven in part by the importance of the issue of equity of access.

6. Treatments

To do justice to the expansive literature and significant clinical challenges associated with treating mood disorders, the MDcpg²⁰²⁰ organises recommendations about treatment in two distinct ways. First, the existing kinds of evidence-based treatment are briefly reviewed, including discussion of their effectiveness and some recommendations for

Figure 19. The spectrum of treatment targets in mood disorder management.



The initial focus of management is typically symptom relief, but a key downstream measure of clinical outcome is return to normal functioning. In the context of chronic and relapsing mood disorders, an episode of care is also an opportunity to develop the patient's resilience against future illness. The development of resilience (which typically occurs in the maintenance phase) focuses on instituting new strategies, embedding new resources and addressing vulnerabilities (see MDcpg²⁰¹⁵). A final treatment target is personal recovery where attention is drawn to the person and their adaptation to mental illness. One strategy in the recovery process is exploration of the person's quality of life across a range of domains (some illness-specific, some more general), with the aim of living well despite illness (Morton et al., 2017).

administration. For easy reference, some of these topics are presented in boxes. Section 6 adopts the *Actions, Choices, Alternatives* framework, beginning with those interventions

that form the foundation of treatment (*Actions*, according to our management framework): establishment of a therapeutic relationship and an outcome monitoring regime (see Box 2 and Box 3), lifestyle interventions (exercise, diet, sleep hygiene; see Boxes 4 - 6), psychoeducation, social support and finally, provision of evidence-based psychological interventions (see Boxes 9 - 12). Section 6 also introduces newer therapies such as digital therapies and chronobiological treatments and briefly reviews the different classes of pharmacotherapy (antidepressants, mood-stabilising agents and second-generation antipsychotics) before concluding with a detailed discussion of stimulation therapies.

Second, we approach treatment decisions from the starting point of particular mood disorder syndromes and presentations (Sections 7 through 11). These sections build on the information presented in Section 6 by considering particular clinical challenges as treatments are delivered, paying attention to issues around sequencing and combining treatments.

6.1. Actions

Lifestyles. While the acute episodes of illness in mood disorders are important, it has become evident of late that most prophylaxis occurs when patients are relatively well. For the majority of patients, this is also the period (between episodes) in which they spend most of their lives and so it is vital that the appropriate strategies are implemented that aid psychological treatments and pharmacotherapy. These are grouped as lifestyle interventions and include both the institution of positive changes such as exercise and diet, and addressing negative habits such as smoking and substance misuse (see Boxes 7 and 8).

Nutrition and diet. The benefits of dietary modifications in the treatment of depressive disorders have been the subject of intense research and the evidence supporting the 'Mediterranean diet' characterised by high vegetable, fruit, fish and grain components, with low animal fat components,

Box 2. Therapeutic relationship.

The therapeutic relationship is a purposeful, goal-focused interpersonal relationship seeking to advance the best interests and outcomes of the client. Numerous models exist, but the therapeutic relationship is commonly associated with concepts of therapeutic friendliness (warmth and openness), respect, commitment, affirmation, recognition, responsiveness, positive regard, empathy, trust, hopefulness, receptivity, honesty and reflexivity.

Tips and resources

- It is useful to think about the many ways that a therapeutic interaction differs from a social interaction, including: confidentiality, non-judgemental stance, one-way focus of attention and care, presence of a shared problem and goal, professional's contained emotions and limited disclosure, delivered in a care setting.
- The requisite professional skills for maintaining a therapeutic relationship include self-awareness, self-knowledge, empathy, and awareness of boundaries and limits of the professional role.
- In the context of psychological therapy specifically, the 'therapeutic relationship' is considered a sine qua non of positive outcomes. The 'common factors' position in psychological research argues that features of the therapeutic relationship (particularly facets of the therapeutic alliance) are not just necessary but also sufficient for positive outcomes.
- For more information on maintaining effective therapeutic relationships, see I, below.

Websites

 $I.\ https://albertahealthservices.ca/assets/info/pf/pe/if-pf-pe-patient-family-centred-care-resource-kit.pdf.$

Box 3. Strategies for implementing assessments.

Many models of assessment are recognised in mental health, and we assume readers are fluent in at least one. Throughout these guidelines, for example, reference is made to assessment from a biopsychosocial and lifestyle perspective, individualised case formulation, diagnostic and dimensional approaches, acuity and the consideration of risk. However, as risk requires tailored assessment, depending on context, it is not considered here as part of the assessment of mood disorders*.

Here, we highlight one distinction that is relevant to implementing assessments with mood disorder patients, namely, the distinction between three contrasting aims of assessment – diagnosis, case formulation and monitoring.

Tips and resources

- Strategies to aid diagnostic assessment
 - A challenge for the clinician is to balance the need for structured information collection with the need for patients to share their experience in their own language.
 - A useful strategy is to conduct a funnel interview, starting with the patient's story, then signpost, for example, 'Thank
 you. I think I have a good starting idea of what's going on for you. Is it OK if I ask some more specific questions?'
 - Structured diagnostic information and quantitative syndrome severity information may be collected by self-report
 questionnaires completed and scored prior to interview.
- Considerations for individualised case formulation
 - Develop a characterisation of the presenting problem in the context of the person's strengths, vulnerabilities and treatment goals.
 - The assessment template should include fields for the broader biopsychosocial and lifestyle context (e.g. genogram, current living situation).
 - The patient should be explicitly asked for their goals for treatment (preferably framed in positive terms), and these
 should be among the agreed treatment goals (the clinician may have additional goals, such as reacting promptly to newly
 emerging symptoms).
- Strategies to support treatment outcome monitoring
 - Given the challenge of extrapolating from clinical trial data to individual patients, clinicians must collect data about the impact of treatment (practice-based evidence).
 - This data will be first collected at baseline as a measure of severity, and then throughout treatment.
 - · Self-monitoring can be tedious, and potentially demoralising
 - Reinforce monitoring by ensuring that any data provided by the patient is discussed.
 - o Address barriers to monitoring, by minimising the number of items, and providing digital data collection.
 - Direct patients to webpages comparing mood monitoring apps for their consideration and trial (see I, below).
 - Choose items that validly capture treatment goals. In some cases, this will be a single bespoke item (e.g. Get through the week without becoming distressed at work), in others we may want to monitor for emergent psychiatric symptoms (e.g. using the Internal State Scale) (Bauer et al., 1991).
- To support the patient's understanding of the assessment process, see 2 below.
- * For detailed discussion of risk assessment, see the RANZCP Clinical Practice Guideline for the management of deliberate self-harm see 3, below.

Websites

- I. www.healthline.com/health/bipolar-disorder/top-iphone-and roid-apps #e-moods.
- 2. www. better health. vic. gov. au/health/Services And Support/assessments- and-evaluations-for-mental-illness-treatment.
- $3. www.ranzcp.org/files/resources/college_statements/clinician/cpg/deliberate-self-harm-cpg.aspx.$

has increased (see Box 5 and Table 4). However, to warrant definitive recommendation, this dietary profile still requires further confirmation in well-designed clinical trials in clinical populations (Firth et al., 2019a; Li et al., 2017; Marx et al., 2017; Molendijk et al., 2018).

Exercise. Regular exercise is associated with improved quality of life, and antidepressant effects in depressive and bipolar disorders (Carter et al., 2019; Melo et al., 2016; Sarris et al., 2020). Exercise – particularly aerobic exercise – should be encouraged in all patients, not least because of its general health benefits. However, a practical issue that can limit engagement with exercise is the reduction of drive (lack of motivation) that is typically associated with severe depression.

Although the optimal amount and type of exercise is yet to be determined, we do know that health benefits require aerobic activity to be vigorous (enough to require concentrated effort) and regular (at least two to three times weekly) (Sarris et al., 2020). Resistance-based exercise is also

beneficial in the management of depressive symptoms, and a combination of aerobic and resistance exercises are probably optimal. The benefits of exercise for bipolar disorder management remain less clearly defined, but the benefits for general health are beyond dispute (Ashdown-Franks et al., 2019; Gordon et al., 2018; Harvey et al., 2018; Kvam et al., 2016; Schuch et al., 2016). Personal supervision of an exercise regime can assist with motivational challenges.

Chronobiological treatments. Mood and sleep processes are deeply connected with circadian function (Figure 20), and there has been growing interest in mood disorder interventions targeting circadian pathways and/or changes in sleep (Murray, 2019a).

Five types of chronobiological interventions are recognised: bright light therapy (BLT), sleep deprivation (SD), dark therapy (DT), melatonergic agonists (MA) and behavioural interventions designed to address social rhythm instability (see 'Psychological Treatment for Bipolar Disorder' in section 6.1,

Box 4. Strategies for instituting sleep hygiene.

Sleep hygiene refers to behaviours and environmental features that impact sleep quality and quantity (the term originally meant, literally, the cleanliness of the sleeping environment). Sleep hygiene is just one component of CBT for insomnia, and is a necessary but not sufficient intervention if significant sleep problems are present.

Tips and resources

- Steps in instituting sleep hygiene:
 - Explain that addressing sleep hygiene is a first, minimally intrusive step in ameliorating the sleep problems that often co-exist with mood disorders.
 - Direct patients to good quality information (see 1, below). Sleep problems are also particularly complex and prevalent in BD, and BD-specific information can be found online (see 2, below).
 - Follow-up by asking (at the next appointment) what information the patient found useful or surprising, and 'Are there any barriers to applying this information in your own life?'
 - Patients can personalise the concept of sleep hygiene by completing the Sleep Hygiene Index (SHI) (Mastin et al., 2006). The SHI is a freely available 13-item measure. It should be augmented with one additional item addressing technology use: 'I check email, texts, or social media during my sleep time (between going to bed and getting up)'.
 - Patient responses to the Sleep Hygiene Index are useful to stimulate discussion and problem-solving. Targets to
 address may be practical (e.g. noise, light and temperature in the bedroom), behavioural (exercising too close to
 bedtime) or psychological (taking worries to bed).
- This Way Up offers a free online CBT for insomnia program, which includes comprehensive coverage of sleep hygiene (see 3, below).

CBT: cognitive behavioural therapy; BD: bipolar disorders.

Websites

- 1. www.sleepfoundation.org/articles/sleep-hygiene.
- 2. https://staging2.bdwellness.com/life-areas/sleep/.
- 3. https://thiswayup.org.au/courses/managing-insomnia-course/.

Box 5. Strategies for instituting a healthy diet.

The content of diet has an impact upon mood disorder symptoms, psychological well-being and overall health. An optimal diet is not difficult to devise and can be very helpful, but clinicians must remain mindful of well-documented socioeconomic challenges in making healthy food decisions.

Tips and resources

- A helpful diet is a flexible, appetising and sustainable one, which is also characterised by:
 - · Ample amounts of fruits, vegetables (including potatoes), breads (particularly whole grain), nuts and seeds.
 - Fresh rather than processed food.
 - Fresh fruits as preferred desserts.
 - Dairy, poultry and fish in moderate quantities.
 - Red meats in small amounts. Reduce saturated fats.
 - Olive oil (or other vegetable oil if preferred) as prime source of dietary fat.
 - Alcohol in modest quantities: maximum I-2 standard drinks per day for males and I for females.
 - Methylfolates, probiotics and Omega-3 fatty acids may be helpful.

and Figure 21). Research remains limited, with few trials comparing chronotherapies with existing first-line treatments (Cunningham et al., 2019; Gottlieb et al., 2019). However, the relatively benign side-effect profiles of most chronobiological interventions have encouraged their clinical use in circumstances where more evidence-supported modalities have failed or are inappropriate. Effective delivery requires specialist knowledge and expertise in these interventions (a good clinical introduction is provided in Wirz-Justice et al., 2009).

Acute MDD. Bright light therapy (BLT) was originally studied as a treatment for winter depression (Seasonal Affective Disorder, or MDD with seasonal pattern). Three early placebo controlled trials showed positive effects of BLT for winter depression (Eastman et al., 1998; Lam et al., 2006; Terman et al., 1998). Large placebo controlled

studies and meta-analyses have subsequently confirmed its benefits as monotherapy or as adjunctive to antidepressants (Al-Karawi and Jubair, 2016; Chojnacka et al., 2016; Geoffroy et al., 2019; Martiny, 2004), and BLT can be recommended as the first-line treatment for winter depression.

Subsequently, BLT has been investigated in nonseasonal depressions. A 2016 meta-analysis concluded that moderate duration (2–5 weeks) BLT was effective in the treatment of acute nonseasonal MDD (Al-Karawi and Jubair, 2016). Interestingly, Al-Karawi and Jubair (2016) found (consistent with an earlier meta-analysis with largely non-overlapping studies, Golden et al., 2005) that benefits of BLT were only significant when light treatment was provided as monotherapy. By contrast, a more recent meta-analysis of 6000 patients (Cunningham et al., 2019) found BLT effective as an adjunct to antidepressant medication, but concluded that

Box 6. Strategies for instituting regular exercise.

Exercise improves sleep and mood in people with mood disorders and improves general health. Motivational challenges of developing and maintaining an exercise plan are well known, and are particularly important to address for people with mood disorders.

Tips and resources

- Helping a patient build an exercise plan:
 - Inform the patient that exercise is a helpful adjunctive treatment for depressive disorders because it improves brain function, offers pleasurable experiences, improves self-esteem, enhances sleep quality and increases the opportunities for interactions with other people.
 - Daily exercise is preferred over intermittent activity.
 - Aerobic (e.g. walking, running, cycling) and resistance exercise (e.g. using weights) are both effective for depressive disorders, and the combination may be better than either alone.
 - Some patients may find exercising with other people more motivating, but this is not universally the case.
 - It is important to choose the form of exercise according to personal preference, remembering that previous preferences
 for exercise activities may help with this choice.
 - Ideally the exercise should be pleasurable and require some effort, but not be exhausting or painful.
 - Documenting an exercise plan is helpful, along with regular reviews of progress and difficulties.
 - Some patients with depressive disorders struggle to find the 'right exercise' for them. Suggestions based upon their past activities and a review of options (e.g. start with a walk every day, perhaps with another person or pet) may be helpful.
 - Patients will benefit from building on their exercise plans to make these activities part of their daily lives. This may start as 'treatment' but could progress to becoming a 'lifestyle'.
- Harvard University Medical School has a useful website to assist patients start an exercise program (see 1, below).
- VicHealth has a useful survey of health-related apps, including ones to encourage regular exercise (see 2, below).

Websites

- 1. www.helpguide.org/harvard/whats-the-best-exercise-plan-for-me.htm.
- $2.\ www.vichealth.vic.gov. au/media- and-resources/vichealth-apps/healthy-living-apps.$

Box 7. Strategies for addressing smoking.

Cigarette smoking is much more common among patients with mood disorders compared with the general population, and people with mood disorders tend to smoke more heavily than general population smokers. Smoking may also interfere with the metabolism of antidepressant and antipsychotic medications, and smoking plays a part in the decreased life expectancy that comes with a mental illness diagnosis. Nicotine is highly addictive, associated with significant withdrawal symptoms, and quitting smoking is a complex and enduring challenge for most people.

Tips and resources

- Patients benefit from reflecting on their motivations to smoke (e.g. habit, emotional benefits, social pressures), why they
 want to stop (e.g. health concerns, cost, pressure from others) and what would make cessation difficult (e.g. withdrawal
 symptoms).
- Most smokers struggle to stop, and support through 'lapses' is essential.
- Behavioural strategies for coping with withdrawal symptoms include:
 - Exercise.
 - Relaxation exercises/activities.
 - Distraction at times of craving with pleasurable activities.
 - Attention to sleep hygiene.
 - Rest when dizzy.
 - Being prepared is essential as unexpected discomfort is most unsettling.
- Medications that can assist with withdrawal:
 - Nicotine replacement may help with the process of withdrawal as part of a cessation plan.
 - Bupropion can be helpful for some patients as long as behavioural measures are also employed. Bupropion has the added benefit of being an antidepressant.
 - Varenicline can be very effective as adjunctive treatment, but secondary depression is a significant side effect and this medication is best avoided in depressed patients.
- High-quality resources to assist people with the challenge of decreasing cigarette use are freely available online (see I and 2, below).
- Assistance for clinicians in helping people with a mental illness to quit smoking can be found online (see 3, below).

Websites

- I. www.quit.org.au/.
- $2.\ www.health.gov.au/health-topics/smoking-and-tobacco/how-to-quit-smoking.$
- $3. \ www.health.gov. au/sites/default/files/supporting-someone-with-a-mental-illness-to-quit-smoking.pdf.\\$

Box 8. Strategies for addressing alcohol and substance misuse.

Alcohol and substance misuse problems are common in the community and are often a hidden contributing factor to mood disorders and poor treatment response. Management of drug and alcohol conditions in mood disorder populations is a multidisciplinary challenge, and clinicians should be expert on local referral networks.

Tips and resources

- Offer psychoeducation about alcohol/substance use, balancing the need to engage/support with risk of enabling/avoiding.
 Explain potential harmful effects of alcohol or illicit substance abuse, including impact on prognosis of mood disorder, and recommended safe levels of intake.
- Good quality patient psychoeducation can be found online (see I and 2, below)
- Assessment should include measurement of current usage (e.g. AUDIT; Saunders et al., 1993), role of substances in risk
 profile (particularly risk for impulsivity, suicidality, foetal alcohol syndrome). Consider Gamma-Glutamyl Transferase (GGT)
 screening, and collateral history.
- Gauge readiness for change. Good quality information on preparedness to change behaviour is available online for patients and for clinicians (see 3 and 4 below, respectively).
- Hello Sunday Morning (see 5, below) provides useful tips and an app to assist people modify alcohol use.
- Turning Point website provides an overview of various approaches to addiction and substance use problems for patients and clinicians (see 6 and 7, below).

AUDIT: Alcohol Use Disorders Identification Test.

Websites

- I. www.health.govt.nz/your-health/healthy-living/addictions/alcohol-and-drug-abuse.
- $2. \ www.head to health.gov. au/mental-health-difficulties/mental-health-conditions/drugs-alcohol-and-other-substance-related-or-addictive-disorders.\\$
- 3. www.takingcharge.csh.umn.edu/readiness-change.
- $4. \ www.health.gov.au/internet/publications/publishing.nsf/Content/drugtreat-pubs-front9-wk-toc~drugtreat-pubs-front9-wk-secb~drugtreat-pubs-front9-wk-secb~drugtreat-pubs-front9-wk-secb-3-3.$
- 5. https://hellosundaymorning.org/.
- ${\it 6.\ www.turning point.org.} au/treatment/clients.$
- 7.www.turningpoint.org.au/treatment/clinicians.

Table 4. Healthy lifestyles in mood disorders.

		Level
Nutrition/diet	Diet with high proportions of vegetables, fruit, fish and grain but low animal fats appear helpful in depressive disorders.	II
Probiotics	Probiotic supplements and subsequent changes in microbiome appear encouraging in management of depressive disorders.	II
Exercise	Clinical observations and preliminary evidence support the use of exercise in the management of mood disorders but patient motivation may be rate limiting to engagement.	I

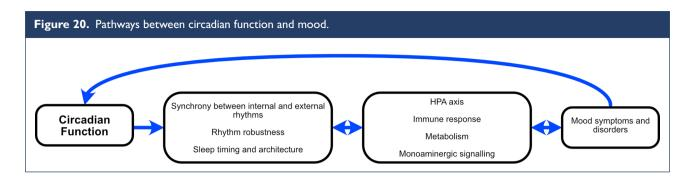
evidence for its antidepressant effects as monotherapy was mixed. A recognised strength of BLT is its relatively benign side-effect profile in nonseasonal MDD, and so BLT can be safely recommended as an addition to address non-response to antidepressant medication, or as monotherapy in people for whom antidepressant medication is contraindicated.

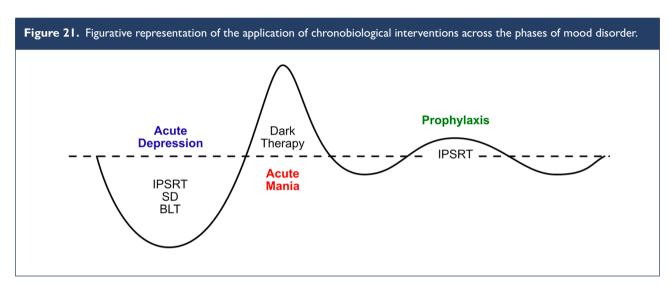
One of the challenges of BLT has been the lack of evidence-based treatment guidelines to support translation into everyday practice. Maruani and Geoffroy (2019) recently presented a version of such guidelines, distinguishing

between delivery parameters and risk considerations for the different diagnostic groups. It is recommended that clinicians consult this material before applying BLT for any form of depression (including the special case of bipolar depression as discussed below).

Acute mania. Two small inpatient studies of dark therapy for acute mania have been published. Barbini et al. (2005) found 14 hours of dark (6 p.m. to 8 a.m., n=16) adjunctive to treatment as usual (TAU) produced rapid antimanic response compared with TAU alone (n = 16) over 3 days. Henriksen et al. (2020) found amber (blue-blocking) glasses (6 p.m. to 8 a.m., n=12) were superior to clear glasses (6 p.m. to 8 a.m., n=11) in reducing manic symptoms across 7 days of intervention (effect size = 1.86). Barbini et al. (2005) note no adverse events, while 2 of 12 patients in the treatment group developed depressive symptoms (successfully addressed by delaying or stopping use of the amber glasses). A recent review by a chronobiology taskforce of the International Society for Bipolar Disorders (ISBD) recognised the limitations of the literature, but concluded there was evidence for blue-blocking glasses as an adjunct in the treatment of acute inpatient mania. The use of blue-blocking glasses (between 6 p.m. and 8 a.m.) should be considered a potentially effective, non-intrusive adjunctive option for mania in an inpatient setting.

Acute bipolar depression. The recent ISBD task force review concluded that there was evidence for three chronobiological





IPSRT: interpersonal and social rhythm therapy; SD: sleep deprivation; BLT: bright light therapy.

interventions for bipolar depression: BLT, sleep deprivation and the behavioural Interpersonal and Social Rhythm Therapy (Gottlieb et al., 2019).

BLT (administered in the morning or at midday) has been found effective in one meta-analysis (Tseng et al., 2016) and four subsequent randomised controlled trials (RCTs) (Sit et al., 2017; Yorguner Kupeli et al., 2018; Zhou et al., 2018). However, a more recent systematic review that was limited only to RCTs, unlike Tseng et al., 2016; or Gottlieb et al., 2019, and excluded studies based on samples with less than 80% of participants diagnosed with bipolar disorder, did not find evidence of a beneficial effect compared to controls (Takeshima et al., 2020). Takeshima note that a sensitivity analysis of their data (restricted to those studies with low overall indirectness) did nonetheless replicate the positive findings for BLT reported by Gottlieb et al. (2019) and argue that more research is required.

There was originally some concern about elevated switch rate from BLT in the treatment of acute bipolar depression (Leibenluft et al., 1995; Wirz-Justice et al., 1999). Data from RCTs do not support this concern (Sit and Haigh, 2019), as long as BLT is combined with mood-stabilising medication (Zhou et al., 2018). In sum, BLT can be recommended as a safe and potentially effective treatment (adjunctive to mood-stabilising medication) for acute

bipolar depressions. In terms of delivery, it is recommended that BLT for bipolar depression should be given at around midday (Sit et al., 2007), and light exposure titrated (15 minutes initially, increasing by 15 minutes per week up to 60 minutes at 1 month). Clinicians are directed to the recent diagnosis-specific guidelines developed by Maruani and Geoffroy (2019) for further clinical guidance about administration in this vulnerable population.

Total sleep deprivation (TSD) for one or more nights has long been known to bring about rapid resolution of depressive symptoms in a high proportion of patients. However, the stand-alone therapy is ultimately ineffective because rapid relapse is the norm, and the challenge has been to identify augmenting strategies to hold the antidepressant effect. A small meta-analysis (including both MDD and bipolar depression) has suggested that with adjunctive treatment (usually bright light) there is a positive effect of TSD after 7-9 weeks (Humpston et al., 2020). Most studies used 1 or 3 nights of TSD followed by morning BLT with some also using sleep phase advance. In the meta-analysis, authors note many limitations and caveats to any conclusion regarding efficacy. The TSD literature specific to BD was reviewed recently by the ISBD task force (Gottlieb et al., 2019). Once again, the evidence was considered to consist of small and variable quality studies but the treatment was recommended

Box 9. Self-management strategies for increasing daily routine.

A range of evidence suggests that more regular daily routines ('social rhythms' in the literature) may benefit the mood and sleep of people with mood disorders. Clinicians can assist people to appreciate the importance of routine and proactively address routine-disrupting life events.

Tips and resources

- · The patient should be encouraged to
 - Set a regular wake time and sleep time (within a 1-hour window across 7 days of the week): there is evidence that regular wake time may be the most important strategy for increasing mood-relevant daily routine
 - Seek exposure to morning bright light
 - o Avoid naps during daylight hours (especially later in the day)
 - o Ensure stability of key social events, for example, daily activities and meals
 - Plan sleep, activity and medication timing when travelling across time zones, and other foreseeable lifestyle disruptions (e.g. perinatal period)
 - o In the evening, follow sleep hygiene strategies
 - Aim to sleep at the correct circadian time for the individual
- Hypnotic medications should be used judiciously to address short-term sleep problems only
- Information for clinicians about strengthening social rhythms is contained in the free online training for Interpersonal and Social Rhythm Therapy (IPSRT) www.ipsrt.org/training

Table 5. Clinical assessment of circadian function.

Construct	Measurement instrument/technology	Clinical application
Chronotype	Morningness-eveningness questionnaire (MEQ) (Horne and Östberg, 1976)	 Completing the MEQ (understood as relating to individual differences in circadian phase) is a useful way to introduce circadian function to mood disorder patients. Marked eveningness (common in BD and psychopathology generally) may explain sleep onset insomnia and difficulties with full-time work.
Social rhythm stability	Social rhythm metric (SRM) Ashman et al., 1999)	The SRM is a diary measure, assessing the regularity of key daily behaviours (particularly waketime and bedtime) across 7 days. Social rhythmicity ('routine' is a more meaningful term for many patients) is a key therapeutic target in IPSRT, and its measurement provides useful psychoeducation about how lifestyle might impact circadian vulnerability to mood disorder.
24-hour activity/ rest cycle	Actigraphy, or commercial activity monitors	Objective measurement of the 24-hour rest-activity cycle encourages patients to attend to this level of their motivational functioning and may identify important discrepancies with self-report about lifestyle and sleep/wake rhythms.

BD: bipolar disorder; IPSRT: interpersonal and social rhythm therapy.

by this expert group on the basis that side effects and switching appeared low. However, TSD will involve a complex treatment regimen, the parameters of which remain unclear, so it cannot be recommended for general use at this time.

Redressing circadian vulnerability for BD relapse prevention. The social zeitgeber hypothesis and associated behavioural therapies for BD (IPSRT and its variants) (Crowe et al., 2020; Grandin et al., 2006) propose that circadian function can be strengthened by increasing the regularity of daily behaviours and regularising the timing of light exposure. Similarly, pre-emptive attention to forthcoming circadian rhythm disruptors (time zone travel, unusual working hours, etc.) may minimise impacts on circadian pathways to mood symptoms (Inder et al., 2015). Consequently, treatment guidelines for BD encourage daily routine for people with BD. Some specific recommendations are contained in Box 9. Sleep and mood have a bidirectional relationship, and from a circadian health perspective, stabilisation of

daily routines (as prescribed within IPSRT, for example) requires that any problems with sleep itself be addressed first. Consequently, clinicians working with mood disorders need to be attentive to sleep components in their patient's presentation and where necessary elevate sleep problems as targets of clinical attention in their own right (Fang et al., 2019; Morton and Murray, 2020b; Wang et al., 2019).

Circadian assessment in clinical practice. Circadian parameters cannot be directly assessed in everyday life, but three downstream behavioural variables reciprocally related to endogenous circadian function (chronotype, social rhythm stability, and the 24-hour activity/rest cycle) can be readily assessed as part of characterising and potentially strengthening circadian function (see Table 5; Morton and Murray, 2020a).

The general clinical principles underpinning these assessments are twofold. First, their measurement provides relevant psychoeducation about the circadian motivational aspect of the individual. Second, assessment of chronotype, social

rhythmicity and 24-hour activity/rest cycle provides data to inform behavioural recommendations about optimal lifestyle from a circadian viewpoint (namely, maximised activity in the daylight hours, maximised disengagement at night, qualified by individual differences in preferred daily timing). Anecdotally, patients find this level of analysis compelling, agreeing that stability of mood and emotion is strongly associated with the strength of their 24-hour behaviour/lifestyle rhythm.

Psychoeducation. Psychoeducation aims to improve outcomes by ensuring the patient understands the nature of, and treatments for mood disorders, encouraging self-management and decreasing stigma. Critically, psychoeducation should adopt an adult learning approach rather than 'teaching': psychoeducation prioritises active learning, open discussion and valuing of the experience the learner brings to the topic (see Box 10).

Box 10. Strategies for implementing psychoeducation.

Psychoeducation aims to improve outcomes by ensuring the patient understands the nature of, and treatments for mood disorders, encouraging self-management and decreasing stigma.

Tips and resources

- For good quality psychoeducation about mood disorders, patients should be directed to websites I-4, below.
- Psychoeducation can be initiated by asking the patient about their diagnosis, for example, 'What do you understand
 by the term depression/bipolar disorder?' This will uncover common misunderstandings (e.g. genetic determinism), or
 unproductive stereotypes (e.g. personal associations with the term through observation of other family members).
- The clinician should follow up by asking (at the next appointment) what information the patient found useful or surprising, and 'Are there any barriers to applying this information in your own life?'
- Lived experience perspectives are an important complement to diagnostic information emphasised in most psychoeducation
 resources. Lived experience stories capture a range of challenges people face in managing mood disorders, while also
 focusing on hope and recovery goals. Useful curated lived experience perspectives can be found online (see 5, below), in
 books (e.g. An Unquiet Mind: A Memoir of Moods and Madness by Kay Jamison), and via support groups.
- Support groups provide powerful opportunities for learning and sharing, but come with the caution that hearing others' stories in an unstructured environment can be challenging (see 6 and 7, below).

Websites

- 1. www.beyondblue.org.au.
- 2. www.blackdoginstitute.org.au.
- 3. www.dbsalliance.org.
- 4. www.cci.health.wa.gov.au/.
- $5.\ www.blackdoginstitute.org. au/about-us/publications-and-resources/personal-stories.$
- 6. www.bipolaraustralia.org.au/services-directory/wpbdp_category/support-groups/.
- 7. www.meetup.com/en-AU/topics/bipolar/au/.

Social support

Box II. Strategies for implementing social support.

Social support is the provision of emotional assistance (empathy, concern, acceptance, encouragement, caring), instrumental support (financial assistance, goods and services), informational assistance (advice, suggestions, factual information) and companionship (acceptance into a social/cultural group and environment, with identity and recognition). Social support should not be addressed only as part of an initial assessment: the patient's progress in accessing social support should be reviewed over time and evaluated for value and comprehensiveness.

Tips and resources

- Clinicians can assist patients with information about services, advice regarding strategies to cope with social needs, referral to appropriate services and enquiry into available resources.
- The nature of the social support services and opportunities will vary throughout regions and treatment contexts. They will include government organisations and services, social groups (self-help organisations, community groups), religious organisations and private business services (private hospitals, private health practitioners).
- Allied health professionals (social workers, occupational therapists, physiotherapists) are well-placed to provide local
 information, as are government departments responsible for social security and health care.
- Patients can be encouraged to improve their social networks with some simple tips (see 1, below).
- Organisations focussing on support and education for people with mood disorders can be particularly helpful (see 2-4, below).

Websites

- $I.\ https://caps.ucsc.edu/resources/building-social-networks.pdf.$
- 2. www.beyondblue.org.au/get-support/national-help-lines-and-websites.
- 3. www.sane.org/.
- 4. www.blackdoginstitute.org.au/.

Psychological treatments

Differentiating psychological treatments and understanding mechanisms. Research into psychological treatments has primarily investigated treatment outcomes; psychotherapy process research is much less advanced, and the mechanisms by which psychological treatments work is poorly understood (Harmer et al., 2017). Thus, a central question remains: do therapies work through specific techniques associated with the individual foci of treatments (e.g. changing cognitions in CBT), or by 'common factors' shared across the various treatment approaches (Cuijpers et al., 2019b)? There is consensus that these common factors (collaborative therapeutic alliance, empathy, collecting patient feedback, etc.) (Parikh et al., 2016) are necessary to the rapeutic outcomes (Norcross, 2011). The unanswered question is whether such relationship-based factors are also sufficient for change (see Mulder et al., 2017).

Psychological treatments for acute MDD

Evidence. Evidence for the effectiveness of psychological treatments as outpatient monotherapy has expanded (Cuijpers, 2017). Six therapies (CBT, IPT, Problemsolving therapy, Behavioural activation therapy, Nondirective supportive therapy and Short-term psychodynamic therapy) have now been tested in at least 10 RCTs and shown to be more effective than wait-list control. Importantly, beneficial effects have been shown to be maintained for 6 and 12 months. A number of meta-analyses and network analyses have concluded that in the outpatient treatment of major depression, there are no significant differences in the benefits derived from antidepressant therapy in comparison to psychological therapy (Cuijpers, 2017). Recent findings demonstrating effectiveness of psychological treatment in real-world practice have strengthened confidence in the value of such therapies for major depression (see, for example, Connolly Gibbons et al., 2016; Lorenzo-Luaces et al., 2018b; Saloheimo et al., 2016).

Delivery of psychological treatments. Three quarters of patients seeking treatment for depression prefer psychological treatment over medication (McHugh et al., 2013; Raue et al., 2009). Gender is a factor in the preference for psychological over medication treatment – the tendency is significantly more marked in female patients (McHugh et al., 2013), and males' (relative) reticence to seek psychological assistance for depression is a growing focus of research into the problem of male help seeking (e.g. Seidler et al., 2016).

There is strong clinical consensus that manual-informed treatment (based on one of the evidence-based psychological interventions in which the therapist is trained, and supported by appropriate ongoing peer supervision) is superior to eclectic practice (see Petrik et al., 2013). However, manual-informed practice should not be understood as slavish

mechanical application, or a 'one size fits all approach'. Rather, treatment manuals for the evidence-based psychological interventions support 'flexibility within fidelity' by providing guidelines, suggestions and strategies to be tailored to the individual client (see Lilienfeld et al., 2013).

In most jurisdictions, quality control of the delivery of evidence-based psychotherapy is indirect, being via the professional ethics of the clinician (including the responsibility to only work in areas in which the clinician has appropriate training and expertise), in the context of centrally regulated training programs and ongoing professional development. In Australia, an additional layer of responsibility (namely, to only deliver evidence-based treatments) applies to psychologists providing services under Medicare. In some instances, divergence from manualised depression treatment may reflect best-practice case-formulation-based treatment (The British Psychological Society, 2011); however, alternatively it may reflect a suboptimal occasion of care (e.g. a purposeless shift to unstructured or eclectic psychotherapy).

Evidence for psychodynamic treatments is summarised in Box 13 (Leichsenrin et al., 2015). Short-term psychodynamic therapy appears to be effective in the treatment of depression, both as monotherapy (Driessen et al., 2015a, 2017) and as an adjunct to antidepressant medication (Driessen et al., 2020) and recent findings await robust replication. However, it is important to note that not all depressive presentations benefit from this therapeutic approach (Town et al., 2017) (see Box 14).

Combined psychological and pharmacological treatments for acute major depression. Replicated analyses now support the combination of psychological treatment and pharmacotherapy as the most effective therapeutic strategy for acute major depression, all else being equal (see Box 15). In brief, meta-analytic studies have shown that combination treatment is more effective than pharmacology alone, psychological treatment alone and the combination of psychological treatment and placebo (Cuijpers et al., 2014b; De Maat et al., 2007; Pampallona et al., 2004). Moreover, a recent trial has shown benefits of both adding psychological treatment to antidepressant medication and adding antidepressant medication to psychological treatment (CBT) in patients who did not achieve remission with either alone (Dunlop et al., 2019). This finding is important clinically because it suggests that the sequence in which the treatments are combined (CBT or antidepressant monotherapy commenced first) does not affect the extent to which the patient can benefit from combining treatments.

A Cochrane review concluded that adding psychological treatment to AD is beneficial for acute treatment, and also for medium- and long-term outcomes (as recommended in MDcpg²⁰¹⁵), but that there is insufficient evidence to support the theoretically compelling suggestion of switching from antidepressant medication to psychological treatment

Box 12. Evidence and methodological considerations for psychological treatment as monotherapy for acute MDD.

- Evidence for the efficacy of psychological treatment is derived from studies in which the intervention is delivered by trained therapists, under supervision, in a manualised form with high fidelity to a particular treatment brand. The evidence base therefore does not generalise to eclectic selection of elements from existing evidence-based treatments.
- CBT is by far the most commonly employed intervention and the most widely tested.
- Therapies with very different assumptions have indistinguishable effects, and the perennial 'common versus specific factors' debate remains open (Mulder et al., 2017).
- Clinical trials of psychological interventions have significant limitations, including the impossibility of patient blinding and the lack of long-term follow-up (see MDcpg²⁰¹⁵)
- Demonstrated effect sizes depend partly on the chosen control group (waiting list is probably a 'nocebo', generating the largest effect sizes).
- Publication bias has overestimated treatment effects, just as it has for antidepressant medication (Driessen et al., 2015b).

MDD: major depressive disorder; CBT: cognitive behavioural therapy.

(Ijaz et al., 2018). Persistent or chronic depression and nonresponsive depression have been a frontier for research into psychological treatments for major depression (McPherson, 2020). In MDcpg²⁰¹⁵, Managing Suboptimal Response was divided into poor response to psychological therapy, and poor response to pharmacological treatment. While these considerations remain useful within the 'silo' of either psychological or pharmacological treatment, the evidence for superiority of combined treatment suggests that a primary option for poor response is the addition of the other modality (poor response to psychological treatment, consider adding antidepressant medication; poor antidepressant medication response, consider adding psychological treatment).

Psychological treatments for bipolar disorder

Adjunctive psychological treatment for bipolar disorder. Outcomes in BD are improved by augmenting medication with an evidence-based psychological treatment, and adjunctive psychological intervention is a central component of a chronic disease management approach to BD (Yatham et al., 2018). Concerns still remain about the strength of the evidence base for psychological interventions (Goodwin et al., 2016; Murray, 2018; Oud et al., 2016), but best practice treatment of BD clearly involves the combination of medication and psychological treatment. As discussed in MDcpg²⁰¹⁵, the strongest evidence is for delivery in the maintenance and depressive phases of BD, with benefits for time to remission, time to recurrence and functional outcomes (Chen et al., 2019a). Here, we introduce the four evidence-based interventions (Psychoeducation, Cognitivebehavioural therapy, Family-focused therapy, Interpersonal and social rhythm therapy) and emerging treatments.

Psychoeducation. Psychoeducation delivered in a group format appears to be one of the most effective psychotherapies for BD maintenance phase and is more economical and less demanding on therapists than more complex individual therapies (Novick and Swartz, 2019). Small 'p' psychoeducation (i.e. information to support self-management and engagement with professionals, as contrasted with the manualised group-delivered Psychoeducation

Box 13. Psychodynamic treatments and evidence-based clinical practice.

It is important to note some polarisation between proponents of psychodynamic (particularly long-term and psychoanalytic variants) versus structured intervention approaches like CBT (see, for example, Hofmann, 2016; Leichsenring et al., 2015). Proponents of psychodynamic therapies highlight their particular potential for treating depression in patients with marked attachment, trauma or personality features (see 'Personality disorders' within section 11.1 'Complex presentations'). Detractors warn about the lack of standardisation (particularly in long-term variants). Both camps would agree that psychodynamic approaches elevate therapist insights and the therapeutic relationship over the more concrete therapeutic strategies that characterise the behaviourally based therapies like CBT: for proponents, this is an appropriate and powerful prioritisation of psychotherapy process underpinning long-term change; for detractors, this constitutes a missed opportunity for skill-development, and a risk factor for unaccountable practice.

Psychodynamic theory has been influential in illuminating the relationship and alliance-based elements of psychological interventions, and of course is visible in the logic of CBT (particularly its schema-focused variants). Psychodynamic therapies promote regression, which can be distressing for some patients, and even generate transitory deterioration in mental state. Similarly, the development of insight is very important in this form of therapy, and some patients struggle to apply this new knowledge.

Debate continues, in part because of our inadequate understanding of mediators (see above), and moderators of psychological treatments generally (Beutler et al., 2016; Driessen et al., 2016). Reviews in the area are subject to allegiance effects (Fonagy, 2015), and some disagreements probably rest on paradigmatic differences about personality and behaviour change (Mulder et al., 2017). We encourage clinicians to remain skeptical about the evidence base generally and open to emerging data about the processes and outcomes of psychological interventions (e.g. Blease et al., 2016).

CBT: cognitive behavioural therapy.

Box 14. Psychological treatments for acute depression.

MDcpg²⁰¹⁵ described CBT and IPT as the primary recommended approaches for the treatment of acute depression. In MDcpg²⁰²⁰, we note that in addition to CBT and IPT, four further approaches now have replicated evidence for efficacy and (to some extent) real-world effectiveness for acute depression. These four are presented here for comprehensiveness, but CBT and IPT remain the primary recommended approaches because they have been subjected to more investigation across sites, are more commonly taught in training programs and are familiar to current practitioner networks.

Problem-solving therapy comes in various forms, but is characterised by articulating personal problems, generating multiple solutions for each, selecting strategies and a systematic plan of action, and evaluating the solution. Problem-solving therapy encourages skill development and empowerment, so is antithetical to the clinician attempting to solve patient problems or advising them on how to act (Cuijpers et al., 2018; Pierce, 2012).

Behavioural activation therapy (developed originally by Lewinsohn et al. (1979) involves activity scheduling aimed at increasing pleasant activities and positive interactions (social skills training is present in some variants). Behavioural activation (encouraging physical and social activity, for its physiological and motivational benefits) is a component of CBT (typically rolled out prior to addressing cognitions).

Nondirective supportive therapy is typically understood as an unstructured therapy with no specific psychological techniques. It is not aimed at solutions or acquiring new skills, but instead focuses on opportunities to ventilate and receive empathy. In the literature, this approach is sometimes referred to as counselling.

Short-term psychodynamic therapy aims to improve the person's understanding of repetitive conflicts by exploring them from the viewpoint of childhood experiences, and past conflicts. In contrast to long-term psychodynamic therapy, short-term psychodynamic therapy is structured and time limited (maximum of 25-30 sessions delivered weekly) and prioritises improved adjustment to present day challenges. There is no evidence to support open-ended or long-term psychodynamic therapy.

CBT: cognitive behavioural therapy; IPT: interpersonal therapy.

Box 15. Evidence for the combination of psychological and pharmacological therapy for the management of acute depression.

Adding psychological treatment to medication has been shown to improve outcomes over medication alone with a g = 0.43 (NNT = 4) (Cuijpers et al., 2014a). Conversely, adding medication to psychological treatment has been shown to improve outcomes over psychological treatment alone with a d = 0.35 (NNT = 5) (Cuijpers et al., 2009). In addition, Cuijpers et al. (2015) conducted a meta-analysis in which combined treatment was compared with placebo-only, with psychological treatment, with pharmacotherapy, and with the combination of psychological treatment and placebo. Moderate benefits for combined treatment were found when compared with pill placebo (q = 0.46), small to moderate against pharmacotherapy (q = 0.38), psychological treatment (q = 0.34) and psychological treatment plus placebo (g = 0.23). Karyotaki et al. (2016) reported that combined treatment outperformed antidepressants alone at 6 months or longer post-randomization and during maintenance treatment. Bashir et al. (2018) found that combined therapy was more effective than pharmacotherapy or psychological monotherapies in terms of response, remission and reduction of symptoms. Most recently, a network meta-analysis (101 studies, N = 11,910 patients with moderate-severe depression) found benefits of combined treatment relative to psychotherapy alone, and antidepressant medication alone in terms of both response and remission rates (Cuijpers et al., 2020). Findings were the same in treatment-resistant and chronic subgroups. Thus, the combination of the two types of intervention is superior to either alone (Cuijpers, 2017; Cuijpers et al., 2020)

NNT: number needed to treat.

intervention [Big 'P'] tested in clinical trials) is considered by the British Association for Psychopharmacology to be integral to patient care (Goodwin et al., 2016). There is insufficient evidence to recommend Psychoeducation for the treatment of acute bipolar depression, but there is no reason to think that it would be detrimental.

The core content elements of psychoeducation (to be delivered to all patients) are the content elements shared across the psychological treatments, including improved ability to recognise early warning signs, knowledge about and acceptance of BD, and daily monitoring of mood and sleep (Duffy et al., 2019; Faurholt-Jepsen et al., 2019) (see Table 22 in MDcpg²⁰¹⁵). These elements are often conceptualised as part of self-management approaches to BD (Gliddon et al., 2017; Michalak et al., 2019). Recovery-oriented, evidence-based versions of this self-management

material can be found online (e.g. www.bdwellness.com) (Morton et al., 2019; Murray et al., 2011).

Cognitive-behavioural therapy (CBT). CBT has strong support as an acute treatment for bipolar depression and as a maintenance treatment for BD (Goodwin et al., 2016; Yatham et al., 2018). A meta-analysis of 19 RCTs suggests that effect sizes are small to moderate (Chiang et al., 2017), with benefits on relapse rate, depressive symptoms, severity of mania and psychosocial functioning.

Family-focused therapy (FFT). FFT is recognised as efficacious for both acute depressive symptoms and maintenance treatment in a number of guidelines (Murray, 2018), as it has illness burden benefits for the family in addition to the individual with BD. However, in practice its use is

limited somewhat because naturally FFT requires at least one family member to participate in the treatment. Since MDcpg²⁰¹⁵, a narrative review by the program's developers (Miklowitz and Chung, 2016) highlights emerging research into preventative family-focused treatments for at-risk youth (Miklowitz et al., 2019).

Interpersonal and social rhythm therapy (IPSRT). The small number of existing trials of IPSRT have generated complex findings (hence its lower recommendation level in international guidelines including the MDcpg²⁰¹⁵), with some evidence that it may be more effective for acute depressive symptoms than for maintenance treatment.

Peer support. Peer support is premised on the notion that the lived experience of others constitutes valuable information for people with BD and is a strengths-based approach consistent with recovery principles (Proudfoot et al., 2012). Peer support specifically for BD (as contrasted with the more common transdiagnostic peer support for serious mental illnesses) has now been the focus of at least four trials. There are various manifestations, with the trend in scientific literature towards more structured variants with formalised training and delivery. Not surprisingly, its benefits may be most apparent in self-efficacy and empowerment outcomes. Recent North American guidelines (Yatham et al., 2018) consider that there is insufficient evidence to consider peer support as an evidence-based intervention for BD. A challenge in this area is the absence of consensus around the definition of 'peer support' or 'intentional peer support', and a consequent lack of standardisation of interventions and training approaches across trials. Anecdotally, there may be a risk in peer-support interventions if the information does not support adherence to pharmacotherapy or encourages substance use (Yatham et al., 2018). Proper training and support of peer workers, and combining lived experience with clinical expertise in the development of programs would appear to be the solution to this concern. In Australia, peer support is receiving growing attention through face-to-face support groups informed by clinical guidelines (e.g. Bipolar Life) and aspects of contemporary online treatment packages (e.g. peer moderated discussion boards).

Mindfulness-based interventions. Mindfulness-based interventions have been of growing interest because of their popularity in the community generally, and their appeal to people with BD as consistent with more person-focused interventions for this chronic condition (Murray et al., 2017). Three reviews have recently been published on the topic. One metanalysis in patients with BD found benefits of mindfulness-based therapies for depressive and anxiety symptoms over baseline (in nine uncontrolled studies, N=142), but no relative benefits over various control conditions in three studies (Chu et al., 2018). Lovas and Schuman-Olivier (2018) identified 13 reports of Mindfulness-Based Cognitive Therapy (MBCT), but heterogeneity across studies and small samples precluded a meta-analysis. Their narrative review concluded

that there was preliminary evidence of benefits for anxiety, residual depression, mood regulation, and broad attentional and frontal-executive control. Finally, Bojic and Becerra (2017) concluded that MBCT is a promising treatment, based on 13 studies (N=429) that found evidence of benefits for cognitive functioning, emotional regulation, and symptoms of anxiety, depression and mania. However, the lack of adequately powered randomised trials means that such interventions cannot as yet be recommended. Further research is warranted especially given growing evidence that earlier concerns about meditation precipitating mania can be addressed (Fletcher et al., 2018a; Lovas and Schuman-Olivier, 2018).

Cognitive remediation. Cognitive remediation refers to a set of behavioural interventions targeting cognitive difficulties with the aim of improving functional outcomes. Cognitive remediation has typically been provided in a structured group format, teaching skills and problem-solving strategies to compensate for cognition-related challenges, but other modalities including digitally delivered interventions are under development (Sole et al., 2017). Functional remediation refers to a subset of this approach that addresses neurocognitive deficits (particularly attention, memory and executive functioning deficits associated with BD) (Vieta and Torrent, 2016) while providing psychoeducation about minimising the impact of cognitive deficits in daily life. Functional remediation has shown evidence of preliminary benefit in two trials (Demant et al., 2015; Torrent et al., 2013). An earlier review (Anaya et al., 2012) found preliminary evidence of moderate effect size improvements in cognitive performance in an aggregate sample of bipolar disorder and unipolar disorder subjects. And most recently, a systematic review of 11 studies (3 RCTs, n=354) concluded that there was some support for cognitive and functional improvements.

Digital therapies. A significant development in the treatment of mood disorders over the past 5 years has been the world-wide expansion of research into digital interventions. The accessibility and cost advantages of digital interventions for mental health have led to large-scale digital investments by Australian and UK governments among others (Clark et al., 2018). Public recognition and apparent acceptance of evidence-based online treatments, particularly since the COVID-19 pandemic, has dramatically improved access to evidence-based psychological treatments, enabling the MDcpg²⁰²⁰ prioritisation of psychological treatments as foundational in mood disorder management (Figure 18).

This expansion has been so rapid and pervasive that terminology is struggling to keep up, and the literature suffers from a variety of characterisations and aggregations of hardware (e.g. smartphones, computers, tablets), software (apps, websites, video conferencing) types of intervention (monitoring, education, information, social networking, psychological treatment, self-help) and connectivity (telephone, local delivery, internet delivery) (Andersson et al., 2019).

Table 6. Online clinics and supporting information for clinicians.

Site	Description
Head to Health	Government website to assist consumers identify digital resources and programs for a range of problems including depression
MindSpot	Online clinic, offering free evidence-based iCBT programs with therapist assistance for a range of problems including depression
This Way Up	Online clinic, offering low-cost therapist-assisted and self-guided evidence-based versions of iCBT-based programs; also contains useful supporting materials for clinicians
Mental Health Online	Online clinic, offering free self-guided and therapist-assisted evidence-based iCBT-based programs for anxiety syndromes (a behavioural activation approach to depression is forthcoming on this site)
MoodGYM	Evidence-based self-help program for depression
Mental Health Foundation of New Zealand	Web site introducing apps, e-therapy and guided self-help programs, including an online CBT-based depression program (GP referral required)
depression.org.nz	New Zealand National Depression Initiative culturally-sensitive site, including an online depression self-management program

iCBT: Internet-delivered cognitive-behavioural therapy; CBT: cognitive-behavioural therapy.

A further challenge of the rapid expansion of digital interventions is that many practicing clinicians were trained at a time when these interventions did not exist. Consequently, applied knowledge of how to direct, support and monitor patients progressing through online offerings is not widespread. As noted in the RANZCP position statement on e-mental health, it is critical that clinicians upskill on this fast-moving space. The Australian Government's eMHPrac (e-mental health in practice, see www.emhprac.org.au) is designed to address this need, and the Australian Commission for Safety and Quality in Health Care is currently developing national standards for digital mental health services (see www.safetyandquality.gov.au/standards/national-safety-and-quality-digital-mental-health-standard).

It is timely to acknowledge increased use of (and government funding for) treatment delivered by telephone or videoconferencing (telehealth) during the period of social isolation associated with COVID-19. It is likely that this trend will continue because telehealth can partly ameliorate regional disparities in access. Telehealth also has convenience benefits for patients and may equalise the power imbalance inherent in patients' travelling to attend physical clinics (see for discussion, Topol, 2015). On the other hand, the telehealth modality is still emerging: Digitally mediated and in-person consultations clearly have contrasting strengths, and new hybrid models of care will soon be subjected to rigorous tests (Smith et al., 2020). In-person consultations would appear to be particularly beneficial, for example, during the initial assessment phase and turning points in illness trajectory.

Digital therapies for major depressive disorder. In the treatment of major depression, online therapies (when delivered

with some human support, such as emails with a coach) can be as effective as face-to-face management and are highly acceptable to patients (Apolinário-Hagen et al., 2018) (see Table 6). As with face-to-face psychological interventions, the majority of work in digital treatment has focused on Internet-delivered CBT (iCBT) and its variants.

A range of evidence suggests that iCBT is as effective as the original face-to-face modality in the treatment of acute MDD. A direct meta-analytic test of the therapeutic equivalence question (Carlbring et al., 2018) found no efficacy difference between Internet-delivered and face-to-face CBT across 20 trials (across all disorders, but specific to depression symptoms in four reviewed studies). Similarly, a network meta-analysis (155 trials, N > 15,000 patients) concluded that delivery format does not moderate the outcomes of CBT for acute depression (Cuijpers et al., 2019a). Cuijpers et al. also highlighted that self-help therapy (whether delivered through the Internet or other modalities) was only superior to care as usual when provided in a guided format (i.e. with some human coaching or support).

The same conclusion has been drawn by separate systematic reviews (Ahern et al., 2018; Andrews et al., 2018; Josephine et al., 2017). The strength of support for iCBT is bolstered further by evidence that trials included in iCBT meta-analyses include severe and complex presentations of depression (see also Bower et al., 2013; Lorenzo-Luaces et al., 2018a) and that effect sizes from controlled trials generalise to everyday practice (Flygare et al., 2020; Staples et al., 2019).

The role of digital interventions in the management of mood disorders. As an evidence-based therapy for major depression that may be as effective as face-to-face psychological treatment for a range of severities, Table 7 outlines some

Table 7. Summary of digital interventions for major depression.

I	Digital interventions for acute MDD should be provided in therapist-guided format
2	CBT delivered via the Internet (iCBT) is as effective as face-to-face psychological treatment for acute MDD
3	Effectiveness of digital intervention does not depend on severity of depression
4	Effectiveness of digital intervention for maintenance treatment of MDD is unclear
5	Patients with more complex presentations (e.g. comorbidities, personality factors), or with marked suicidality require the ongoing involvement of a clinician to support more complex case formulations and monitoring in addition to iCBT
6	Attrition rates have improved significantly over early generation digital treatments (and on some measures are comparable to face to face), but the responsibility for motivation to complete a program falls more heavily on the patient in iCBT than face-to-face

MDD: major depressive disorder; CBT: cognitive-behavioural therapy; iCBT: internet-delivered cognitive-behavioural therapy.

to be ineffective

Clinically, it is important to monitor therapeutic progress and to discuss alternatives when it appears

7

factors for clinicians considering commencing digital interventions for a particular case. Table 8 highlights that digital and face-to-face modalities have different strengths, but on balance, face-to-face consultations are recommended for the initial assessment phase to ensure thorough diagnosis and tailored case formulation.

Recent bipolar guidelines (Yatham et al., 2018) highlight the paucity of data on digital therapies for BD, a point reiterated by a recent review (Dean et al., 2018). One large RCT has found evidence for small-moderate benefits on depression (but not mania) in one of two active arms (that included Psychoeducation and CBT) over control (a peer support forum) (Gliddon et al., 2019). Further research is forthcoming (e.g. Fletcher et al., 2018b), and enthusiasm for digital intervention in BD remains high, because of its acceptability, feasibility and apparent safety even in high risk mood disorder populations (Fletcher et al., 2018a; Leitan et al., 2015), and the fact that world-wide less than half of people on the BD spectrum receive any treatment (Merikangas et al., 2011). The chronobiological interventions described above, in particular, would benefit from digital dissemination because they rely on biobehavioural models that are not widely taught to clinicians. While digital versions of the psychological treatments are yet to be tested, good quality psychoeducation for BD is available online (e.g. www.

Table 8. Strengths and weaknesses of digital, relative to face-to-face intervention.

Strengths	 Accessibility and reduced cost to the individual and society Strong fidelity to evidence-based treatment content Appeals to those wanting anonymity, or unsure of the benefits of psychological intervention Potentially destigmatising
Weaknesses	 Interventions focused on a single problem or diagnosis may overlook issues that would have been identified by a clinician conducting a thorough assessment and more flexible case formulation
	 Significant self-motivation is required to complete a course of treatment Monitoring and tailoring to changing circumstances (life events, risk, functioning) is limited Less appealing to those less acquainted
	with technology (e.g. older adults)

bdwellness.com; www.cci.health.wa.gov.au; www.dbsalliance.org).

A key next step in digital mental health will be development of sophisticated online assessment portals (utilising artificial intelligence to streamline user experience and refine behavioural phenotypes) which would support treatment seeking among those unlikely to seek face-to-face consultation. Research is also beginning to emerge into hybrid psychological treatments that combine the didactic strengths of online delivery (structured, engaging delivery of specific content) with the process strengths of face-to-face consultations (flexible, supportive, embodied engagement) (Erbe et al., 2017).

6.2. Choices

Pharmacotherapy. The pharmacotherapy of mood disorders involves the administration of medications that have diverse molecular structures but overlapping mechanisms of action. Attempts have been made to introduce a more standardised nomenclature, either on the basis of specific pharmacological properties such as receptor binding profiles (Zohar et al., 2015), or on the basis of principal clinical usage; these are yet to be widely adopted. Hence, the MDcpg²⁰²⁰ adopts a pragmatic approach and considers the evidence concerning the actions of new medications, or new evidence of established medications under three broad headings: antidepressants, mood-stabilising agents (MSAs) and second-generation antipsychotics (SGAs, with a range of actions on mood disorders). These groups are not mutually exclusive but instead reflect classes that are clinically recognised (Table 10).

Table 9. Pharmacological treatment based on clinical profile.

Key/prominent symptom(s)	Preferred antidepressant
Anxiety	SNRIs SSRIs
Cognitive difficulties (learning, memory, decision-making)	Duloxetine Vortioxetine
Sleep disturbances (e.g. Insomnia)	Agomelatine Mirtazapine
Fatigue	Bupropion
Pain	Duloxetine TCAs
Melancholia (psychomotor slowing, diurnal mood variation)	TCAs
Psychotic symptoms (mood congruent delusions)	Antipsychotic medication in addition to antidepressants
Atypical symptoms (Increased sleep, increased appetite)	MAOIs

SNRI: serotonin and noradrenaline reuptake inhibitor; SSRI: selective serotonin reuptake inhibitor; TCA: tricyclic antidepressants; MAOI: monoamine oxidase inhibitor.

Antidepressants. Based on their mechanism of action, antidepressants can be divided into more than a dozen different classes (see Table 10). Most antidepressants interact with membrane-bound receptors, and/or reuptake transporters serving monoaminergic neurotransmission, that is, they modulate serotonin, noradrenaline and dopamine. However, a few classes of antidepressants also involve different mechanisms of action, for example, the inhibition of monoamine oxidase, interaction with melatonergic transmission and NMDA glutamatergic receptor blockade. In recent years, relatively few new antidepressants have become available clinically, though a number are in development (see 'Rapidly acting antidepressants' within section 6.2 'Choices').

The side effects of antidepressants determine treatment choice, as much as their efficacy, and like their therapeutic actions are determined by their receptor interactions (see Figure 22). However, clinically, it is useful to consider the principal concerns expressed by patients, namely, sexual dysfunction, weight gain and sedation; these are shown schematically (Figure 23) alongside the antidepressants that are least likely to cause these side effects. It is important to note that these are only indications of likely tolerability and that in individual cases, antidepressants may cause these particular side effects, and many others. Therefore, asking the patients about side effects, and

maintaining vigilance and close monitoring is essential throughout management but especially when initiating medication or modifying dosage (see Figure 24).

Antidepressants are not recommended as monotherapy for acute bipolar depression and are not a first-choice medication; they should only be prescribed in conjunction with MSAs or SGAs. Furthermore, the efficacy of antidepressants in this context is supported by only limited evidence. However, empirically, there is sufficient evidence of benefit to warrant their inclusion as an *Alternative* – hence their listing as part of double or triple therapy (see section 8.2 'Bipolar depression') (Gijsman et al., 2004; Tohen et al., 2003; Vazquez et al., 2011).

Treatment of cognitive difficulties. When cognitive difficulties are identified, the clinical situation needs to be carefully assessed, recognising that the relationship between mood symptoms and cognitive function may be bi-directional. First, residual mood symptoms should be assessed and addressed if possible. Second, determine whether the antidepressant medications are contributing to cognitive impairment and, if necessary, they should be adjusted. For example, reducing the dose of, or switching from, tricyclic antidepressants, reviewing the dose and levels of lithium or reviewing the dose of antipsychotic medication. The issue of co-morbid substance use or medical comorbidity should also be reviewed.

The elderly are more likely to suffer from cognitive side effects of treatment. SSRIs are generally well tolerated and do not appear to have cognitive side effects. Paroxetine has a strong evidence base in old age depression (Reynolds et al., 2006) but is more anticholinergic than other SSRIs and theoretically more likely to cause cognitive difficulties.

Should patients continue to have cognitive difficulties despite optimising pharmacotherapy, then referral for a more detailed neuropsychological assessment is indicated. This may then provide information regarding the domains of cognition that are affected, and help to differentiate between dementia and the effects of a mood disorder, and guide future treatment.

There are currently no well-established cognitive enhancers in mood disorders. There is some positive data regarding erythropoietin in bipolar disorder (Miskowiak et al., 2014) but this is not generally available. There are data suggesting that vortioxetine may be helpful for some aspects of cognitive function in major depression, but the effects are relatively narrow and are related to the treatment of acute depression (McIntyre et al., 2016). Duloxetine, an SNRI, has been shown to have beneficial effects on working memory in elderly depressed patients (Katona et al., 2012), and one trial of modafinil in remitted major depression has been shown to have weak benefit (Kaser et al., 2017).

Given the overlap between cognitive impairment in old age depression and dementia, anti-dementia drugs have been trialled. However, while earlier reports were encouraging,

Table 10. Classes of antidepressants.

CLASS	antidepressants
Selective serotonin reuptake inhibitors (SSRIs)	Escitalopram, citalopram, fluoxetine, fluvoxamine, paroxetine, sertraline
Serotonin-noradrenaline reuptake inhibitors (SNRIs)	Venlafaxine, duloxetine, desvenlafaxine, levomilnacipran, milnacipran
Selective noradrenergic reuptake inhibitors (NRIs)	Reboxetine, atomoxetine, teniloxazine
Noradrenaline-dopamine reuptake inhibitor (NDRI)	Bupropion ^c
Noradrenergic and specific serotonergic antagonist (NASSA)	Mirtazapine ^c , mianserin ^c
Serotonin partial agonist and serotonin reuptake inhibitor (SPARI)	Vilazodone
Serotonin receptor antagonist and serotonin reuptake inhibitor (SARI)	Vortioxetine, ^a nefazodone, trazodone
Serotonin-noradrenaline reuptake inhibitor and serotonin receptor antagonist (SNRISA)	Amoxapine ^c
Noradrenaline reuptake inhibitor with serotonin receptor antagonism (NRISA)	Maprotiline ^c
Tricyclic antidepressants (TCAs)	Amitriptyline, clomipramine, dosulepin, doxepin, imipramine, nortriptyline
Monoamine oxidase inhibitor (MAOIs)	Moclobemide, ^b phenelzine, tranylcypromine
NMDA-glutaminergic receptor blockers	Esketamine, ketamine
Melatonergic agonist and selective serotonergic antagonism	Agomelatine
Atypical antipsychotics with potent 5HT _{2A/2C} receptor blockade	Aripiprazole, brexpiprazole, lurasidone, quetiapine, olanzapine, risperidone
Neurosteroid progesterone analogue and gamma aminobutyric acid (GABA) receptor modulator	Brexanolone

^aAlso referred to as a serotonin modulator.

the largest clinical trial suggests an increased risk of relapse when donepezil is added to antidepressants in depressed elderly patients with cognitive impairment (Reynolds et al., 2011). If, however, it becomes apparent that the patient is suffering from an Alzheimer's or Lewy body type dementia, then the use of cholinesterase inhibitors may be indicated.

A new area of interest is that of cognitive remediation in mood disorders. Functional remediation which includes a cognitive focus has been shown to improve function in euthymic bipolar disorders (Torrent et al., 2013). Interventions with a focus on cognitive training (consisting of computerised tasks and strategy coaching) have shown promise in small randomised controlled trials (Porter et al., 2013) but definitive trials are awaited. More specific treatments include problem-solving therapy for depressed elderly patients with executive dysfunction (Alexopoulos et al., 2011); compared with a comparison treatment, this significantly improved overall functioning over 12 months,


but did not improve cognitive function. Preliminary studies of cognitive rehabilitation in elderly patients who have recovered from depression have produced encouraging results (Morimoto et al., 2012).

Treatment response paradigm. The emergence of newer agents has reignited discussion concerning antidepressant response and, in particular, the delay in response that occurs with conventional antidepressant medications. A new paradigm that has been recently postulated to address this gap is briefly outlined (Malhi et al., 2020e).

In practice, there is a substantial delay, usually a matter of weeks, following the commencement of an antidepressant before there is any significant improvement in depressive symptoms. This delay is a problem for several reasons. First, there is the risk that treatment may be stopped as the individual feels it is not of benefit. Second, if the treatment is not effective, then the underlying illness continues to cause

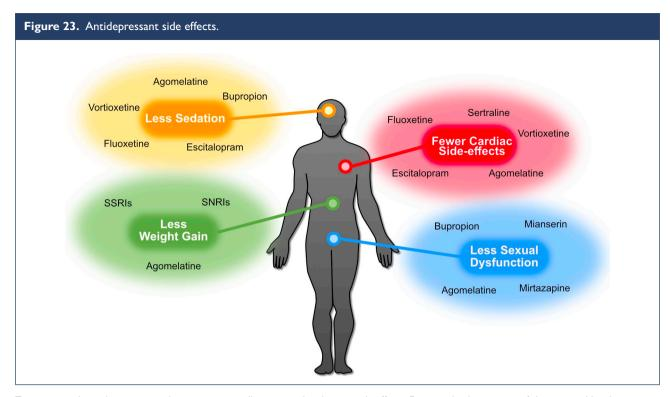
^bReversible.

^cBupropion is unicyclic; mirtazapine, mianserin, maprotiline and amoxapine are tetracyclic.



The key actions of all antidepressants involve presynaptic and postsynaptic receptors and neurotransmitter transporters within monoaminergic neurotransmitter systems (e.g. serotonin, noradrenaline and dopamine). Broadly speaking, antidepressants are thought to increase the concentration of monoamines within the synapse and thereby ultimately facilitate downstream neurotransmission. The precise mechanisms of action are complicated by the fact that pre- and post- synaptic receptors can have facilitatory and inhibitory actions and there is significant crosstalk between neurotransmitter systems. This is important to bear in mind since the 'site of action' refers principally to initial receptor/transporter binding and it is possible that in many instances, the downstream effects of many antidepressants converge. Figure 22 shows the detailed intracellular changes that are thought to occur upon signal transduction and secondary cell signalling within the postsynaptic neuron. This eventually leads to changes in transcription processes within the nucleus that are necessary to develop new enzymes and proteins. It is now thought that the antidepressant effect of most medications acting through these pathways eventuates because of remodelling of neural networks within key regions of the brain and that antidepressants facilitate this through neurogenesis. One region where this likely occurs within the brain is the hippocampus.

5-HT: serotonin; R: receptor; T: transporter; NA: noradrenaline; HI: histamine; DA: dopamine; MAO: monoamine oxidase; mBDNF: mature brain-derived neurotrophic factor; TCAs: tricyclic antidepressants; NDRIs: noradrenaline dopamine reuptake inhibitors; SSRIs: selective serotonin reuptake inhibitors; SNRIs: serotonin-noradrenaline reuptake inhibitors.



Treatment with antidepressant medication is potentially associated with many side effects. Fortunately, the majority of these are mild and transient, but in some instances, side effects can be severe and debilitating. In practice, the key problem with respect to poor antidepressant tolerability is that patients are unlikely to complete a course of antidepressant treatment if they are experiencing significant side effects. The figure shows four groups of common side effects that can limit the use of antidepressants and, alongside each side-effect, the antidepressants least likely to cause these problems are shown in no particular order. It is important to note that these side effects *can* occur with these agents, but are less likely to occur as compared to other antidepressants.

impairment and is associated with ongoing risks such as the possibility of self-harm or suicide.

A pragmatic approach to speed up the action of antidepressants, or bridge the delay in antidepressant response, is to prescribe additional agents thought to accelerate the process of recovery. It is important to note, however, that this is theoretical and that there is little evidence both to support and indeed inform such strategies, which may in some instances cause severe adverse effects.

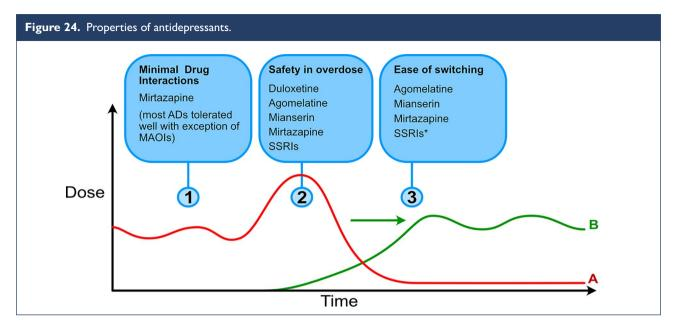
Drawing on collective clinical experience, we have outlined an approach that may be useful for framing considerations in relation to this delay in antidepressant effect. This *Windows of Antidepressant Response Paradigm* (WARP) has been illustrated in Figure 25 and is explained in more detail in the accompanying legend.

An additional reason for including this paradigm is the development of agents that may have potential to fulfil such functions. It is important to note however, that as yet, there is no specific evidence to support specific medications and that this guidance has been provided primarily to inform and raise awareness. Specifically, it does not extend to making any particular recommendations regarding particular agents. Nevertheless, in real-world practice, doctors often utilise medications such as those with anxiolytic or sedating properties (e.g. second-generation antipsychotics,

benzodiazepines) to achieve prompt relief from some of the more troubling symptoms (such as agitation) that patients with depression may be experiencing while waiting for the underlying antidepressant to take effect. And while this may be facilitatory in the short term, it is an approach that is risk-laden because of the likelihood of persisting with these medications, which in the case of benzodiazepines can lead to dependence. Finally, it should also be noted that agents such as esketamine and brexanolone are not indicated for rapid response per se, and nor is there sufficient evidence as yet for their use in this manner; hence, they are not included in the main recommendations in these guidelines, regarding the management of mood disorders.

Rapidly acting antidepressants. Most currently available antidepressants take time to produce a clinically significant response. Faster onset of action is clearly desirable, particularly in severe or high-risk cases. However, no currently established antidepressant agent has consistently shown a faster onset of action. But recently, two new agents appear to show that a more rapid antidepressant action may be possible.

The first agent is esketamine – the s-enantiomer of ketamine. It is a novel antidepressant that has recently been granted an indication in the United States for adjunctive use in the treatment of 'resistant' depression by the FDA, and in



The schematic shows a number of key issues that are important to consider to ensure safe prescribing and minimise important adverse effects. (1) Some patients may already be on medications or will require additional medications, and therefore drug interactions need to be taken into account, the agents listed (see 1) have minimal drug interactions. (2) Patients with depression have a risk of suicide, especially early in treatment. The antidepressants shown are relatively safer^a if taken in overdose (see 2). (3) When initiating an antidepressant, it may be necessary to switch to a different agent (drug A to drug B) because the initial agent lacks efficacy. Therefore, choosing a medication that is easy to switch from is an important consideration.

*Note: paroxetine (a SSRI) has significant withdrawal symptoms and fluoxetine has a long half-life.

^aNote: relatively safer in comparison to older antidepressants such as tricyclic antidepressants (TCAs).

Europe by the EMA. However, upon initial assessment by NICE, in the United Kingdom, funding for the administration of esketamine under the NHS was not approved immediately because of concerns regarding benefit and cost.

The second agent is brexanolone, a potent positive allosteric modulator of synaptic and extrasynaptic GABA receptors (Kanes et al., 2017), that has to be administered by intravenous infusion,⁵ which has been approved for the treatment of postpartum depression in the United States.

Ketamine. Ketamine has been available as an anesthetic agent for more than half a century and in addition to its use in humans, is used widely in veterinary practice. It has also been used for the management of chronic pain in humans for over 30 years but has gained notoriety because of recreational use.

In anesthetic doses ketamine has been associated with neuropsychiatric complications such as hallucinations and dissociation, and it lends itself to abuse because of its euphoric and hallucinogenic actions. Pharmacologically, ketamine is referred to as a 'pharmacologist's nightmare' because of its numerous receptor interactions and complex mechanism of action. However, it primarily acts as a competitive antagonist at the NMDA glutamatergic receptor, and its effects at opioid receptors may contribute to its mood elevating effects (Williams et al., 2018).

The antidepressant effects of subanaesthetic intravenous doses of ketamine were first demonstrated in open and then placebo-controlled trials over a decade ago (Berman et al., 2000). Ketamine showed a reduction in mood symptoms in a proportion of subjects with treatment-resistant depression

(see section 9. 'Response to treatment') observable within 6-12 hours. This effect generally lasted less than a week following a single dose. Subsequent evidence has emerged showing a similar pattern of response in smaller studies in subjects with refractory bipolar depression (Zarate et al., 2012). This use of low-dose ketamine is associated with transient side effects (1-2 hours) including dizziness, blurred vision, headache, nausea or vomiting, dry mouth, poor coordination, difficulties in concentration and restlessness and occasionally transient elevation in blood pressure and heart rate (Zarate et al., 2006). The practical limitations of intravenous use and concerns over the risks of ongoing abuse have limited its widespread utilisation, although considerable off label use of various formulations of ketamine has subsequently occurred (Malhi et al., 2016a). Currently no form of ketamine has regulatory approval for the treatment of Major depression in Australia or New Zealand.

Esketamine. More recent research has focused on the clinical development of an intranasal formulation of esketamine, a racemic isomer of ketamine which may have more potent affinity for the NMDA receptor. In some studies, esketamine has shown a sustained (beyond 1 month) pattern of response in subjects with treatment-resistant depression, and maintenance of the acute response has been achieved with repeated administration (Daly et al., 2018; Popova et al., 2019; Zheng et al., 2020a). A placebo-controlled relapse prevention trial has also demonstrated prevention of depressive relapse after acute treatment (Daly et al., 2019). However, the clinical validity and significance of these

short, and longer term data together with ongoing uncertainty around the issues of abuse potential is still a matter of pointed debate (Horowitz and Moncrieff, 2020; Kryst et al., 2020; Mahase, 2020; Schatzberg, 2014; Sial et al., 2020). The trials of esketamine showed a similar pattern of side effects to those of ketamine including transient post dose hypertension and dissociation in a proportion of subjects. Esketamine has been licensed for use in treatment-resistant depression (see section 9.3 'Difficult-to-treat depression (DTD) and treatment-resistant depression (TRD)') by the FDA with a requirement that patients require a minimum of 2 hours post dose monitoring in a clinically supervised setting to assist in the management of side effects. This is appropriate given the above safety concerns.

Currently there is no specific data directly comparing the relative efficacy and tolerability of intravenous or other formulations of ketamine to each other or to esketamine. It is also noteworthy that the majority of the available esketamine data stems largely from industry sponsored trials.

One frequently reported anecdotal observation from early trials of intravenous ketamine was a specific benefit for suicidality. This possible benefit was examined in 2 recent randomised controlled trials comparing the benefits of esketamine or placebo added to new antidepressant therapy in inpatients with severe major depression with suicidal intent (Fu et al., 2019a; Ionescu et al., 2019). There were no differences between esketamine and placebo groups in terms of a reduction in suicide risk, which was observed in all groups; and a more recent small sample size (n = 68) RCT suggests some benefit to suicidal ideation measures (Canuso et al., 2019). Hence, further studies are needed.

Neurosteroids. Molecules termed neurosteroids are also under investigation for potential rapid antidepressant effect; these include a group of synthetic progesterone analogues with potential central actions as modulators of the GABA receptor in addition to potentially relevant actions at central gonadotrophin receptors. These actions have led to the early investigation of their use in major depression and more specifically major depression occurring in either the postpartum or perimenopause periods. The first of these agents to achieve FDA approval is brexanolone which has randomised controlled trial evidence in the treatment of severe postpartum depression (Meltzer-Brody et al., 2018). However, currently brexanolone is only available as a prolonged (60 hours) intravenous infusion and this, along with its prohibitive cost, limits its clinical utility. A number of other compounds in this class are currently under investigation but are not yet sufficiently developed for clinical use.

Mood-stabilising agents. The term mood stabiliser, although intuitively appealing and clinically meaningful, is somewhat confusing as no medications have an indication as a mood-stabilising agent (MSA) (Goodwin and Malhi, 2007; Malhi et al., 2018b). In recent years, attempts have been made to operationalise the definition of MSAs and various criteria

have been proposed. However, none are as yet widely adopted. Clinically, the key actions of an agent that qualify it as a useful mood stabiliser, are its effects at both ends of the mood spectrum, namely depression and mania, and its ability to maintain euthymia by preventing future mood instability. Prophylaxis is essential to the definition and clinical utility of a MSA. With these factors in mind, the most effective MSAs are lithium and the anticonvulsant, valproate, though the anticonvulsant lamotrigine is also included alongside these two because it is not an SGA (the other 'class' that putatively has mood stabilising properties). Lithium remains the most effective MSA, with further evidence supporting its use in mood disorders as monotherapy and as an adjunct (Malhi et al., 2017c; Nolen et al., 2019). It is also preferable because of its additional anti-suicidal and neuroprotective properties, although it can be a little more complicated to manage and can on occasion be problematic with respect to tolerability (Malhi et al., 2012; Nederlof et al., 2019).

In the management of bipolar depression, the mood stabilisers lithium and valproate have been positioned as monotherapy *Choices* even though evidence for their efficacy in the treatment of acute bipolar depression is not as robust as other agents such as quetiapine (Young et al., 2010).

Regarding lithium, there is abundant empirical evidence for its efficacy in bipolar depression, added to which it is a potent anti-manic agent and arguably the best prophylactic agent (Malhi et al., 2017b). Given that long-term tolerability is a key consideration, even when managing an acute episode of illness, lithium is granted primacy (Malhi et al., 2020a). In addition, it is important to note that in many instances the lack of efficacy of lithium is partly because a 'lithium-responsive' patient has not been adequately identified. The key feature of a lithium-responder is the pattern of the illness in which the mood episodes are discrete and recurrent, and in the periods between episodes, patients achieve full remission. This classic episodic pattern of illness involving recurrent, recognisable mood episodes separated by periods of complete symptom-free remission indicates the likelihood of a good response to lithium. In addition, lithium is likely to be more effective in severe mania, and in patients with a family history of a classic bipolar disorder (Alda, 2017) and in the absence of comorbidity. For guidance regarding how to prescribe and monitor lithium, see The Lithiumeter, (Malhi et al., 2016b). In addition to having mood stabilising properties, lithium is also used to augment the action of conventional antidepressants, especially in instances of partial response (see section 9. 'Response to treatment' and Box 16).

Unlike lithium, there is little evidence for the use of valproate in the treatment of major depression. However, while the evidence regarding its use in the treatment of acute bipolar depression is modest it features as a *Choice* indication alongside lithium. This is because, like lithium, valproate has efficacy in mania in addition to which, empirically it has been shown to be effective for maintenance and prophylaxis with a possible reduction in depressive symptoms long term

(Bowden et al., 2000). The trials supporting the use of valproate for acute bipolar depression are few, but all show benefit in favour of valproate as compared to placebo (Bond et al., 2010; Davis et al., 2005; Ghaemi et al., 2007; Muzina et al., 2011). It is important to note that valproate is not recommended for use among women of childbearing age because of its high rate of teratogenicity, polycystic ovarian syndrome risk, and its potential to lead to developmental problems in offspring.

Lamotrigine has the converse problem to that of lithium and valproate. A meta-analysis of a number of double-blind placebo-controlled trials of acute bipolar depression indicate that it has efficacy (Geddes et al., 2009), even though the individual trials fail to separate consistently from placebo. This is possibly because of methodological issues such as the need for slow titration of lamotrigine and the overall short duration of some of its efficacy trials. Because of these factors, effective doses in these RCTs were possibly only achieved towards the conclusion of studies, in other words for a relatively short period of time. Additional support for lamotrigine as a *Choice* indication for acute bipolar depression comes from its use as an adjunct to lithium (Van Der Loos et al., 2009) and quetiapine (Geddes et al., 2016), respectively, compared to placebo adjunctive therapy, in which lamotrigine produced a significant benefit. However, unlike lithium and valproate, lamotrigine has only demonstrated antimanic actions in a pooled analysis of two RCTs (Goodwin et al., 2004) and is probably less effective than these agents long-term for maintenance and prophylaxis of mania. Nevertheless, given its effectiveness in treating bipolar depression and in particular because of its tolerability, it is a justified monotherapy Choice.

Second-generation antipsychotics (SGAs). The second-generation antipsychotics (SGAs), also known as atypical antipsychotics, are weak D2 receptor antagonists but potent blockers of $\rm SHT_{2A/2c}$ receptors. They are also $\rm SHT_{1A}$ receptor partial agonists. Clinically, SGAs such as lurasidone, quetiapine and olanzapine may be used either as monotherapy or adjunctively in the treatment of major depression and comparatively new agents such as aripiprazole and brexpiprazole have formal indications for adjunctive treatment of major depression.

In the treatment of acute bipolar depression, the *Choice* SGAs include quetiapine, lurasidone and cariprazine, as there is randomised controlled trial evidence for each of these (Calabrese et al., 2005; Durgam et al., 2016; Loebel et al., 2014). However, it is important to note that a number of the trials have significant methodological issues that moderate the strength of the evidence. On the basis of empirical evidence, lurasidone may be best suited as the *Choice* SGA, especially as it also has evidence when used in combination with other agents. In comparison to MSAs, the SGAs are generally 'second *Choice*' because of their poorer tolerability longer term.

Nutritional supplements

Probiotics. The use of probiotic supplements to alter the gut microbiome has gained attention in recent years. There is emerging support for the benefits of these supplements in the management of depressive disorders (Huang et al., 2016), but further research is necessary to confirm and clarify their clinical utility, effect sizes and optimal probiotic formulations (Goh et al., 2019).

Methylfolate. The use of methylfolate in the management of mood disorders may be beneficial, especially when patients have polymorphisms of the methylene tetrahydrofolate reductase gene (MTHFR), which result in less efficient conversion of folate to methylfolate (its active metabolite) in the single carbon cycle (Zheng et al., 2020b). The evidence for the benefits of such supplements has received mixed empirical support (Young et al., 2019; Zheng et al., 2020b). MTHFR polymorphisms can now be determined by genetic analysis and may help target patients where methylfolate containing supplements may have clinical utility (Dartois et al., 2019).

Omega-3 fatty acids. The evidence for beneficial effects from Omega-3 polyunsaturated fatty acid supplements containing eicosapentaenoic acid (EPA) in depressive disorders has empirical backing (Deacon et al., 2017; Liao et al., 2019). However, the optimal proportion of EPA is yet to be determined, and quality assurance of available products remains problematic (Heller et al., 2019). It is notable that EPA composing over 60% of the supplement is the only formulation that appears to be effective (Dartois et al., 2019).

Hypericum perforatum. Hypericum perforatum (St John's Wort) continues to appear helpful in the management of both unipolar and bipolar depressive disorders. However, the benefits have only been confirmed for depression of mild to moderate severity and interactions with other medications can be significant (e.g. serotonin syndrome with serotonergic compounds) as can the risk of precipitating mania in patients with bipolar disorder. Given the availability of low-cost pharmaceutical grade SSRIs, there is little case for use of Hypericum perforatum in the contemporary era.

S-adenosylmethionine. The benefits of S-adenosylmethionine in the management of depressive disorders have not been confirmed by further investigations (Sarris et al., 2020; Targum et al., 2018).

Cannabidiol. There has been increased interest in cannabinoids, in particular cannabidiol (medical marijuana), in the treatment of specific forms of epilepsy, chronic pain, nausea and vomiting (Whiting et al., 2015) and there is interest in its potential use for psychiatric disorders (Premoli et al., 2019). The RANZCP has produced a clinical memorandum to provide information for psychiatrists about the therapeutic use of medical cannabis (www.ranzcp.

Box 16. Lithium.

In the management of mood disorders, lithium has a special role (Álvarez et al., 2019; Malhi et al., 2020d). It is the only agent that is specific to the treatment of an illness, namely, bipolar disorder, formerly known as manic depressive illness (Malhi et al., 2020a). However, it is important to note that bipolar disorder, as described in the modern day, is not the same as manic depressive illness, and lithium specificity is more attuned to recurrent depressive disorders and those that have clear episodes with periods of remission. In recent years, the use of lithium has declined, despite new evidence supporting its efficacy and overall effectiveness in the management of mood disorders and the discovery of significant additional benefits such as the prevention of suicide and direct neuroprotective effects. This is largely attributed to a lack of marketing, as compared to newer agents, and misconceptions regarding its tolerability and difficulties in prescription. However, as has been described elsewhere, lithium is relatively easy to prescribe and manage long term and its side effects have been exaggerated (Malhi et al., 2017c). It remains an important molecule for the treatment of mood disorders and hence why it features strongly throughout these guidelines taking pole position in many of the recommendations. Its therapeutic window is readily achieved because its plasma levels can be monitored, and this should be considered a benefit as opposed to a hindrance, and provided its levels are monitored carefully and unnecessary peaks are avoided, its toxicity long term can be limited (Malhi et al., 2011, 2016b). However, lithium does have side effects, particularly involving thyroid and renal function, and can cause acute side effects, such as tremor, change in taste and a flare up of psoriasis. In most cases these are transient. To avoid side effects, the lowest dose necessary should be prescribed and plasma levels can be tailored according to whether it is being used to treat depression, mania or to provide long-term mood stability and prophylaxis. Lithium is mainly used in the treatment of bipolar disorder but is also effective as an augmentation strategy in the treatment of depression. Underscoring once again its versatility, it can be combined with all antidepressants and in addition to having an independent antidepressant effect, it acts synergistically, augmenting the effects of other medications (Malhi et al., 2017d).

org/files/resources/college_statements/clinical_memoranda/cm-medical-use-of-cannabinoids.aspx). Since its use has become more widespread, it is being used to treat depression (Corroon and Phillips, 2018), however, as shown in recent systematic reviews (Bonaccorso et al., 2019; Pinto et al., 2019), there is a lack of evidence for its efficacy in the treatment of depression. The effectiveness of cannabidiol for treatment of mania has been examined in case reports that concluded it was not effective in reducing manic symptoms but that it did not cause harm (Zuardi et al., 2008).

It should be emphasised that there are risks of harm from the effects of street marijuana, especially with high levels of Δ -9-tetrahydocannabidiol (THC), with the risk of inducing relapse in patients with bipolar disorder or worsening depression (see Table 11).

6.3. Alternatives

Physical treatments

ECT. Recently published studies and reviews have continued to support the efficacy and safety of ECT which remains the most effective form of neurostimulation for the treatment of severe and psychotic depression. Detailed guidelines for ECT practice have recently been published by the RANZCP (Weiss et al., 2019). In addition, clinical practice recommendations for maintenance ECT have been published by an Australian consensus workshop (Gill and Kellner, 2019). Both of these documents are based on a combination of evidence and consensus opinion and are valuable references for those administering ECT.

In general, the current recommendations for the use of ECT in the management of mood disorders have not altered substantially from the previous guidelines (Malhi et al., 2015). However, important information relevant to

clinical practice has been published in the past 5 years and this is briefly summarised below, together with updated recommendations (see Recommendation Box 1).

Depression. ECT continues to be recommended as first line treatment for severe depression when a rapid response is necessary, such as when a patient is at risk from suicide, malnutrition or dehydration and for psychotic depression and catatonia (Dessens et al., 2016; Luchini et al., 2015), or where there are high levels of distress or there is a past history of good response. More commonly, it is recommended for depression that has failed to respond to combined pharmacological and psychological management. The use of ECT in this situation should be based on the assessment of the individual patient's circumstances, including the degree of impairment, severity of symptoms, the adequacy of prior treatment and the duration of illness. Where indicated (see Table 12) it can be recommended after one treatment failure, but for most cases of treatment resistance (non-response) it should be considered after two failures (Rasmussen, 2019). A recent cost-effectiveness evaluation of ECT (Ross, 2018) concluded that third line ECT, after two failures of treatment, is the optimal strategy (for a more detailed discussion of responsivity, TRD and DTD; see section 9, 'Response to treatment').

Bipolar disorder. ECT is effective for bipolar depression. It may produce a more rapid response than in unipolar depression (Agarkar et al., 2018; Bahji et al., 2019) and may be more effective than pharmacological treatment (Schoeyen et al., 2014). Care should be taken to monitor and manage the risk of ECT-induced mania. Mania also responds to ECT and is recommended when pharmacological management is unsuccessful (Perugi et al., 2017; Weiner and Reti, 2017; Wong et al., 2019). ECT is also

Table 11. Supplements in depression.

Supplement	Comments	Level
Methylfolate	Methylfolate supplements are valuable in managing depression when specific polymorphisms of MTHFR gene are present.	П
Omega-3 fatty acids	EPA rich ($>$ 60%) omega-3 fatty acid supplements may be helpful in managing depression, but quality and EPA composition of supplements is an impediment.	II
Hypericum perforatum	Hypericum perforatum (St John's Wort) does appear to be helpful in some patients with depressive disorders but there are risks with some medication combinations; mania may be precipitated, and the dose is difficult to define. SSRI pharmaceutical agents are recommended instead.	III
S-adenosylmethionine	There is insufficient evidence to recommend the use of S-adenosylmethionine (SAM-e) in the management of depression.	IV
Cannabidiol	There is insufficient evidence to recommend the use of cannabinoids in the management of mood disorders.	IV

MTHFR: methylene tetrahydrofolate reductase gene; EPA: eicosapentaenoic acid; SSRI: selective serotonin reuptake inhibitor.

Table 12. Indications for ECT in mood disorders.

First-line treatment	Severe melancholic depression, especially when the patient may not want to eat or drink because of depression. Imminent risk of suicide Severe levels of distress Psychotic depression Catatonia Previously responded to ECT Patient preference (chooses to have ECT)
Second-line treatment	Patients who fail to respond to one or more adequate courses of medication, preferably including a TCA or MAOI if appropriate

ECT: electroconvulsive therapy; TCA: tricyclic antidepressants; MAOI: monoamine oxidase inhibitor.

indicated for bipolar mixed states unresponsive to pharmacological management (Medda et al., 2015; Perugi et al., 2017), but maintenance ECT as a 'mood stabiliser' has not been studied sufficiently, although there is evidence that it can be effective in reducing episodes and the frequency of hospitalisation (Santos Pina et al., 2016).

Despite some recent research recalibrating the risks associated with ECT in terms of cognitive side effects, the risk of ECT-related cognitive impairment remains a potential limiting factor for ECT practice. The decision to offer ECT to patients must only be made after careful consideration of the potential adverse effects on cognition and its consequences for the individual patient, including any possible effects on psychosocial and occupational functioning. The aim should be to achieve a balance between efficacy

and side effects by selecting the treatment parameters that are most appropriate to the individual patient and the illness characteristics. Patients and family, where appropriate, should be fully informed about the potential benefits to be expected, as well as the potential adverse effects, including the possible effects on memory and the low risk of long-term retrograde memory impairment. The cognitive status of patients undergoing ECT should be monitored during and after a course of treatment, using an appropriate measuring instrument.

Safety of ECT. A recent systematic review of the mortality associated with ECT (Tørring et al., 2017) found that in studies published from 2001 there was one ECT-related death reported in a total of 414,747 treatments. It concluded that death caused by ECT is an extremely rare event.

ECT and cognitive effects. Despite improvements in ECT administration, including the introduction of ultra-brief pulse width unilateral ECT, bifrontal placement and refinements in anaesthetic technique, the risk of some degree of ECT-related cognitive impairment remains a concern.

Memory. The available data indicate that the majority of negative cognitive effects, including anterograde memory impairment, are short-lived and reversible and that shortly following ECT many cognitive functions are improved compared with baseline function because of the negative impact on cognition of the untreated illness (Andrade et al., 2016; McClintock et al., 2014; Semkovska and McLoughlin, 2010). However, although still debated, there are concerns about the long-term effects of ECT on retrograde memory, particularly autobiographical memory (Andrade et al., 2016; Fraser et al., 2008; Sackeim et al., 2007). Adverse cognitive changes are more common with bitemporal placement compared to unilateral, higher doses, greater numbers of treatments and with three times weekly

treatment compared to twice weekly (Semkovska et al., 2016; UK ECT Review Group, 2003).

Confusion. While the effects on memory are of most concern to patients, impairment in other cognitive domains can occur. A brief period of post-ECT disorientation is common and rarely this can persist as a confusional state (delirium) which may last hours or exceptionally, days. While self-limiting, such prolonged confusion can be distressing to patients and their families.

Other cognitive effects. Other cognitive domains that can be affected include executive functioning, processing speed, verbal fluency, attention and spatial orientation, all of which have been shown to rapidly resolve after the end of a course of ECT (Andrade et al., 2016; Semkovska and McLoughlin, 2010).

ECT in special populations

The elderly. A systematic review and recent studies of ECT-related cognitive impairment in the elderly (Kumar et al., 2016; Lisanby et al., 2020; Obbels et al., 2019) suggest that ECT does not cause significant impairment as measured by a commonly used cognitive screening test (MMSE), and that with ultra-brief pulse right unilateral ECT there are few adverse effects. However, there may be an adverse effect on autobiographical memory in some patients (Lisanby et al., 2020).

Although clinical experience supports the efficacy of ECT in the elderly, controlled data in this age group remain sparse. More recent literature, however, provides strong support for its use in acute depression and as maintenance treatment (Geduldig and Kellner, 2016; Kellner et al., 2016a, 2016b). A recent review of ECT in the elderly (Meyer et al., 2018) concluded that it was a safe and effective treatment in this age group, that the cognitive side effects are transient, and that it does not worsen dementia.

Children and adolescents. The use of ECT in depressed adolescents has been, and remains, controversial, with some jurisdictions banning ECT in this age group. However, available data support the efficacy and safety of ECT in adolescents and young adults (Weiner and Reti, 2017). The RANZCP guidelines for ECT (Weiss et al., 2019) recommend that ECT should be available to treat adolescents. Three recent retrospective studies examined the outcomes of a total of 304 adolescents who were treated with ECT for a range of psychiatric disorders (Benson et al., 2019; Karayağmurlu et al., 2020; Maoz et al., 2018) and found ECT to be safe and effective for mood disorders, schizophrenia and catatonia. However, adolescents and young adults may have a slower response to ECT and may require more treatments (>12 applications of ECT) than older patients and are also at more risk of prolonged seizures (Maoz et al., 2018).

ECT and depression with comorbid personality disorder. It has been recognised that patients with borderline personality syndrome and comorbid depression are less likely to respond to ECT and have a higher relapse rate than those without personality disorder (Rasmussen, 2015a). The use of ECT in these patients has therefore been questioned. However, a recent prospective study comparing outcomes of 29 depressed borderline patients with 108 non-borderline patients treated with ECT found equal efficacy between the two (Lee et al., 2019). Although a challenging group to assess and manage, a diagnosis of borderline personality disorder should not preclude ECT as a treatment for comorbid depression.

ECT and pregnancy. There have been five systematic reviews of the safety of ECT in pregnancy since 2015 (Calaway et al., 2016; Coshal et al., 2019; Leiknes et al., 2015; Sinha et al., 2017; Spodniakova et al., 2015), with Calaway et al, focusing on the safety of ECT in the first trimester. These overlapping reviews examined several hundred case reports and concluded that ECT in pregnancy was relatively safe. The review by Leiknes et al. (2015), was more cautious, concluding that the risks were significant and that ECT should only be used as a last resort in pregnant women. However, in this review, they included all adverse outcomes, some of which could not be considered to be a consequence of the ECT. The most common adverse effects that have been identified include transient foetal bradycardia, uterine contractions (due to oxytocin release) and transient maternal hypertension. Less common or rare events include mild vaginal bleeding, premature labour and one report of maternal status epilepticus with foetal death (Balki et al., 2006).

Although the use of electroconvulsive therapy to treat severe psychiatric illness in pregnant women remains controversial, the available evidence indicates that it is a safe and effective treatment (Ward et al., 2018; Weiss et al., 2019), and should be considered for women with severe psychiatric disorders where *Alternative* treatments have not been effective or when there are high risks associated with the disorder. The reported low risk of adverse foetal effects need to be balanced against the adverse effects of untreated maternal illness on both mother and foetus, such as prematurity, low birth weight, pre-eclampsia, drug and alcohol abuse, psychosis, suicide and impairment of maternal-infant bonding.

During the second and third trimester ECT should only be given in an appropriate setting where obstetric care and foetal monitoring are available. Close liaison between psychiatrist, obstetrician and anaesthetist is essential to assessment and management. The patient and partner should be fully informed of the potential risks and benefits of both ECT and alternative treatments. Obstetric unit staff need education and counselling about ECT in pregnancy to ensure that they are supportive of the patient.

Maintenance post-ECT. In order to prevent the recognised high rates of relapse and recurrence following a successful course of ECT, some form of maintenance treatment is required. The strategies that have been shown to be effective are maintenance ECT, pharmacological maintenance with an antidepressant and/or lithium, and the combination of both ECT and medication (Weiner and Reti, 2017). Of these strategies the combination of maintenance ECT and medication appears to be more effective than medication alone (Kellner et al., 2016a). Maintenance ECT has not been shown to worsen cognitive function over time (Kirov et al., 2016; Weiner and Reti, 2017).

Consensus based recommendations for relapse/recurrence prevention post-ECT have recently been made by an Australian expert group (Gill and Kellner, 2019). The group recommends post-ECT maintenance to consist of antidepressant medication +/- lithium for at least 12–24 months. This will often be accompanied by a maintenance ECT program which should be carefully monitored to prevent it being unnecessarily prolonged.

Lithium. There is increasing interest in the role of lithium to prevent suicide as well as maintain wellness post-ECT (Rasmussen, 2015b). A large Swedish cohort register-based study of over 7000 patients treated with ECT for unipolar depression (Brus et al., 2019) demonstrated that at 12 months post-ECT there were no suicides among those patients who had been treated with lithium compared to 56 suicides in the non-lithium group. The readmission rate for the lithium group was significantly lower than the non-lithium group. These findings suggest an important role for lithium as part of maintenance therapy following ECT.

Repetitive transcranial magnetic stimulation (rTMS)

Recently, the RANZCP has developed guidelines for the administration of rTMS, (see RANZCP Professional Practice Guideline 16 November 2018⁶), however, there are considerable financial and time costs associated with the administration of rTMS, and so comparisons of rTMS with *Alternative* strategies such as antidepressant switch or augmentation are important in determining whether rTMS is appropriate at an early stage of treatment (see Recommendation Box 1). Data comparing rTMS to other interventions (e.g. medication, psychological intervention and ECT) is limited (Benadhira et al., 2017; Needs et al., 2019; Sehatzadeh et al., 2019; Trevizol et al., 2020). For example, after a mean of between 2.2 and 2.7 failed antidepressant trials, there is no difference between a switch to venlafaxine compared with rTMS (Brunelin et al., 2014). This means that Level I data is absent regarding the stage at which rTMS should be used and given the comparative convenience and accessibility of pharmacotherapy our recommendation is that pharmacotherapy Choices should ideally include antidepressants from putatively different classes (e.g. SSRIs, SNRIs, TCAs and MAOIs) and, where appropriate, each antidepressant should

be suitably optimised through use of therapeutic dosing (e.g. increasing dose) and augmentation (provided there has been a response to the antidepressant). This sequence should be considered for every antidepressant trialled and typically several courses of antidepressants may be necessary to achieve full functional recovery and that such pharmacotherapeutic optimisation should occur prior to considering rTMS. However, several recent systematic reviews and meta-analyses of randomised controlled trials, including sham-controlled, provide modest evidence for the efficacy of rTMS in the treatment of unipolar and bipolar depression that has failed to respond adequate pharmacological management (Berlim et al., 2014; Brunoni et al., 2017; Garnaat et al., 2018; Hovington et al., 2013; Kedzior et al., 2015; McClintock et al., 2018; Milev et al., 2016; Mutz et al., 2018, 2019; Perera et al., 2016). And on the basis of this, in many countries, rTMS is regarded as an appropriate treatment for depression that has failed to respond to adequate antidepressant treatment (McClintock et al., 2018; Milev et al., 2016).

Efficacy of rTMS in depression. The interpretation of the results of meta-analyses and systemic reviews of rTMS for the treatment of depression is made complex by the considerable variation in methodology between studies and the various ways of analysis and presentation of results. Many randomised controlled studies have been underpowered and studies have varied in the target population studied (unipolar, bipolar); medication status and degree of treatment resistance; quality of the sham condition; and the total number of treatments given (Garnaat et al., 2018). Additionally, there is considerable variability in treatment parameters, such as site and frequency of stimulation, numbers of stimuli delivered and the type of stimulation employed.

Most studies have examined the efficacy of high-frequency stimulation of the left dorsolateral prefrontal cortex (LDLPFC) with a smaller number studying low-frequency stimulation of the right DLPFC, with systematic reviews showing equal efficacy between these two forms of treatment (Brunoni et al., 2017; Milev et al., 2016).

Virtually all RCTs reviewed systematically or by meta-analysis have been conducted on treatment resistant subjects who have failed one or more adequate antidepressant courses. To date, there have been no controlled trials of rTMS monotherapy in a treatment-naïve, non-resistant depressed population (Kiebs et al., 2019). Early studies employed a relatively short course of treatment (5–10 sessions) compared with 20–30 sessions in later studies. There is sham-controlled evidence that longer courses of treatment have greater efficacy (Teng et al., 2017).

Different meta-analyses of sham-controlled studies report results differently. Efficacy has been reported as response (a 50% reduction of depression rating scale score) and remission (MADRS < 10 or HAMD-17 < 7) rates (with many reporting only response rates); as odds ratios;

effect sizes; number needed to treat (NNT) or as weighted mean difference in depression rating scale scores. Reported response rates from RCTs have ranged up to 50%, and remission rates up to 35% (Perera et al., 2016; Rostami et al., 2017; Sehatzadeh et al., 2019; Taylor et al., 2017). Odds ratios reported for response range from 3.3 to 3.75 and for remission from 2.51 to 3.3 (Berlim et al., 2014; Brunoni et al., 2017; Mutz et al., 2018, 2019). Effect sizes for rTMS over sham range from small (0.33) to moderate (0.6) (Health Quality Ontario, 2016; Kedzior et al., 2015; Slotema et al., 2010; Taylor et al., 2017). Numbers needed to treat (NNT) for a response range from 6 to 10 and for remission from 8 to 10 (Berlim et al., 2014; Health Quality Ontario, 2016).

A recent systematic review and meta-analysis of randomised sham-controlled trials of high-frequency left DLPFC rTMS for depression that had failed at least one adequate course of antidepressant (Health Quality Ontario, 2016) reported response and remission rates of 25.1% and 17.4%, respectively, compared to response and remission rates of sham treatment of 12.3% and 6.7%. The effect size for response or remission was small at 0.33, with NNT of 10 for both. The weighted mean difference in end-point depression scores between rTMS and sham was reported as statistically significant, but small, and did not meet prespecified criteria for clinical significance.

Naturalistic ('real-world') effectiveness studies report similar or higher rates of response and remission. A recent naturalistic multicentre study (Taylor et al., 2017) used three different assessments, QIDS-SR, PHQ-9 and CGI, to measure response and remission. The QIDS-SR showed response and remission rates of 29.4% and 5.9%, respectively, while the corresponding rates for the PHQ-9 were 39.2% and 15.7% and for the CGI were 50.9% and 17.9%. An earlier multicentre naturalistic study (Carpenter et al., 2012) showed response and remission rates of 58% and 37.1%, respectively (using CGI).

To summarise, systematic reviews and meta-analyses of sham-controlled studies of rTMS for depression show statistical superiority of active treatment over sham. However, the clinical significance of this difference has been questioned (Health Quality Ontario, 2016), and overall, greater efficacy is reported for high-frequency left DLPFC and low-frequency right DLPFC stimulation, and for longer treatment courses using higher numbers of stimuli per session.

Predictors of response. Studies exploring potential predictors of response have yielded inconclusive and inconsistent results (McClintock et al., 2018). Some clinical and demographic variables can impact on response but there is insufficient evidence for reliable predictors (Fitzgerald et al., 2016). Some studies suggest rTMS is less effective in older than younger patients (Beuzon et al., 2017; Kar, 2019; Rostami et al., 2017) while others find no age effect (Fitzgerald et al., 2016) or a non-linear effect (Trevizol

et al., 2020). Illness related factors that have some positive predictive value include less severe depression, shorter duration of episode, recurrent rather than single episode depression, a predominance of cognitive/affective symptoms over somatic symptoms and previous response to rTMS (Beuzon et al., 2017; Fitzgerald et al., 2016; Kar, 2019; Rostami et al., 2017; Trevizol et al., 2020). Bipolar depression is as likely to respond as unipolar depression (Rostami et al., 2017). Negative predictors of response include high levels of treatment resistance, longer duration of episode, significant comorbid anxiety, the presence of psychotic symptoms and previous lack of response to ECT (Brunoni et al., 2019; McClintock et al., 2018; Voigt et al., 2019).

rTMS compared to other treatments (positioning of rTMS). The antidepressant efficacy of rTMS has been compared to electroconvulsive therapy in a number of studies. Several meta-analyses consistently report the superiority of ECT over rTMS for the treatment of depression (Brunoni et al., 2019; Chen et al., 2017; Health Quality Ontario, 2016; Micallef-Trigona, 2014; Mutz et al., 2019; Ren et al., 2014), particularly for psychotic depression (Ren et al., 2014).

A consensus statement (McClintock et al., 2018) contrasted the response and remission rates of rTMS for treatment-resistant depression with those of antidepressant treatment stages found in the STAR-D study (Rush et al., 2006) and suggested equivalent outcomes. However, controlled data comparing rTMS with antidepressants in treatment-resistant depression are scarce. One randomised controlled trial compared low-frequency rTMS applied to the right DLPFC against venlafaxine and a combination of the two treatments in patients with treatment-resistant depression (Brunelin et al., 2014) and found no significant difference in response and remission rates between the three arms, in patients who had failed to respond to a mean of between 2 and 3 previous antidepressant trials. Thus, currently, there is insufficient evidence for differential efficacy of rTMS and antidepressants in treating resistant depression.

Variations in rTMS technique. rTMS can be delivered in a number of different ways. The site of stimulation can be right or left DLPFC, dorso-medial PFC or bilateral. Frequency can be high or low and the number of stimuli per session can vary. Differing coils can be used to vary the depth of stimulation and different strategies – altering the nature of the stimulation such as theta-burst, synchronised, priming and accelerated can be employed. A systematic review and network meta-analysis (Brunoni et al., 2017) of various forms of rTMS for depression found that high-frequency, low-frequency, priming low-frequency, bilateral and theta-burst techniques were more effective than sham and had equivalent efficacy, but that accelerated, synchronised and deep rTMS were no more effective than sham. Several systematic reviews of sham-controlled

Recommendation Box	1. Physical treatments	Grade	
ECT			
1.1	ECT is a safe and effective treatment for more severe presentations of depression and should be considered first-line for psychotic depression or when an immediate response is necessary.	EBR I	
1.2	ECT should not be regarded as a treatment of last resort and its administration should be considered on the basis of individual patient and illness factors.	EBR IV	
1.3	Before considering ECT as second line, patients should have failed to respond to adequate trials of psychological interventions and pharmacology <i>Choices</i> and <i>Alternatives</i> to treat depression. ^b	CBR	
1.4	Ultra-brief and brief unilateral ECT are recommended because of reduced cognitive side-effects. Bilateral and bifrontal ECT may be used when unilateral ECT has failed or the depression is life-threatening.	EBR II	
1.5	Following a successful course of ECT, maintenance treatment with an antidepressant $+/-$ lithium should be continued for at least $12-24$ months; medication may need to be combined with maintenance ECT, which should then be carefully monitored to avoid an unnecessarily prolonged course.	EBR II	
Repetitive Transcrania	ll Magnetic Stimulation (rTMS)		
1.6	Before considering rTMS, patients should have failed to respond to a reasonable number of adequate trials of pharmacotherapy and psychological treatment <i>Choices</i> and adequate trials of <i>Alternatives</i> to treat depression ^b	CBR	
1.7	Given the modest response and remission rates and effect size of rTMS compared to sham, patient expectations of outcome should be discussed fully as part of the consenting process.	CBR	
ECT versus rTMS for MDD			
1.8	For severe depression or psychotic depression, ECT is the preferred treatment	EBR I	
1.9	There is insufficient evidence to recommend rTMS to patients who have failed to respond to ECT	CBR	

ECT: electroconvulsive therapy; EBR: evidence-based recommendations; CBR: consensus-based recommendations; MDD: major depressive disorder; SSRI: selective serotonin reuptake inhibitor; SNRI: serotonin and noradrenaline reuptake inhibitor; TCA: tricyclic antidepressants; MAOI: monoamine oxidase inhibitor.

alnoludes major depressive episodes occurring in the context of bipolar disorder. MIDAS: medication, increase dose, augmentation, switch. bPharmacotherapy *Choices* should ideally include antidepressants from putatively different classes (e.g. SSRIs, SNRIs, TCAs and MAOIs) and, where appropriate, each antidepressant should be suitably optimised through use of therapeutic dosing (e.g. increasing dose) and augmentation. This sequence should be considered for every antidepressant trialled and typically several courses of antidepressants may be necessary to achieve full functional recovery (see section 9, 'Response to treatment').

studies of high-frequency left DLPFC and low-frequency right DLPFC demonstrate equivalent efficacy (Brunoni et al., 2017; Cao et al., 2018; Milev et al., 2016; Mutz et al., 2018).

Guidelines for an appropriate choice of rTMS parameters are outlined in RANZCP Professional Practice Guideline 16 (November 2018).

Maintaining response post-TMS. In common with pharmacotherapy and ECT, relapse without maintenance treatment following treatment with rTMS is common (Garnaat et al., 2018; Health Quality Ontario, 2016; Kedzior et al., 2015; Sackeim, 2016) with estimates of relapse at 6 months as high as 77% (Milev et al., 2016). Several studies and reviews demonstrate that maintenance antidepressant medication post-rTMS significantly reduces relapse rates within

12 months (Dunner et al., 2014; Perera et al., 2016; Philip et al., 2016). Continuation/maintenance rTMS has also been shown to prolong acute benefit of rTMS and reduce relapse rates over 12 months, as well as being effective when reintroduced to treat a relapse in an acute responder (Garnaat et al., 2018; Milev et al., 2016; Perera et al., 2016; Philip et al., 2016; Rachid, 2018; Sackeim, 2016). Therefore, maintaining response with medication and/or rTMS post-rTMS is likely to be necessary, but to date, there are insufficient data to determine the best approach (Garnaat et al., 2018).

Other brain stimulation methods

Transcranial direct current stimulation. Transcranial direct current stimulation (tDCS) is a method of neuro-stimulation that has been proposed as a treatment for acute

depression. It involves the application of a low-intensity direct current passing between two electrodes (anode and cathode) placed on the scalp. A recent large multicentre, international randomised sham-controlled study of tDCS in unipolar and bipolar depression (Loo et al., 2018) found that there was no difference between active and sham treatments in either group, although there was a question about the possible biological activity of the sham condition. A recent systematic review of tDCS (Borrione et al., 2018) found that most studies were small, underpowered and most returned negative results.

In summary, at this stage, there is insufficient evidence from randomised sham-controlled trials to recommend tDCS for clinical use.

Magnetic seizure therapy (MST). Magnetic seizure therapy involves using high-powered transcranial magnetic stimulation, which penetrates the superficial layers of the cortex. Therefore, unlike electroconvulsive therapy, the induced seizure is focal, limited to the cortex and does not involve deeper structures, thereby reducing the risk of cognitive impairment compared to ECT (Lisanby et al., 2003).

In summary, while showing promise as an effective treatment, possibly rivalling ECT in efficacy but with much reduced cognitive side effects, MST remains an experimental treatment and insufficient data are available as yet to recommend its clinical use for depression.

Focal electrically administered seizure therapy (FEAST). FEAST is a method of inducing a focal seizure using highintensity direct current (Sackeim, 2004). The current passes from a small circular anterior electrode placed above the midpoint of the right eyebrow (right anterior orbitofrontal cortex) to a large oblong posterior electrode placed anteriorly to the right motor cortex (Sahlem et al., 2016). The effect is to induce a focal, frontal seizure as demonstrated by a regional cerebral blood flow study (Chahine et al., 2014). A feasibility study (Nahas et al., 2013) demonstrated the antidepressant efficacy of FEAST, with 8 and 5 of 16 patients reaching response or remission, respectively. A more recent study of 20 patients (Sahlem et al., 2016) demonstrated that FEAST was effective for depression, with response and remission rates of 65% and 55%, respectively. Furthermore, cognitive testing revealed no anterograde or retrograde memory side effects.

In summary, FEAST is an experimental treatment that may be as effective as ECT for depression but with significantly reduced cognitive side effects.

7. Management of major depressive disorder

It is important to bear in mind that while depression can, and does, occur in isolation, depressive symptoms and syndromes are frequently encountered alongside general medical illnesses such as cardiac diseases, neurological disorders (e.g. Parkinson's), endocrine disorders and chronic medical conditions such as cancer and autoimmune syndromes. Within the realm of psychiatry, depression is often comorbid – overlapping with anxiety disorders, personality dysfunction, substance misuse and, in particular, alcohol misuse. Furthermore, phenomenologically, it is no different from bipolar depression, and a small proportion of patients initially diagnosed as having major depression will be rediagnosed as having bipolar depression, once they manifest manic symptoms.

However, clinically, depression is also common singularly, and in many instances, it is the only medical problem a patient is facing. Therefore, this section discusses the management of major depression that is uncomplicated by any concurrent illness.

Depressive disorders, such as major depression, are a major part of psychiatry, and yet, in the majority of cases, the management of depression begins in primary care, and this is also where the initial diagnosis is usually made.

7.1. Actions

Laying down a strong foundation is key to the management of depression, not only for the successful resolution of the current episode but for reducing the likelihood of recurrence. The *Actions* are therefore essential, and from the outset it is important to emphasise their benefits, for the effective management of both the current episode of depression and for preventing future episodes.

Throughout management, it is important to bear in mind that depression is a chronic, often lifelong, illness, and that while acute episodes can be successfully treated, and a reasonable level of functioning restored, the underlying vulnerability is unlikely to be rectified. In other words, acute exacerbations of the disorder (major depressive episodes) can be resolved using currently available treatments but as yet, it is not possible to cure the illness altogether. Nevertheless, resilience against depression can be enhanced, and many of the recommended Actions as part of laying down a foundation for the management of depression, likely contribute to the development of resilience through adaptive processes such as tempering and fortification (Malhi et al., 2019b). Therefore, the value of the initial Actions should not be underestimated and these should be implemented as comprehensively as possible.

A lack of restorative *sleep*, with early morning waking following a poor night's sleep is characteristic of major depression, although excessive sleep at night-time and during the day with accompanying fatigue and tiredness is also common (as part of atypical depression; see classification MDcpg²⁰¹⁵). This is because the biology of sleep is closely geared to the biology of depression (see section 3.3. 'Circadian function') and so the restoration of a normal sleep pattern with good quality sleep is essential and this can be achieved by adopting healthy sleep habits (see Box 4). Briefly, this involves setting appropriate

times for sleeping at night-time and waking up in the morning.

Alongside sleep, the institution of a healthy diet and regular exercise are essential. These interventions have been addressed in detail in the treatments section (see 'Lifestyles', in section 6.1), and the principal Actions are summarised in Boxes 5 and 6. The key point to note is that in practice, exercising and dieting are challenging prospects for anyone as they require strong motivation and consistent monitoring. This means that in the context of mood disorders extra effort and resources are required and both the goals, and progress towards them, need to be reviewed regularly. On occasion, it is useful to engage the assistance of a specialist dietician or exercise physiologist to identify the most appropriate diet and exercise regime. However, straightforward and effective advice and monitoring can be provided by a practice nurse or allied health staff with knowledge of these areas.

Alongside instituting these *Actions*, it is important to address other contributing *lifestyle factors*. For example, smoking, excess intake of alcohol and substance misuse should be stopped as soon as possible or, at the very least, moderated. Again, these are not easy habits to reform and additional assistance may be necessary from specialist drug and alcohol services. In addition, medications that lower mood should also be stopped; and this is particularly important as, in practice, it is a contributory factor that is often overlooked.

The foundation of management should also include the implementation of measures ranging from psychoeducation and psychological interventions to examining social factors and ensuring that all aspects of the illness are adequately monitored and assessed.

It is important to involve family and friends as well as the individual suffering from depression in *psychoeducation* because often the illness is poorly understood, and the individual's behaviour can be negatively misconstrued. For example, a lack of motivation and drive may be seen as being lazy or simply uninterested. Also, friends and family can often help in ensuring the institution of healthy habits and routines and making sure the individual complies with medication and attends appointments.

Psychological interventions (see 'Psychological treatments' in section 6.1) are particularly important because from the perspective of patients they are often the preferable treatments. Formal psychological help is also increasingly and more widely available and, because of government subsidy in many countries including Australia, more readily accessible.

Pragmatically, a challenge to instituting psychological intervention can be that patients lose interest in engaging psychologically when symptoms improve with antidepressant medication (the component of treatment instituted most quickly in primary care). To circumvent this suboptimal outcome, it is critical that pharmacotherapy and psychological intervention are presented to patients as complementary

components of holistic treatment of depression. A key attraction of the psychological component is that it offers an opportunity for learning new cognitive and behavioural skills to prevent future relapse and recurrence.

Other factors that should be assessed include considering the extent of social support the individual has in terms of family, friends and social networks and also in terms of having a role, purpose and place to live. Often factors in these social aspects of the individual's life are major sources of the stressors that precipitate and maintain depression. Hence, although clinicians may not be able to address these aspects directly, acknowledgement of their importance, and advice and referral to those that can help (e.g. social worker, community mental health team) is of immense value.

In order to maintain a secure foundation, it is important to put in place measures that allow the objective assessment of depression and associated risk, and ensuring that there is regular clinical review with respect to outcomes. This can be achieved using either self-report rating scales (such as the K-10, BDI, DASS or PHQ-9), observer-rated scales (such as the MADRS or Hamilton rating scale) or by asking the patient directly.

In the context of mood disorders, it is important to assess whether a person is at risk of attempting suicide; and the key factors to note in this regard are a past history of any suicide attempt and their current mental state. Specifically, it is useful to assess the degree of hopelessness and suicidal ideation and whether they have intent and have developed a plan to commit suicide. It is important that these questions are put to the patient explicitly.

7.2. Choices

While some mild presentations of MDD may be managed successfully by only implementing the Actions outlined above, in particular the use of psychological interventions, many cases are likely to require antidepressant medication. Depending on locale, more than 20 antidepressant formulations, belonging to more than a dozen pharmacological classes, may be available for the treatment of major depression (see Table 10). The vast majority of these act via monoaminergic modulation and differ mainly in terms of tolerability and only somewhat in efficacy. Nevertheless, these differences are important and are useful for tailoring choice to the clinical profile of the depressed individual. Recent network meta-analyses (Cipriani et al., 2009, 2016, 2018) have shown that all antidepressants are effective (compared with placebo) and that some are more effective than others (head to head studies). Therefore, based on both evidence and clinical experience there are seven Choice antidepressants. It is noteworthy that each antidepressant is from a different class (see Table 10). The Choice antidepressants are shown in Figure 26 and they are positioned along an axis that reflects their differential tolerability and efficacy,

comprising two groups of three antidepressants and with amitriptyline on its own. The two groups of three comprise escitalopram, vortioxetine and agomelatine (EVA) in one group, and venlafaxine, mirtazapine and bupropion (VMB) in the other. There is another subtle gradient of effectiveness favouring those agents that are listed higher. However, it is important to note that these differences are marginal and not as significant as the impact of tailoring choice to the patient's unique profile. Nevertheless, it provides some indication of putative preferences (Figure 26).

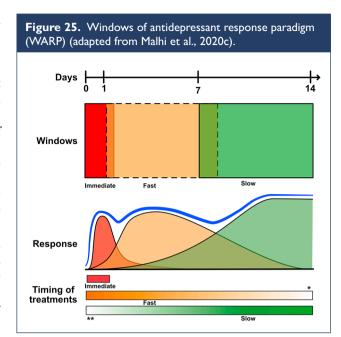
In practice, pharmacotherapy can commence with any Choice antidepressant and the selection will ultimately depend upon a number of additional practical and clinical factors - such as availability of a particular agent and whether any antidepressants have been used previously, and if so, to what extent were they effective. The clinical profile is also a key determinant and should be used to gauge treatment selection (see Table 9). For this it is useful to consider the symptom profile and perhaps draw on the ACE model to determine if any particular domain of symptoms is more prominent and in need of specific targeting. Symptom severity is also important and, in conjunction with the degree of functional impairment caused by the clinical syndrome, can be used to determine the speed with which to act. Finally, if the clinical features of a particular subtype are present this can be useful in determining antidepressant selection.

If a *Choice* antidepressant is ineffective then an *Alternative* can be trialled, and any number of the *Choice* medications can be considered provided there is sufficient clinical indication for their use. However, in instances where a partial response is achieved (see section 9, 'Response to treatment') it may be useful to consider *Alternative* strategies before switching medication, and here there are a number of options.

7.3. Alternatives

After suitable *Choice* antidepressants have been trialled any of the remaining agents can be prescribed using the same principle of tailoring treatment where possible to subtypes, symptoms and severity. The initial response to pharmacotherapy can result in the resolution of symptoms, a partial response (<50% reduction is symptom severity from baseline) or no response whatsoever. It is noteworthy that in some cases the response is delayed and so may not be evident immediately.

In cases where there is no response or only a partial response, three strategies are available. The first is to *increase the dose* of the antidepressant to the maximum specified in the Approved Prescribing Information. This generally enhances both pharmacokinetic and pharmacodynamic properties and ensures an adequate level is being achieved at target receptors (for further guidance, see Recommendation Box 6). The second strategy is to *augment* the actions of the



This schematic outlines the proposed windows of treatment response: immediate, fast and slow. Agents that produce an immediate response (red) are typically effective within a day or two of commencing treatment but may not have a sustained effect. Agents that produce a fast response (orange) relative to the effects of typical antidepressants provide a bridging response between the immediate and slow response windows. Typical antidepressants invoke a slow response (green), usually taking at least a week to bring about clinical improvement. However, this response is more sustained and more likely to lead to remission of depressive symptoms and functional recovery. By implementing treatments that can be utilised in all three response windows, an overall improvement in response can be achieved (yellow) that is sustained from the beginning of treatment through to when the antidepressant becomes effective. In order to achieve this comprehensive response, all three treatments can be instituted simultaneously. The immediate treatment is administered and concurrently the fast treatment is also commenced to maintain the response achieved during the immediate window, following this it is then gradually reduced (*). At the same time, the antidepressant is also administered from the beginning and is gradually titrated to a therapeutic dose (**) to ensure a sustained response.

antidepressant already being prescribed (the primary antidepressant) by adding a suitable agent. This strategy is particularly useful if a partial response has already been achieved indicating that the primary antidepressant is having some effect. The third strategy is to *switch* to a different antidepressant and while this can be done at any stage it is probably most useful if there is no, or minimal (<20% improvement) response to the primary antidepressant or once an increased dose and augmentation have been trialled.

Therefore, when faced with partial or no response to antidepressant medication any of the three strategies may be considered next. However, *partial response* would favour trialling an increase in dose (but not above the recommended effective dose) and or augmentation before switching whereas *no response* provides less of an indication of what is likely to be effective. Nevertheless, all of these strategies

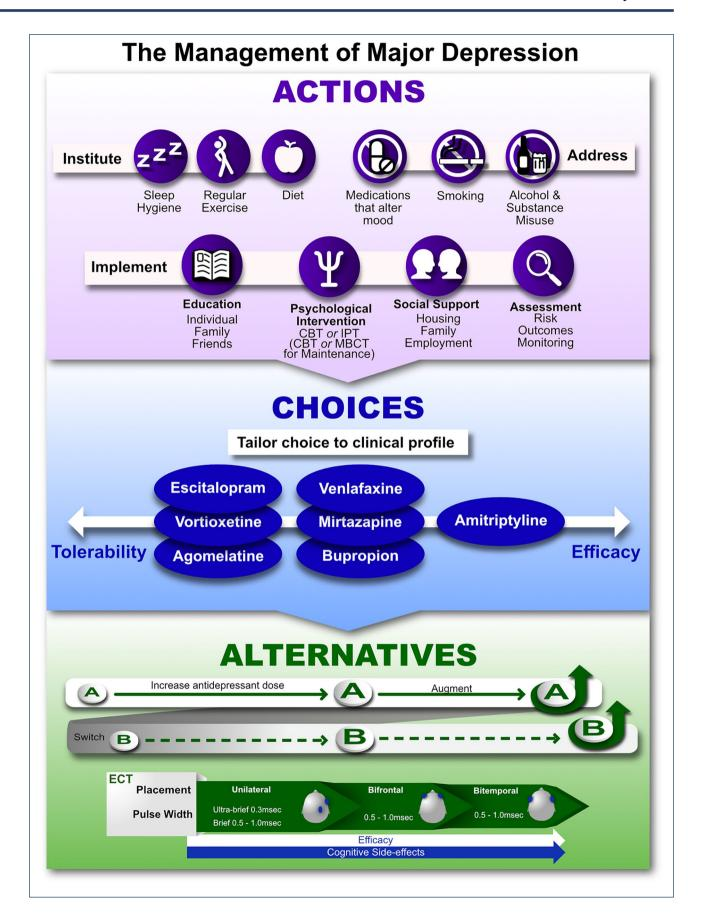


Figure 26. The management of major depression.

This schematic summarises the treatment recommendations for the management of depression. It begins with measures that are necessary and form a foundation for specific treatment strategies. The primary focus here is on treating depression symptoms and achieving functional recovery in the acute phase, but we highlight elsewhere the importance of planning for long-term management (see Recommendation Box 3), and broader treatment aims (see section 5.1, 'Aims of treatment').

Actions

Management begins with Actions that need to be undertaken to facilitate functional recovery. These actions have been categorised further into those that are instituted largely by the patient such as lifestyle changes, and those that must be more actively addressed, such as the cessation of smoking and substance misuse*. Finally, Actions that must be implemented include the provision of psychoeducation and commencement of an evidence-based psychological intervention. As noted above, evidence-based psychological interventions should only be delivered by appropriately qualified professionals with specific training in the therapeutic approach, and therefore this Action often necessitates the involvement of a mental health professional such as a such as a psychologist or a psychiatrist with specialised training in psychological treatments.

Choices

Building upon the foundation provided by the *Actions*, pharmacological interventions can be considered should they be needed. The clinician can choose from the agents listed, which have been ranked according to the key important clinical factors: tolerability and efficacy. Here, it is essential that the choice of agent be informed by the clinical profile of the patient (see Table 9). It is important to note that bupropion is currently not approved for use in Australia or New Zealand.

Alternatives

Once suitable Choice agents have been trialled, if a response has still not been achieved, several management Alternatives are available to achieve a response and full recovery. These Alternatives begin with several strategies that relate to the Choice agent that has already been trialled and include increasing the dose of the antidepressant, augmenting with another agent, and switching to a different agent before once again repeating this process of increasing the medication dose and augmenting its antidepressant effects. This process should at first be trialled with agents from the Choices section but failing this these strategies can also be trialled with agents outside those nominated as Choices. After appropriate pharmacotherapeutic strategies have been trialled, ECT, which is a widely available and longstanding therapeutic option may be considered. For ECT the recommended placement and pulse width options have been outlined and the order in which these should be considered has been specified to minimise cognitive side-effects. The many combinations of psychological, pharmacological and physical interventions that can be considered as potential Alternative strategies are discussed in detail in the text.

*See Boxes 2–8 for tips on assisting patients to institute some of these changes. Where severe problems exist, or self-management is proving ineffective, assistance can be sought from specialists such as a dietician, exercise physiologist/physical therapist, trainer or sleep specialist. Substance misuse in particular may require referral to a drug and alcohol specialist.

may still be effective as the response to the primary antidepressant may be delayed and an increase in dose or augmentation with an additional agent may produce improvement. If, however, these strategies are ineffective then a switch to another antidepressant is necessary, and once this is achieved the same strategies of increasing the dose and adding an augmenting agent can be employed once again.

In practice, it is often the case that more than one antidepressant trial is needed to achieve a satisfactory antidepressant response, namely, one that leads to remission and functional recovery. And in some cases, several antidepressants may need to be trialled. Suboptimal response, which includes no response, or a partial response is a common problem and therefore it is discussed in further detail separately (see section 9, 'Response to treatment').

Another *Alternative* for managing major depression is electroconvulsive therapy (ECT). While ECT is usually only considered as an option once pharmacotherapy has been trialled (as shown in Figure 26) it is a *Choice* treatment in a number of specific instances, such as when depression is severe, or accompanied by suicidal behaviour, or it features marked psychotic symptoms, or when there is an imminent risk of becoming severely medically unwell because of not eating or drinking, or when there are marked psychomotor symptoms. It should also be regarded

as a *Choice* treatment when patients have previously responded well to ECT.

In most cases ECT is usually considered once a number of antidepressant trials have not been successful. In this context ECT is an effective treatment for depression and there are options regarding the mode of delivery (electrode placement) and the amount of current that is applied (pulse width). It is important to note that with increasing efficacy ECT is prone to cause greater cognitive side effects and therefore, as shown in Figure 26, it is advisable to begin with unilateral placement, and utilising as brief a pulse width as possible and then to progress, as need be, to bifrontal and then bitemporal placement with an increase in the amount of current being applied. The administration of ECT, its indications and potential complications, are discussed in greater detail in the Treatments section (see section 'ECT', in section 6.3).

7.4. Maintenance

Medication. A key practical issue is how long to continue prescribing medication after a clinical response has been achieved. The MDcpg²⁰¹⁵ advocated maintaining treatment for at least 6 months and up to 1 year (Recommendation 7.4). A *minimum duration of 6 months* remains a reasonable recommendation, supported by a recent meta-analysis. This

showed that active treatment remained significantly superior to placebo with consistent effect sizes of between 0.27 and 0.34 after 8, 12, 16, 20 and 24 weeks (Henssler et al., 2018).

However, beyond 6 months there is less data on the efficacy of maintenance therapy. Sim et al. (2016) identified only 35 reports involving treatment with an antidepressant for more than 1 year. Overall, long-term controlled trials showed significantly reduced recurrences with antidepressants versus placebo treatment (RR = 2.03, CI = [1.80, 2.28], p < 0.0001) with a relatively low number needed-to-treat (NNT = 3.8, CI = [3.3, 4.6]).

Of note, there is no evidence regarding maintaining antidepressant treatment beyond 3 years, and there is also no consistent evidence favouring any antidepressant class in maintenance treatment. For example, Henssler et al. (2018) reported higher effectiveness for TCAs and SNRIs at 8 and 12 weeks but Sim et al. (2016) reported similar efficacy for all antidepressant classes. Evidence is also somewhat limited in relation to dosing of antidepressants during maintenance therapy. The clearest study examined the use of older tricyclic antidepressants in maintenance therapy and clearly showed that lowering dosing in maintenance therapy after acute therapy was associated with a higher risk of relapse (Frank et al., 1993).

Therefore, generally speaking, pharmacotherapy should be continued beyond 6 months and ideally for more than a year for those with recurrent depressive episodes. Furthermore, the dose utilised for maintenance should be the same as that used in acute therapy.

Similar to pharmacotherapy, for ECT there are few randomised trials of maintenance treatment in depression, however a recent meta-analysis reported that ECT plus pharmacotherapy was associated with fewer relapses and recurrence than pharmacotherapy alone at 6 months and 1 year (Elias et al., 2018). This suggests that continuing and

maintaining treatment is of benefit, at least for the first 12 months.

Psychological treatments. The MDcpg²⁰¹⁵ recommended psychotherapies (particularly CBT and MBCT; see section 'Psychological treatments' within section 6.1. 'Actions') to be delivered in the maintenance phase of MDD for prevention of relapse and/or recurrence. A recent systematic review and meta-analysis focusing specifically on the effects of interventions (compared to controls) delivered when MDD patients were in remission concluded, (1) CBT is superior in protecting against relapse, (2) MBCT is also superior in protecting against relapse, but only among patients with 3 or more episodes (Zhang et al., 2018). As mentioned in the MDcpg²⁰¹⁵, a meta-analysis and metaregression (Biesheuvel-Leliefeld et al., 2015) found preventive psychological interventions (Cognitive Therapy, IPT and MBCT) across 25 identified studies were superior to treatment as usual (NNT = 5), and to a lesser extent antidepressant medication (NNT = 13): there was a signal that prevention was more powerful when the treatment was preceded by acute-phase psychological treatment, but no signal of differential efficacy between the three types of treatment. However, one large trial comparing MBCT with maintenance antidepressants reported no difference in efficacy (Kuyken et al., 2015), and a meta-analysis concluded that psychosocial intervention yielded inconsistent or inconclusive results (Sim et al., 2016). However, Sim and colleagues noted that most trials found evidence of longterm benefit.

In summary, preventive treatments including CBT and MBCT applied during the maintenance phase (either as continuation of acute phase treatment or commenced de novo) are recommended (Bockting et al., 2015).

As might be expected given their skill-based techniques, evidence has strengthened that psychological interventions

Recommendation Box 2. Management of acute MDD		Grade
2.1	Clinicians should assist patients to overcome well-recognised barriers to accessing psychological interventions (e.g. via providing information about online psychological treatments, advice about local therapists, and the rationale for developing skills to prevent relapse). ^a	CBR
2.2	Psychological interventions should only be delivered by clinicians trained in the relevant evidence-based approach.	EBR I
2.3	One of the evidence-based psychological interventions should be offered as foundational care (Action) to all patients (the most extensive evidence is for CBT and IPT, but a range of interventions have strong evidentiary support).	EBR I
2.4	Combined psychological intervention and antidepressant medication is more effective than either type of intervention alone.	EBR I

MDD: major depressive disorder; CBR: consensus-based recommendation; EBR: evidence-based recommendation; CBT: cognitive behavioural therapy; IPT: interpersonal therapy.

^aTwo contextual factors regarding psychological treatments are important in the management of acute MDD: patients generally prefer psychological intervention over antidepressant medication; and psychological interventions are becoming more accessible due to increased numbers of trained clinicians, online self-management programs and telehealth platforms (see section 'Digital therapies' within section 6.1. 'Actions').

Recommendation Box 3. Long-term treatment of MDD		Grade
3.1	All patients with depression should receive psychoeducation regarding the lifetime risk of relapse.	CBR
3.2	Patients with depression should be monitored regularly beyond the acute phase of treatment to ensure complete remission of symptoms and full functional recovery.	CBR
3.3	CBT should be offered to prevent relapse of depression, and where available, MBCT should be offered to patients with recurrent depressive episodes.	EBR I
3.4	Once a satisfactory therapeutic response has been achieved, antidepressant dosage should remain the same during continuation and preventative phases of treatment.	EBR I
3.5	Maintenance antidepressant treatment should be continued for at least 6 months and a detailed review of ongoing pharmacotherapy should occur at 1 year. ^a	CBR

MDD: major depressive disorder; CBR: consensus-based recommendation; CBT: cognitive behavioural therapy; MBCT: mindfulness-based cognitive therapy; EBR: evidence-based recommendation.

Note: Treatments aiming to prevent relapse are more effective if full remission of the initial episode is achieved. The choice of antidepressant dose is also determined by additional factors such as prior illness severity and response to treatment, comorbid disorders and medication tolerance. ^aThis is particularly important if a recurrent pattern of illness has been established.

delivered during the acute phase also have benefits for the maintenance phase: effects of psychological interventions endure at 6 and 12 months (Cuijpers, 2017), and there is some evidence for maintenance of benefits at 2 years (Sim et al., 2016) after treatment has terminated. A recent network meta-analysis, reported that psychological treatment may be more effective than pharmacotherapy in the longer term (Cuijpers et al., 2020), consistent with a prior meta-analysis comparing CBT with continuing pharmacotherapy (Cuijpers et al., 2013; McPherson and Hengartner, 2019).

The availability of trained therapists for the provision of preventative psychological interventions is a concern leading to increased attention to online and other digital technologies. Initial positive findings for an internet-based relapse-prevention treatment for MDD (Hollandare et al., 2013) have not been replicated (Klein et al., 2018), but enthusiasm for the potential of digital therapies for maintenance treatment remains strong.

As with the acute treatment of MDD, combining psychosocial interventions and pharmacotherapy may have advantages in the maintenance phase. Based on their metaanalysis, Karyotaki et al. (2016) reported that combined maintenance psychological treatment with antidepressants resulted in better sustained treatment response compared to antidepressants alone at 6 months or longer post randomisation. A meta-analysis investigating sequential integration (as opposed to simultaneous integration) of psychological treatment with pharmacotherapy (introduction of CBT in the residual phase to augment antidepressants delivered in the acute phase) also reported a relative advantage of the combination in preventing relapse/recurrence (Guidi et al., 2016). Specifically, meta-analysis found that patients who had antidepressants tapered and discontinued were likely to benefit from the addition of CBT. This finding is reinforced by a recent study showing that adding preventive cognitive therapy to antidepressant discontinuation resulted in a 41%

relative risk reduction in the risk of relapse or recurrence (Bockting et al., 2015).

7.5. Withdrawal of antidepressants

Stopping antidepressants. It is generally recommended that patients should stop their antidepressant medication after they have been in remission for around 9 months to a year (Malhi et al., 2015). Following ceasing medication, many patients will remain depression-free, but some may have a depressive relapse and up to 40% may experience discontinuation or withdrawal symptoms (diagnostic criteria have been proposed for withdrawal, Chouinard and Chouinard, 2015), however, we prefer to focus on discontinuation and withdrawal symptoms as not all patients will meet the criteria, but will nevertheless be distressed by their symptoms). Because of this, it has been recommended that antidepressants should be withdrawn gradually, with doses tapered down over an extended period of time.

Rates of discontinuation/withdrawal symptoms. The precise rate, severity and duration of antidepressant Discontinuation and Withdrawal Symptoms (DaWS) is not clear, as there have been few systematic studies of this phenomenon (especially after longer term treatment) and antidepressants differ in their propensity to cause such symptoms, with some (e.g. paroxetine and venlafaxine) having higher rates than others. Initially, DaWS were thought to occur with only a small proportion of patients with mild and self-limiting symptoms. However, we now recognise DaWS are common, can be severe, and, in some patients, they can persist for a significant period of time. This has led to NICE modifying their recommendations (Iacobucci, 2019) regarding stopping antidepressants. However, there is ongoing debate about the evidence base that forms the basis of such clinical practice guidelines.

Early studies based on short-term (up to 12 weeks) randomised controlled trials reported that up to a quarter of patients could experience DaWS. For example, Baldwin et al. (2007) reported prevalence rates between 7% and 23% of patients undergoing antidepressant withdrawal. However, a recent systematic review reported that up to 56% of patients will experience DaWS, and of these, almost half (46%; based on four surveys) will regard their symptoms to be severe (Davies and Read, 2019). The findings of this influential review (the data for one of the studies comes from a survey collected for the All-Party Parliamentary Group for Prescribed Drug Dependence) are considered controversial and have been challenged, the main criticism being that the survey relied on internet-based data and that, in at least one survey, it specifically recruited participants who had experienced antidepressant withdrawal symptoms, while more rigorous and controlled studies were not included in the review.

While the exact rates of DaWS are not known, clinical experience, coupled with the published literature, suggests that up to 40% of patients may be affected, causing significant distress. Notably, in some patients, symptoms can persist for months rather than weeks.

Notably, DaWS may emerge following the cessation of all classes of antidepressants, other than the melatoninergic agent, agomelatine. The risk of DaWS is greatest with higher doses of antidepressants and the longer the duration of treatment. However, symptoms are usually transient and mild, and resolve with antidepressant reinstatement. DaWS are diverse and variably expressed; the acronym FINISH – Flu-like symptoms; Insomnia; Nausea; Imbalance; Sensory disturbances; Hyperarousal (Berber, 1998) is a useful guide for assessing the domains affected. In addition, the abrupt cessation of TCAs may cause cholinergic-rebound phenomena (flu-like illness, myalgia and abdominal cramps). The common symptoms of DaWS are listed in Table 13.

Risk of discontinuation and withdrawal symptoms. While all patients are at risk of developing DaWS, the risk is greater among patients who have had higher doses than the minimum effective dose of the antidepressant (Haddad and Anderson, 2007), or have experienced withdrawal symptoms after missing a dose(s) (Harvey and Slabbert, 2014; Ruhe et al., 2019), or had a prior experience of DaWS after previously attempting to stop the antidepressant.

Strategies for dose reduction. As DaWS occur following abrupt discontinuation of the antidepressant, it is recommended that the dose of antidepressant be reduced slowly. However, there is insufficient evidence to suggest the best regime for this. A clinical trial found that tapering over 2 weeks had no benefit over tapering over a few days (Tint et al., 2008), but this, in practice, is still considered a short-term timeframe. It has recently been suggested that antidepressants should be tapered down hyperbolically (by lowering the dose by smaller

amounts over time) in the same manner as benzodiazepines (Horowitz and Taylor, 2019), which is further supported by a Dutch taskforce (Ruhe et al., 2019). However, reducing the antidepressant in such a way is impractical as current preparations of antidepressant do not allow for the dose to be reduced by such small decrements.

We suggest that, for those with risk factors for severe DaWS, the first step is to reduce the dose to the minimal effective dose. Following this, the dose should be halved, and after a week, the dose should be reduced more slowly in small decrements (allowing 2 weeks for each dose reduction), according to how the tablet can be divided. Unfortunately, this is not feasible with medications that are encapsulated (e.g. venlafaxine and duloxetine).

Differentiating discontinuation and withdrawal symptoms from relapse. A critical clinical issue is working out whether, after stopping medication, the patient is experiencing DaWS or having a depressive relapse.

Discontinuation and withdrawal symptoms typically start a few days after stopping the antidepressant and affect different systems (see Table 13). They are not the typical symptoms of a depressive relapse (loss of interest, anhedonia, loss of self-worth or cognitive changes) and they respond quickly to the re-introduction of the antidepressant.

Precision medicine. Despite ongoing enthusiasm for the concept of precision medicine, to date, it is largely industry-driven research that has been the mainstay, and there is ongoing need for independent replication of findings despite positive meta-analytic data suggesting remission rates can be doubled with genetically guided antidepressant prescribing (Bousman et al., 2018; Bousman and Eyre, 2020). At this stage - other than HLA testing of carbamazepine among patients of Asian ethnicity (Shnayder et al., 2020) - precision medicine in psychiatry remains an area of much promise, but one in need of firmer independent RCT data before it can be adopted widely (Thompson et al., 2015). Inclusion of environmental factors, epigenetics through methylation status, and machine learning models may also enhance the clinical utility of the field (Musker and Wong, 2019).

7.6. Mixed anxiety and depression

The recognition that depression and anxiety symptoms often co-occur dates back to the beginning of psychiatric nosology. In the modern era, their separation began in the 1960s with drugs being marketed as 'specific' antidepressants (e.g. tricyclics) or anxiolytics (e.g. benzodiazepines) and was compounded during the drafting of DSM-III when different advisory committees for anxiety disorders and mood disorders were established (Möller et al., 2016). In 1990 ICD-10 largely followed suit but retained a mixed

Table 13. Symptoms of discontinuation and withdrawal (adapted from Haddad and Anderson, 2007, and Jha et al., 2018).

General	Chills, malaise, flu-like symptoms, diaphoresis
Sensory	Paraesthesia, numbness, 'electric-shock-like' sensations, rushing noise 'in head', blurred vision, palinopsia
Disequilibrium	Light-headedness, dizziness, vertigo
General Somatic Symptoms	Lethargy, fatigue, headache, tremor, sweating, anorexia
Affective symptoms	Irritability, anxiety/agitation, low mood, tearfulness
Gastrointestinal symptoms	Nausea, vomiting, diarrhoea
Sleep disturbance	Insomnia, nightmares, excessive dreaming

Recommendation Box 4. Withdrawal of antidepressants		Grade
4.1	Inform patients when starting on an antidepressant that they may experience discontinuation and withdrawal symptoms and should not stop antidepressants abruptly and should discuss stopping their antidepressant with their treating physician	CBR
4.2	The dose of AD should be tapered down with the dose lowered generally in at least weekly steps, and the rate of stepping down the dose needs to be tailored to the individual patient (a) Initially, titrate down to the recommended minimum effective dose of the antidepressant (b) Once minimum effective dose is achieved, reduce the dose by no more than 50% weekly	EBR IV CBR CBR
4.3	For patients with one or more risk factors for withdrawal and discontinuation symptoms (treatment at higher than usual dose, long-term period on antidepressant, previous discontinuation and withdrawal symptoms or symptoms emerging with missed dose(s)), a slower taper is recommended. (a) Initially, drop to the recommended minimum effective dose of the antidepressant (b) Reduce the dose by small decrements (dependent on how the tablets can be cut up) every 2 weeks	EBR IV EBR IV
4.4	For patients stopping their medication in order to switch to another antidepressant because of lack of efficacy or intolerable side-effects, a more rapid dose reduction can be used (over days) while the new antidepressant is introduced at a low dose and then the dose increased (provided there are no contraindications for this, such as switching to and from an MAOI). (a) Discontinuation/withdrawal symptoms from the first antidepressant (after careful review of the symptoms the patient reports) need to be distinguished from treatment emergent side-effects from the newly introduced antidepressant.	CBR CBR

CBR: consensus-based recommendation; AD: antidepressants; EBR: evidence-based recommendation; MAOI: monoamine oxidase inhibitor.

anxiety and depressive disorder (MADD) diagnosis in the anxiety disorder section. ICD-11 has retained this diagnosis but changed its name to mixed depressive and anxiety disorder and moved it to the mood disorders section. DSM-5 has included a new 'with anxious distress' specifier in the mood disorders section (Mulder et al., 2019).

The prevalence of these diagnoses remains unknown. While there is little dispute that a substantial number of individuals in the community suffer from comorbid symptoms of depression and anxiety, data on this prevalence is inconsistent due to the discordant criteria between the ICD-11 and DSM-5 diagnoses. The prevalence of the DSM-5 anxious distress specifier in one study of depressed patients was 54% (Gaspersz et al., 2017).

The clinical utility of the MADD diagnosis and DSM-5 anxious distress specifier is also unknown. One study reported the anxious distress specifier outperformed comorbid anxiety in predicting chronicity, time to remission and functional disability (Gaspersz et al., 2017). However, there is currently no evidence that either diagnosis helps in planning treatment.

Thus, matters have reached an unsatisfactory compromise. The fabricated distinction between anxiety and depression ignores the fact that the most common form of mood disorder is mixed anxiety and depression. Both current diagnostic systems allow comorbid diagnoses of depression and anxiety in ICD-11 and anxious distress specifier in DSM-5. Neither have an evidence base for their

validity or clinical utility. Both appear to be common and we urgently need research on their reliability, validity and actual evidence-based treatments. Whether either has validity beyond the identification of comorbid anxiety is unknown. It is not surprising that most clinicians do not appear to use these diagnoses.

In summary, anxiety commonly co-occurs in depression but the specific treatment implications of this are unknown. Both conditions respond to similar psychological and pharmacotherapeutic approaches and therefore combining these treatments may be especially relevant for this group of patients. The mixed presentation can be regarded as an overlap of two diagnoses (anxiety and depression), which can therefore be treated as separate disorders. However, there is no evidence to inform this approach. Practically, it is possible that the use of anxiolytics and atypical antipsychotics to specifically address the co-occurring anxiety may be helpful but again there is little evidence to guide practice. The approach to treatment can be broadly predicated on the assumption that treatment is addressing either two phenotypic presentations (i.e. anxiety and depression co-occurring) or alternatively that there is a single distinct entity that consists of mixed anxiety and depression. Clearly further research is needed to study whether any treatments are better suited to the treatment of depressed patients who also have significant anxiety symptoms.

8. Management of bipolar disorder

8.1. Mania

Mania defines bipolar disorder. And clinically, florid mania is arguably the most distinctive of all psychiatric disorders. Studies investigating the treatment of mania have often been confounded by the inclusion of patients experiencing mixed mood states. In the MDcpg²⁰²⁰ both the diagnosis and management of mixed states is dealt with separately, and so the advice in this section mainly concerns mania.

Note, the term hypomania is often used to describe a manic syndrome that is of less severity than mania. This descriptor has not been used here because it is a product of the arbitrary subtyping of bipolar disorder (see section 2. 'Classification') and as such lacks specificity. Instead, mania is used to describe all manic syndromes of varying severity in which there are no concurrent depressive (mixed) symptoms. Further specificity can be achieved by noting whether there are additional symptoms such as those of psychosis, or agitation and the degree to which insight is compromised. These additional features are important when considering management as they will inform which strategies to employ. For example, a loss of insight may require selecting medications that can be administered other than orally. Severe psychosis, agitation and behavioural disturbances may also require additional safety considerations both for the individual and those caring for them.

Actions. The management of mania is distinctly different to the management of the depressive phase of bipolar disorder. In patients experiencing severe mania, *safety* is paramount, and a suitable *setting* is critical (see MDcpg²⁰¹⁵).

Once a diagnosis of mania has been established, management begins with a number of *Actions* (see Figure 27), most important of which is to ensure safety (e.g. evaluate risk of self-harm) and to assess for the possibility of any ongoing or future risks (impacting, for example, the individual's reputation, their relationships and finances). It is also important to assess for the possibility of psychosis and cognitive changes including any moderation of insight. Following a detailed assessment of mental state and behaviour it is important to ensure that there is close clinical supervision including ongoing regular monitoring. For severe mania, assessment is best achieved in hospital, but even for moderate or mild mania it is important to implement structure and routine and lower activity levels. It is also necessary to review all prescribed treatment and any illicit substances the individual may be taking and stop any medications that may be contributing to an elevation in mood, such as antidepressants or stimulants. Alcohol and substance misuse must be stopped and withdrawn appropriately.

As with depressive disorders, sleep hygiene is essential, however in mania the main problem is sleeping less than usual and the individual does not experience a need or desire for sleep; hence initially, it may be necessary to aid sleep with sedation. In severe mania, insight is often compromised, and individuals are unable to attend or concentrate, which makes psychological interventions impractical. Therefore, from a psychological perspective, the inpatient treatment of mania should emphasise relationship building with the patient, and psychoeducation with the family (Chen et al., 2019b). Mania is typically a crisis for individuals and their families, and therefore demonstrating empathy, mitigating carer burnout, and instilling hope are key goals. Thus, once the foundation has been laid, clinical management usually moves to pharmacotherapy fairly swiftly where a number of choices have to be made.

Choices. Mania is the core feature of the syndrome and for this, second-generation antipsychotics and/or mood stabilisers can be used either as monotherapy or in combination. Clinically, the antimanic effects of mood stabilisers (lithium and valproate) take time to materialise, and so the SGAs are usually administered first, either as monotherapy or in combination with mood-stabilising agents. The SGAs also have the advantage of addressing additional symptoms that are often present in severe mania, namely agitation and psychosis (see Table 14, in legend of Figure 27). In this regard, it is important to bear in mind that all the SGAs have antipsychotic and sedating properties and will therefore assist with mania and psychosis and that the majority of these agents will also help with agitation.

Thus, in many cases, an SGA is the preferred choice. However, it is important to note that immediately following amelioration of the acute phase of the syndrome, the aim will be to maintain mood stability and to prevent recurrences, and in this regard the mood stabilisers are likely to be more effective and better tolerated. Therefore, in mild or moderate mania, where there are no psychotic symptoms or concerns about agitation, mood-stabilising agents (MSAs) can be prescribed from the outset as monotherapy provided the patient is accepting of treatment.

In addition, as noted previously, chronobiological principles can be usefully applied in the inpatient setting. At a minimum, these could include instituting robust 24-hour routines (waking at the same time each day, minimising night-time disturbances), and minimising ambient light exposure at night (see Box 4).

Alternatives. If the *Choice* agents are unavailable, unsuitable or have already been trialled, then there are a number of *Alternative* options. Here again, monotherapy and combinations of medications are possible and once again, carbamazepine (a mood stabiliser) is marginally more favourable than the antipsychotics ziprasidone, haloperidol and olanzapine, primarily because it is less likely to cause long-term side-effects. However, HLA genetic testing in patients of Asian ancestry is advisable prior to initiating carbamazepine (SJS risk) (Phillips et al., 2018).

As with *Choice* agents, combinations of optional agents can also be used; for instance, lithium in combination with valproate is an effective option and either of these MSAs can be combined with SGAs, even those with less favourable long-term tolerability such as olanzapine. The rationale for this is that once the acute episode of mania resolves and management shifts to continuation and maintenance therapy these medications will be revised and therapies more suitable for long-term management will be instituted (see section 8.4, 'Maintenance'). In addition to these many considerations of SGAs and MSAs, adjunctive treatments can also be prescribed, especially when symptoms are severe or there is marked agitation and/or psychosis. These are shown in Table 15.

Finally, as with major depression and bipolar depression, ECT is also a useful and effective option although it is seldom needed or used (Weiner, 2017). However, there is little data available to assist clinicians in choosing optimal electrode placement, with only one randomised controlled trial comparing bifrontal and bitemporal placement (Hiremani et al., 2008). Both placements were equally effective but the response to bifrontal was more rapid. A recent retrospective analysis (Wong, 2019) reported outcomes in mania of right unilateral brief pulse width, right unilateral ultra-brief pulse width, bifrontal and bitemporal placements. All treatments were equally effective but right unilateral ultra-brief was associated with significantly less cognitive impairment. Several case series have reported

effective treatment of mania with right unilateral ultra-brief ECT (Anand, 2016; Elias et al., 2016; Sidorov and Mayur, 2017). Thus, based on current data, unilateral brief pulse and ultra-brief pulse and bifrontal ECT are as effective as bitemporal ECT, but are less likely to cause cognitive side-effects and so the initial choice should be one of these three options where possible. However, where an urgent response is needed, bifrontal ECT may be given priority as it may achieve a more rapid response.

8.2. Bipolar depression

As discussed earlier (see section 2. 'Classification') this guideline does not divide bipolar disorder into subtypes. This does not impact treatment because clinical trials have rarely analysed subtypes separately. Indeed, only a few pooled analyses have done so.

To determine how to treat bipolar depression, first develop a detailed profile of the clinical features of the depressive syndrome (e.g. severity, subtypes and ACE domains; see 'ACE model' in section 2.3.) and characterise associated illness factors (e.g. course of illness, duration of episodes, psychological and social features of the episode). This process is similar to the formulation of MDD. Treatment can then be tailored accordingly.

The management of bipolar depression is inherently difficult because of the ever-present risk of inducing manic symptoms and creating either a mixed state or triggering an episode of mania. This is most likely to occur with conventional antidepressants when prescribed as monotherapy. And this type of iatrogenic switch into mania/mixed symptoms is also referred to as a treatment-emergent affective switch (TEAS). In practice, the risk of this occurring is relatively small, but it can be further minimised if alongside antidepressant medication an antimanic medication is prescribed (e.g. mood-stabilising agent, or second-generation antipsychotic). Hence, in the MDcpg²⁰²⁰, antidepressant monotherapy (with conventional antidepressants) is not advocated in the treatment of bipolar depression. However, clinically, where manic symptoms have only ever been mild and intermittent, antidepressants may sometimes be needed and these can be prescribed if necessary. But if a TEAS occurs, then antidepressant medication should be stopped immediately (Figure 28).

Actions. Similar to the management of major depression, the management of bipolar depression begins with Actions that include the institution of regular sleep and exercise and the adoption of a healthy diet (see 'Lifestyles' in section 6.1. and Boxes 3–8 for details).

The restoration of sleep is important in the management of depression (see sections 3.3. 'Circadian function' and 'Chronobiological treatments' in section 6.1.) but especially so when tackling bipolar depression, because of the

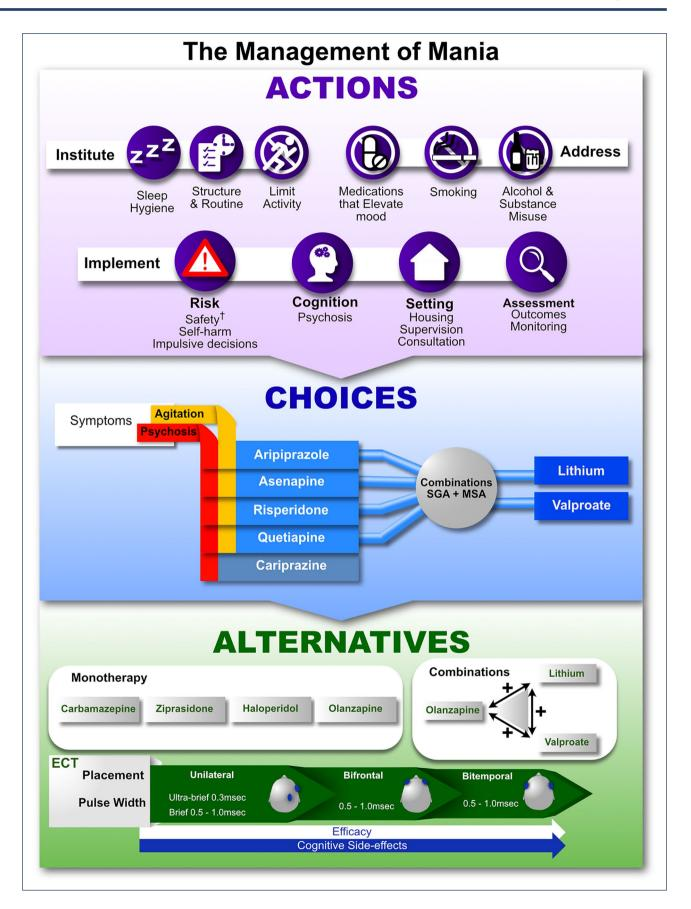


Figure 27. The management of mania.

Actions

Severe and acute mania is a psychiatric emergency. The individual may have reduced insight and is subject to impulsive and risky behaviour, and thus pose a risk to themselves and others. Therefore, management may require hospitalisation, and acute treatment to counter any behavioural disturbance.

The risk that mania poses should be assessed carefully († Consider inpatient treatment using mental health act). This includes risk to self and others, and an appraisal needs to be made of future risky decision making that may, for example, impact the individual's reputation. In addition, it is important to assess the individual's insight and also determine whether they are experiencing acute psychotic symptoms in the context of mania. This again will determine whether other Actions are possible and what treatments can be implemented and in which setting this is most appropriate. Assuming the individual is accepting of management strategies and amenable to persuasion, it is important to institute measures that reduce arousal, provide structure and routine, limit activity and ensure restoration of normal sleep. Medications that may be contributing to manic symptoms, along with alcohol and substance misuse, should be stopped and a suitable assessment should be conducted so as to determine the best setting for management and the degree of supervision required.

Choices

Once the appropriate *Actions* have been implemented, three elements need to be treated: mania, agitation and psychosis. The latter two may not be present but if agitation or psychosis are present then they will need targeted treatment (see Table 14). The *Choices* take into consideration treatment of all three components (mania, agitation, psychosis) whenever possible. Monotherapy is preferable as is oral administration where the individual is agreeable. All the indicated *Choices* also serve as antipsychotics, though severe psychosis may require additional medication. All of them also serve to quell agitation with the exception of cariprazine, which is untested in this regard. Antipsychotics may cause akathisia and exacerbate agitation, so this side effect must be carefully monitored and managed with dose adjustment if necessary. If monotherapy is insufficient, second-generation antipsychotics can be combined with a mood-stabilising agent (MSA) such as lithium or valproate and as the symptoms subside a MSA should be considered alongside any SGA already in place in order to transition to maintenance and prophylaxis. However, if the symptoms do not subside then *Alternatives* need to be considered.

Note: Olanzapine has not been featured either as monotherapy or in combination, even though, in terms of efficacy, the meta-analysis by Cipriani et al., 2011 placed it among the most efficacious agents (alongside risperidone and quetiapine and haloperidol). The reason for this is that its propensity for metabolic side-effects when administered long-term makes it highly undesirable in terms of its risk versus benefit and in practice, medications that are commenced acutely are often maintained for medium to long-term. Furthermore, given the many options, olanzapine has been positioned as an Alternative.

Table 14. Pharmacotherapy for agitation.

Route of administration	Monotherapy
Oral	Asenapine ^a
	Risperidone ^b
	Quetiapine
	Haloperidol
Intramuscular	Aripiprazole
	Olanzapine ^c
	Haloperidol
	Combinations
	Haloperidol + Midazolam
	Haloperidol + Promethazine

^aSublingual.

Alternatives

Monotherapy should be given preference over combinations where possible, because of better compliance and fewer adverse effects. The monotherapeutic *Alternative* agents with efficacy in mania range from the anticonvulsant carbamazepine through to the atypical antipsychotic olanzapine and also include ziprasidone and haloperidol, providing a variety of means of administering these medications. If monotherapy is unsuccessful or treatment is being added to existing mood-stabilising agents, combinations can be trialled involving lithium, valproate and olanzapine, all of which can be combined as dyads (OL + Li, OL+VA, Li + VA). ECT is also a useful *Alternative* to bear in mind and though it is uncommonly used to treat mania, it is an efficacious strategy especially when urgent treatment is required (OL = olanzapine; VA = valproate; Li = lithium).

significant role that chronobiological mechanisms are thought to play in the pathogenesis of bipolar disorder (Gershon et al., 2019). Healthy diet and exercise also help institute routines and normalise sleep (e.g. avoiding caffeine

at night-time and ensuring healthy routines by expending excess energy). In addition, it is essential that medications that can lower mood are withdrawn and that unhealthy lifestyle habits are moderated (e.g. reducing alcohol intake,

^bAlso available as orally disintegrating formulation.

^cAlso available in wafer formulation.

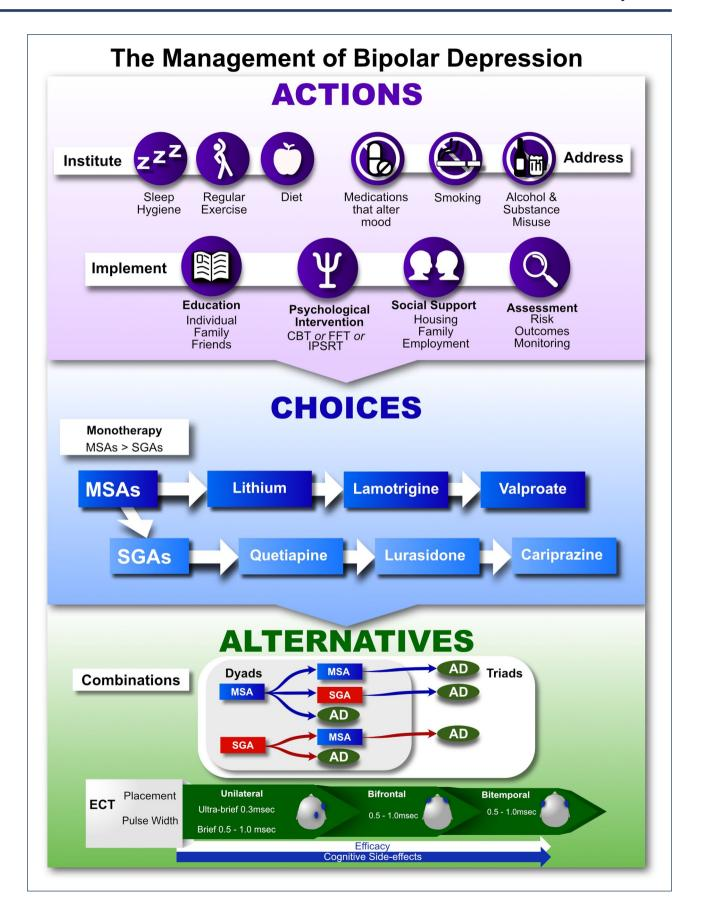


Figure 28. The management of bipolar depression.

This schematic summarises the treatment recommendations for the management of bipolar depression. It begins with measures that are necessary and form a foundation for specific treatment strategies.

Actions

Management begins with Actions that need to be undertaken to facilitate functional recovery. These Actions have been categorised further into those that have to be instituted largely by the patient such as lifestyle changes, those that must be addressed, often jointly with a specialist, such as the cessation of smoking and substance misuse and those that must be implemented such as psychological interventions and psychoeducation – usually necessitating the involvement of a psychologist and other mental health care staff such as case managers and social workers. These three groups of Actions are considered essential for the management of major depression.

Choices

Building upon the foundation provided by the *Actions*, further pharmacological interventions – termed *Choices* can be considered should they be needed. The clinician can choose from the agents listed, which have been ranked giving mood-stabilising agents (MSAs) primacy over second generation antipsychotics (SGAs). This preference is based on both efficacy and tolerability. In the pharmacotherapy of bipolar depression, it is critical to bear in mind the long-term management of the disorder, and therefore, potential mood stabilising properties and long-term tolerability are important considerations. Within the various monotherapy *Choices*, mood-stabilising agents are also given preference because their blood levels can be carefully monitored.

Overall, lithium is the first Choice followed by lamotrigine and valproate and among the SGAs quetiapine is first Choice followed by lurasidone and cariprazine.

However, it is important to note these differences are subtle and in essence, any one of these Choice agents is suitable.

Alternatives

Once suitable Choice agents have been trialled, if a satisfactory response has still not been achieved, several management options are available to achieve a suitable response and full recovery. These Alternatives include combinations of mood-stabilising agents and SGAs and antidepressants, both as dyads and triads. Once again, preference should be given to fewer medications and therefore dyads are regarded as preferable to triads. MSAs are given preference and so combinations initially begin with these agents. Each of the three groups can be combined and so 5 options are possible (excluding dyads of two SGAs, and two ADs, and allowing for an MSA and SGA to be combined reciprocally).

Triads can then be formed by extending some of these dyad combinations by adding an AD where this has not already been prescribed. Note once again combinations of more than one SGA or AD are not advised.

Note: Among these Alternatives, the various combinations have a particular sequence and where possible, this should be adhered to. The MSAs and SGAs used in these combination dyads and triads should, in the first instance, include Choice agents. However, many other combinations can also be trialled if need be, and after appropriate pharmacotherapeutic strategies have been trialled, ECT, which is widely available and has a long-standing track record, may be considered. For ECT, the recommended placement and pulse width options have been outlined and the order in which these should be considered has been specified to minimise cognitive side effects.

avoiding substance misuse and stopping smoking – using, for example, nicotine replacement therapy).

At the same time, it is important to provide suitable psychoeducation both to the individual and where relevant, to family and friends. This is particularly important if the illness is new and the patient is treatment naïve. It is important to inform patients that the treatment of bipolar depression requires a multipronged approach in which, in addition to instituting *Actions* that normalise biological rhythms and metabolism, and addressing substances that alter mood, it is necessary to engage with psychological treatment and examine sources of stress, such as financial and relationship pressures. Where necessary and available, assistance with special support may need to be provided, for example, by engaging a social worker or by referring to social services (e.g. housing or employment).

Key among the *Actions* is the implementation of psychological treatment (CBT, FFT or IPSRT, see section 6. 'Treatments') and referral to a specialist should be made as soon as is practicable. Note, a suitable assessment and formulation should provide an indication of what kind of therapy is most likely to be of benefit. In instances where this is not immediately evident, an in-depth psychological assessment may be necessary. In practice, referral for psychological input regarding the management of an episode of bipolar

depression can be a useful starting point for the institution of long-term psychological interventions for relapse prevention (see below).

Finally, assessment measures should also be put in place at the beginning of management to ensure the illness and outcomes of treatment are adequately monitored and any associated risk, such as that of suicide is regularly assessed.

It is important to establish that monitoring symptoms, treatment and outcome is an essential component of management and that engagement with formal assessment is a key component of laying a solid foundation for subsequent treatment.

Choices. The treatment of bipolar depression often takes weeks and months and so long-term tolerability is an important consideration, especially given that once the acute depressive episode resolves, management transitions to maintenance and prophylaxis. Hence, long-term mood stabilisation is the aim, and for this reason mood-stabilising agents are preferable to second-generation antipsychotics, which carry the risk of metabolic syndrome. For the acute resolution of symptoms agents from both classes have similar efficacy, however SGAs may be slightly faster (possibly because of easier administration) and within the two classes of agents there is a slight gradient of efficacy from lithium to lamotrigine to valproate and from quetiapine to lurasidone to

Table 15. Further options for the treatment of acute bipolar depression.

Monotherapy	Carbamazepine Olanzapine
Adjunctive	Asenapine Armodafinil Levothyroxine

cariprazine. Clearly, a number of monotherapy *Choices* can be trialled before selecting agents from the many other options available.

Alternatives. Before considering combinations of moodstabilising agents and second-generation antipsychotics it is important to ensure that each medication has been prescribed optimally. Combination therapy has been found to be effective in the management of bipolar depression and both combinations of two medications (dyads) and three medications (triads) can be trialled.

Combination dyads can be achieved by adding an MSA to an MSA, an SGA to an MSA, or an AD to either an MSA or an SGA. The two combinations that do not include an AD can be converted to 'triple' therapy by adding an AD creating an MSA + MSA + AD combination and an MSA + SGA + AD combination (see Figure 28). Clearly such combinations need to be constructed gradually and step-by-step while monitoring for interactions and side-effects.

Further *options* include treatments that have some evidence and those that are experimental (see Table 15).

Finally, if pharmacotherapy is insufficient or psychotic symptoms are present, then ECT is an option and this can be administered as it is for major depression; and titrating for efficacy against side effects, and graduating as necessary from unilateral (ultrabrief and brief) through to bifrontal or bitemporal.

Combinations. Where possible, monotherapy should be the goal of pharmacotherapy. However, in the management of acute bipolar depression, combinations are often necessary. In practice, given the number of monotherapy Choices, several courses of monotherapy can be trialled before combinations need to be considered. However, combinations may be considered much earlier as an Alternative if partial response has been achieved with a Choice monotherapy agent. In these instances, the addition of another MSA or SGA would be the first step towards a double-therapy combination, or alternatively an antidepressant can be added to either an MSA or an SGA to achieve the same. On occasion, triple-therapy may be needed (two MSAs + an antidepressant, or an MSA + an SGA + an antidepressant, see above). It is important to note that prior to embarking upon any combination medication regimen, it is essential to ensure that any chosen medication that is already being prescribed is optimised by checking compliance and, where possible, measuring blood levels.

Detailed assessment and implications for treatment. While the bipolar I versus II distinction that is based primarily on the severity of manic symptoms has been used to guide treatment for many years, we argue that a more nuanced approach should be adopted which draws on a range of additional clinical factors. Below we set out the factors which should be assessed and their implications for treatment.

Severity and subtype of depression. No trials have specifically examined the utility of different pharmacological agents depending on subtype of bipolar depression (e.g. atypical or melancholic). Large trials have examined differential responses to different antidepressants in unipolar depression but found no significant interaction between subtype and treatment (Uher et al., 2011). However, it is argued that DSM melancholia identifies a large group of patients and is not sufficiently specific (Parker et al., 2017). Extremely severe, suicidal or melancholic (with psychomotor features) depression may be a presentation in which venlafaxine, or other SNRIs or TCAs, are appropriate despite the clear link between these agents and an increased risk of TEAS in patients with mood disorders (Post et al., 2006). If used, there should be very close monitoring for early signs of TEAS and these antidepressants should not be used without co-prescription of an adequate dose of an agent with evidence of antimanic effect (Parker et al., 2019).

Characterisation of past episodes of mood elevation. Moving away from the bipolar I/II dichotomy allows for assessment of past episodes of mania in several dimensions. This then influences treatment decisions when treatment of the depressive episode is being considered. We suggest the following:

1. If episodes have been of brief duration and mild then even if switching occurs, this tends to be to episodes which are similar in nature to previous episodes (Bond et al., 2008), and it is therefore unlikely to be debilitating for the patient. In other words, the risks of switching are less of a factor in the treatment decision. In this circumstance, antidepressants should be used either in combination with a mood stabiliser or, in cases where previous elevation has been particularly mild and brief, they can be used on their own. Lamotrigine monotherapy is also more appropriate when previous episodes of mood elevation have been mild, while in the case of more severe previous episodes of elevation, co-prescription of an agent with greater proven prophylaxis against mania is recommended and antidepressants should be used with greater caution (note: particular care is needed when combining lamotrigine with valproate).

Recommendation Box 5	. Administration of antidepressants in bipolar disorder	Grade	
General considerations			
5.1	The use of antidepressants in the treatment of bipolar disorder should be overseen by a psychiatrist where possible.	CBR	
5.2	The clinical risks versus benefits of antidepressants in treating bipolar depression should be determined on an individual basis.	CBR	
Treatment			
5.3	Adjunctive antidepressant therapy should be used cautiously in the treatment of bipolar depression when there is a history of antidepressant-induced mania, current or predominant mixed features, or a history of rapid cycling.	EBR III	
5.4	Antidepressant monotherapy should be avoided in bipolar disorder	EBR III	
Treatment emergent affective switch (TEAS)			
5.5	Upon commencing antidepressants, patients with bipolar disorder should be closely monitored for symptoms of mania, and if these emerge then antidepressant therapy should be discontinued. Psychoeducation should be provided so that patients, family and friends can identify early warning signs of mania and/or mixed symptoms.	CBR	
5.6	Antidepressant therapy should be avoided in bipolar disorder patients with a history of rapid cycling and/or a high level of mood instability.	CBR	
5.7	The prescription of antidepressants should consider any past history of a TEAS.	CBR	

CBR: consensus-based recommendation; EBR: evidence-based recommendation.

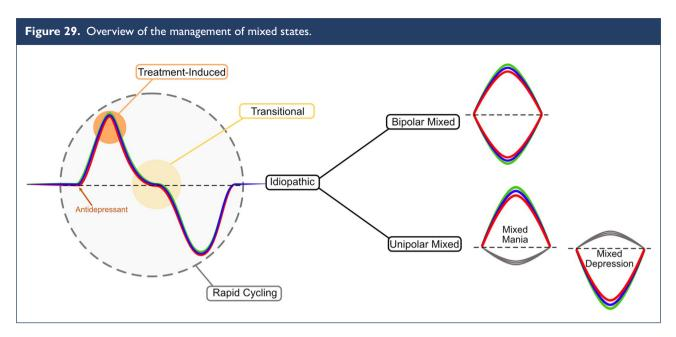
- Potential consequences of treatment-induced manic symptoms should be considered. For example, in certain occupations there may be particularly severe and long-term consequences compared with others. In such cases, prophylaxis against mania is particularly important and should be the primary consideration, and antidepressants should be used with much greater caution.
- 3. If episodes have been of particularly sudden onset then this should prompt greater concern and greater emphasis on the need for effective anti-mania prophylaxis, with greater caution regarding the use of anti-depressants. Conversely, if onset has in the past been gradual with, for example, onset following a period of sleep disturbance, then this can be monitored and addressed if it occurs. The treatment of the depressive episode may then include the prescription of an AD also depending of course on the severity of the depression (see above).

8.3. Mixed states

The management of mixed states is complicated, first because of the complex nature of mixed mood states, which are intrinsically capricious and difficult to define, and second because of a paucity of evidence. Management is fundamentally dependent upon how mixed states are diagnosed, and, given that the classification of mixed states is in a state of flux because of the dramatic change from DSM-IV to

DSM-5, in which mixed episodes were replaced by mixed features, evidence relating to mixed states varies depending upon which classification has been used (see 'Mixed states' in section 2.3.). The relatively recent change to 'mixed features' means that long-term evidence is not yet available and the extant clinical trial evidence has examined different kinds of mixed states – making interpretation and comparison extremely difficult.

Research studies using DSM. In DSM-IV, mixed states were captured as mixed episodes – on par with bipolar depression and mania. These episodes were codable and therefore reliable information could be gathered. However, the definition of a mixed episode was impractical as it required both a full depressive and manic episode to occur concurrently. In practice, mixed episodes were usually subsumed within mania, and most clinical trials included mixed patients as part of the manic syndrome. This is one reason why data specific to the management of mixed symptoms are sparse. Comparison of research across the two taxonomies is difficult because, while the threshold for a mixed episode, as defined by DSM-IV, was unnecessarily high, the threshold for mixed features as specified in DSM-5 is modest and, more importantly, lacks specificity - as only three symptoms from the opposite pole are required. Furthermore, the role of key overlapping symptoms (e.g. distractibility, irritability and agitation) is unclear (but currently excluded in DSM-5) and therefore, at present, mixed states can be defined in a multitude of ways. Broadly speaking, mixed



The management of mixed states is complicated and therefore a structured approach is necessary. At the outset it is important to exclude alternative causes for a mixed state presentation (e.g. treatment-induced mixed state). Once it has been established that the mixed state is *idiopathic* then it is necessary to determine its composition with respect to the distribution of manic and depressed symptoms. An equal distribution of both depressed and manic symptoms is termed *bipolar mixed* but, when the distribution is skewed towards one pole, it is described as *unipolar mixed* and this can be further specified as either *mixed mania* or *mixed depression* (these approximate to DSM-5 mania and depression with mixed features, respectively). For the purposes of management, it is useful to identify these three subtypes as each requires slightly different treatment considerations (see Figure 30).

symptoms (those that are predominantly from the opposite pole of illness) can occur in the context of either mania or depression, creating mania with mixed features or depression with mixed features, and instances in which symptoms from both poles are present in significant numbers can presumably be defined as either (Malhi, 2013).

A pragmatic approach to diagnosing mixed states for treatment. In the MDcpg²⁰²⁰ we have adopted a pragmatic approach in which a mixed state is any mood state in which symptoms traditionally described as belonging to either mania or depression are present alongside symptoms conventionally thought of as belonging to the other pole. We have not set an arbitrary threshold per se, and therefore to qualify as a mixed state even one symptom from the opposite pole may be sufficient. For example, a depressive syndrome in which the individual has guilt, anhedonia, low mood, suicidal ideation, hopelessness and poor sleep but also has marked accelerated thinking or heightened energy and agitation would qualify as having a mixed state. The key here, as with all mood episodes, is functional impairment.

We recommend that initially a mixed state is further characterised according to subtype, so that treatment can be guided. For example, 'induced' mixed states can be simply managed by withdrawing the treatment that has initiated a mixed state. In the same vein, once a cycling, transitional or treatment-induced mixed state has been excluded as the

cause, the targeted treatment of a genuine (idiopathic) mixed state can be approached using a combination of paradigms including the ACE model, the severity of illness, predominant features and, where relevant and available, knowledge of past treatment response.

For the purposes of treatment, mixed states can be divided into two groups. The first, where there is no preponderance of symptoms from either pole (a bipolar mixed state) and a mixed state in which there is a preponderance of one pole or the other (unipolar mixed state). The latter is further divided into a depressive mixed state or manic mixed state depending on the preponderance of symptoms. This then allows three pathways of treatment as depicted in the management of mixed states (Figure 29). As per other mood states (e.g. major depression, bipolar depression, mania) the management of mixed states also commences with Actions which are roughly the same as those for the acute and maintenance phases of bipolar disorder. However, a notable and important difference is that of stopping treatments that can exacerbate a mixed state, in particular, antidepressants in the case of a manic mixed state.

Actions. Psychoeducation and structured psychological interventions are particularly important in the management of mixed states, where the outcomes have, thus far, been poorer as compared to treating bipolar depression or

mania. Mixed states are associated with a higher likelihood of suicide, and therefore, therapeutic engagement is essential. Making patients and carers aware from the outset, that mixed states are complicated and challenging to manage is important, and it is essential that expectations are moderated accordingly. In practice, mixed states can often be confused with personality disorders and missed altogether because of comorbid substance misuse (Coles et al., 2019). Mixed states can also be particularly challenging to manage for carers and health professionals because, when patients are in a mixed state, their behaviour can be unpredictable and erratic, with often inexplicable changes in emotion and activity and they can also be overly irritable. For example, while stating they are depressed, they can become overactive, momentarily elated or demanding. Such behaviour may be confusing for carers who may not appreciate the distress the individual is experiencing. When this occurs, it is important to listen to, and appreciate, the feelings of carers and clarify that the patient's seemingly irrational behaviour is part of the clinical picture. Hence why sophisticated psychoeducation is particularly important and should include the family.

Choices. Due to a lack of evidence, no agents can be specifically recommended with a high degree of confidence for the management of mixed states per se. Hence, the recommendations here are based on an amalgam of studies conducted in a variety of mixed mood states, along with extrapolation from the treatment of mania and bipolar depression combined with clinical experience. The principal aim of treatment in the management of mixed states is the same as that in the treatment of mania and bipolar depression, namely, to treat acute symptoms and achieve mood stabilisation. However, an important difference that sets the management of mixed states apart is the risk of creating contrapolar symptoms. In other words, overshooting and exacerbating the mixed symptoms. Therefore, it is useful to conceptualise two processes taking place in unison.

First is the treatment of acute symptoms and ameliorating their severity, and the second, involves ensuring that existing symptoms are not exacerbated, and new symptoms are not created. Clearly, this is inherently difficult and hence why the backbone of pharmacotherapy for mixed states is that of mood stabilisation, using agents that have both antimanic and antidepressant properties. It is important to note this is essential, regardless of the predominance of symptoms, and hence why agents that have both antidepressant and antimanic properties and have mood stabilising properties provide the basic axis for management. Three agents fall into this category – lithium, valproate and quetiapine, and depending on the past history of the individual and their suitability to each of these medications, one of these should be prescribed to ensure contrapolar symptoms are not generated and mixed symptoms are not exacerbated.

For bipolar mixed states, one of these agents may suffice; however, in some cases, it may be necessary to administer combinations such as lithium + quetiapine, or lithium + valproate. Medications that have some evidence to suggest effectiveness in both mania and depression can also be used in bipolar mixed states, such as cariprazine and ziprasidone. Note, these two medications can also be used in either mixed mania or mixed depression. Additional *Choice* agents include aripiprazole and asenapine, both of which have efficacy in mania and some early signals of efficacy in mixed mania. Similarly, lurasidone, which is indicated for bipolar depression, can be used for the treatment of mixed depression.

Where possible, monotherapy is desirable. However, given the complexity of mixed states with the concurrent need to treat symptoms, and prevent the exacerbation of others, usually combinations are necessary. Among the various recommended *Choice* agents, specifying a sequence is difficult but subtle preferences are indicated in The Management of Mixed States figure (Figure 30).

Alternatives. There is evidence for combination strategies and also the use of agents that otherwise have significant side effects, such as olanzapine, and these are included as Alternatives if Choice agents and combinations of these are unsuccessful. However, in addition, it is important to note that ECT is effective in both mania and depression and therefore it remains a useful Alternative for consideration, once reasonable pharmacotherapeutic strategies have been trialled. Again, it is important to emphasise that although antidepressants may have some utility in the treatment of bipolar depression they should be avoided, if at all possible, in the management of mixed states as should stimulants, which should be avoided altogether.

8.4. Maintenance

The maintenance phase of bipolar disorder follows the remission of acute, depressive, manic or mixed symptoms. It is the phase in which the focus of management shifts to maintaining euthymia and mood stability and preventing the occurrence of an acute episode of illness. It is therefore the phase of illness that is also concerned with prophylaxis, and is without doubt, the most important phase in the management of bipolar disorder. This is because only during maintenance can psychological therapies be engaged to their full extent. It is the phase in which recovery can be galvanised and interventions that enhance resilience can be administered. However, it is also the phase in which there is greatest likelihood of relapse because of nonadherence and the resumption of activities and habits that can precipitate an acute episode (e.g. returning to work and taking on additional stress and resuming alcohol and illicit substance intake). When feeling well, individuals are more likely to miss appointments with their psychiatrist or psychologist

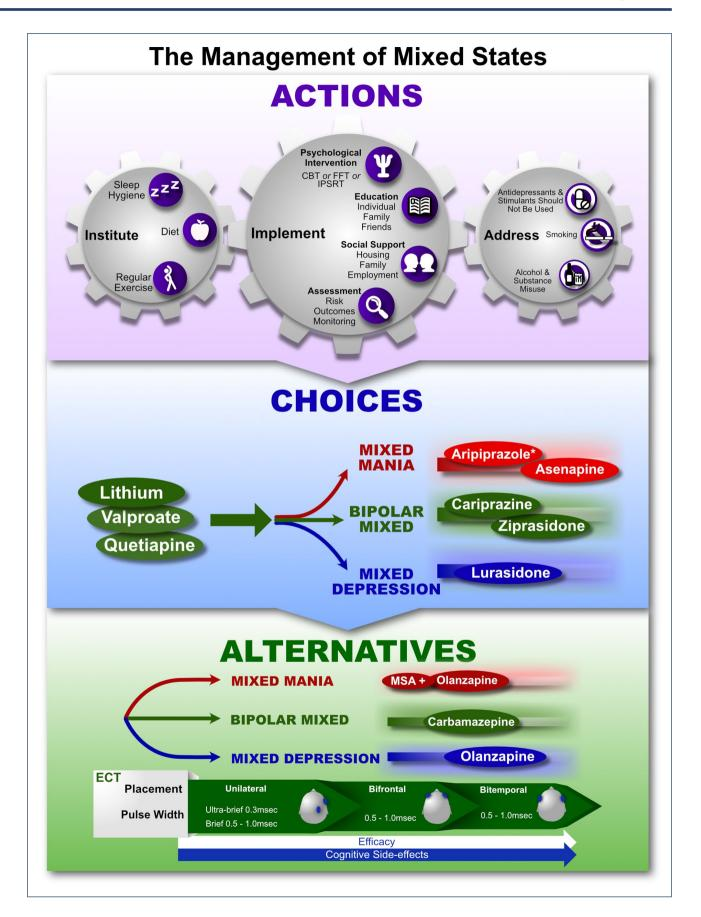


Figure 30. The management of mixed states.

The management of mixed states is complicated because it encompasses elements of the treatment of mania, bipolar depression and mood stabilisation.

Actions

It is vital to have a firm foundation for the management of mixed states. It is therefore important to institute good habits involving sleep hygiene, regular exercise and a healthy diet. Excess alcohol, substance misuse, smoking, energy drinks and excessive caffeine need to be addressed but the most critical step is the cessation of medications that destabilise mood such as antidepressants and stimulants. Psychoeducation is especially important because of the complexity of the presentation and the challenges it poses for treatment. Risk assessment is also critical and where available psychological interventions should be initiated as soon as possible.

Choice

Agents that have equipotency across both mania and depression should be administered first to achieve mood stability and prevent the development of contrapolar symptoms. Therefore lithium, valproate and quetiapine monotherapy are *Choice* agents in this regard. Then if treating a *bipolar mixed* state these can be substituted if need be with cariprazine or ziprasidone monotherapy or combined, if monotherapy is unsuccessful. To treat *mixed mania*, aripiprazole or asenapine can be added to one of the mood-stabilising agents and similarly, lurasidone can be added to treat *mixed depression*.

Alternatives

If the suggested Choice agents are unsuccessful (as monotherapy or in combination) then further combinations of Choice agents can be trialled in the first instance. And depending upon the mixed state subtype, additional agents can be prescribed. For a bipolar mixed state, carbamazepine is a potential Alternative and, for mixed mania, olanzapine may be effective (in combination with a mood stabiliser). Olanzapine can also be prescribed to treat mixed depression. However, the side effect profile of olanzapine is of concern and long-term prescription should be avoided if at all possible.

Finally, it is important to note that ECT is a useful option for the management of mixed states as it has potent actions against both manic and depressed symptoms.

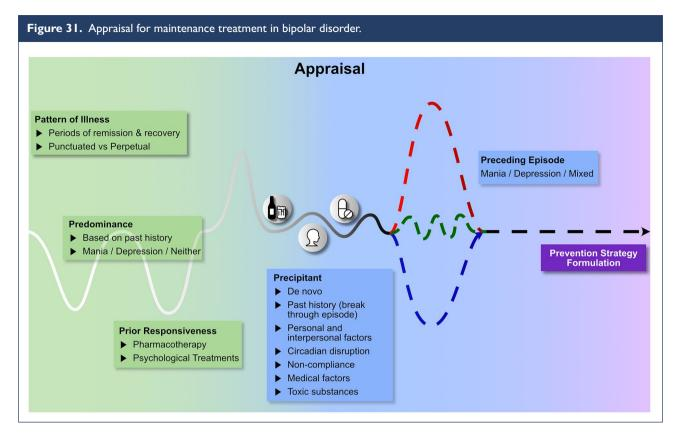
and are more inclined to stop medication or moderate their medication dosages because of side effects and the belief that medication is no longer necessary or needed. These are significant risks and so it is critical that follow up is maintained and patients are educated regarding cessation of treatment. Instead, it is important that they are encouraged to focus on enhancing resilience to reduce the likelihood of future relapse.

The Actions in maintenance therapy are much the same as in other phases of the illness in terms of needing to focus on sleep, exercise and diet, stopping treatments that could cause or contribute to mood instability, and instituting psychosocial measures alongside education. However, whereas previously in the management of bipolar depression or mania there is a clear end point, namely remission of the episode, in the maintenance phase of bipolar disorder there is no end point per se, and instead a long-term view needs to be adopted. For this, it is necessary to set realistic goals and in order to achieve these, regular monitoring is required, and the process of evaluation and adjustment has to be ongoing, more so than in any other phase of bipolar disorder. Establishing a good therapeutic relationship for the maintenance phase of treatment is critical, so that the treating clinician understands the nuances of the patient's illness and the patient is able to develop trust. As bipolar disorder is a lifelong illness, continuity of care is essential. However, sometimes care has to be transitioned to a new doctor and this requires careful discussion and the identification of a new doctor that 'fits' with the patient.

Another key consideration in maintenance therapy is when to transition from adopting an acute perspective on treatment to a long-term view, and when to institute medications that have predominantly mood stabilising and prophylactic actions as opposed to immediate treatment of acute symptoms. Even more specifically, it is critical to determine which strategies to employ, and what specific treatments need to be in place. This is a necessarily complex process that begins with a detailed clinical appraisal of all aspects of management as the person begins to improve and the symptoms of an acute episode of illness begin to remit.

Principal considerations. As the symptoms of an acute episode remit, and treatment attention switches to that of maintenance therapy, it is important to take note of the recent episode from which the maintenance phase of the illness emerges; in other words, whether the person is recovering from mania, depression or a mixed mood state. Simultaneously, it is important to consider the precipitants that led to this particular episode. Was it the first episode (i.e. a de nouveau episode of depression or mania)? Or does the person have a past history, such that the recent episode has occurred in the context of ongoing treatment (a breakthrough episode). Of course, it is possible that the person has simply stopped their treatment, and this too is an important consideration. Hence, it is also important to consider personal factors, namely whether the person believes they need treatment (of any kind), and whether they are likely to adhere to treatment as prescribed.

It is also necessary to consider the prior responsiveness of the illness to treatment, and in particular, which treatments have been utilised for recent episodes of depression or mania, both psychological interventions and pharmacotherapy, and to what extent they have worked. Collating and synthesising all this information is critical, because it



The long-term management of bipolar disorder is arguably the most important and definitely the largest component of therapy in terms of time. It is therefore worthwhile investing significant effort into planning the long-term management of bipolar disorder, which includes maintenance and prophylaxis. Specific recommendations are provided in the management figure (Figure 32). However, prior to implementing the necessary treatments, it is important to formulate an appropriate prevention strategy. This requires appraisal and involves gaining an appreciation of the nature of the illness, and then on the basis of this, determining likely outcomes so as to anticipate these and prevent them. Appraisal involves mapping the pattern of the illness, its predominance in terms of symptoms, evaluating its prior responsiveness, then determining what has precipitated the recent episode – taking into consideration the nature of the preceding episode. By collating this information, it should be possible to prognosticate what is the likely pattern of illness in the future, and on this basis, plan a prevention strategy accordingly. For example, if the most recent episode is that of depression and the past pattern of illness has been that of repeated depressive episodes separated by relatively long periods of recovery (achieved with combinations of medications), it is likely that the same strategy will be necessary. Future prevention should therefore focus on ensuring there is sufficient prophylaxis against depression, especially as the patient recovers, and that the individual remains engaged with treatment. If tolerability issues or ongoing compromise because of medications is a significant concern, then medications should be selected accordingly to ensure the individual is able to continue with treatment long term and remain well. Understanding the nature of the illness, in particular its past history, is critical to understanding its future course and likely responsivity to treatment.

helps guide the formulation of a prevention strategy and it is essential to be armed with this knowledge before considering specific treatments and treatment strategies (see Figures 31 and 32).

Actions

Psychosocial and general medical health. As mentioned, the maintenance phase of bipolar disorder is an excellent opportunity for psychoeducation and psychological interventions such as CBT, family focused therapy, interpersonal and social rhythm therapy, and support from family and friends. It is therefore important that the individual is engaged with the appropriate therapist such as a psychiatrist or psychologist and has access to other health professionals as necessary, such as a social worker or a community mental health nurse. The general

medical health of the individual is also important and so regular engagement with their General Practitioner is also necessary.

Apart from actively engaging in therapeutic strategies, it is also important to monitor the individual's mental state and functioning, and therefore regular clinical follow up is essential. Such assessments should include detailed evaluation of symptoms, side effects and functioning, and ongoing clinical assessment can be aided by making use of technological means of monitoring (see 'Digital therapies' in section 6.1). The specific psychological therapies that are evidence based for maintenance and prophylaxis of bipolar disorder include group Psychoeducation, CBT, IPSRT and FFT (Miklowitz et al., 2020; Murray, 2018).

There is evidence that risk of recurrence increases with the number of prior episodes of bipolar disorder and a greater number of episodes is also associated with more chronic

symptoms, and functional impairment (Tremain et al., 2020b). Number of episodes may also moderate the response to treatments, particularly adjunctive psychosocial treatments. For example, an early trial of CBT for bipolar disorder (Scott et al., 2006) found a bifurcation at 12 episodes: adjunctive CBT was superior to treatment as usual in participants with fewer than 12 previous episodes, but less effective in those with more episodes. Much remains unknown about treatment implications of the long-term trajectory of bipolar disorder (Tremain et al., 2019, 2020a), but clinicians should be mindful of the additional challenges likely to confront patients with a long history of relapses, growing chronicity and psychosocial challenges. In some cases, living well despite ongoing symptoms may be a reasonable goal, and the focus of psychological work may shift to values-based and self-compassion work (Murray et al., 2017).

Choices

Pharmacotherapy. The use of medications to maintain mood stability and prevent a recrudescence of an acute episode is a difficult and complex process. As discussed in the general principles of maintenance management, a detailed appraisal is needed of the most recent episode, its treatment and the nature of past episodes and their treatment in order to formulate an appropriate maintenance and preventative strategy (see Figure 31).

This information is essential as it informs which medications have been previously successful and which have not, and thus, which medications remain as available options. It is also useful to know which treatments have been ineffective and caused problems and may need to be avoided. Therefore, a thorough appraisal provides an indication of which strategies are most likely to be helpful, and may also give valuable insights into whether, for example, combinations of interventions are necessary.

Figure 32 shows the various agents available for maintenance and prophylaxis and broadly notes their efficacy relative to the phases of bipolar disorder. Reading from left to right, it also provides a rough guide to the order in which medications should be considered, reflecting their strength of evidence and relative efficacy in relation to one another. Note that the chart comprises three overlapping areas shown by different colours - namely, depression, mania and both. A key consideration at the outset is to determine whether efforts to prevent future episodes need to be focused on one of these particular phases. This has been termed *polarity predominance* and it is best determined on the basis of reviewing past history. For example, individuals who have had predominantly depressive episodes are described as having a predominantly depressive polarity, and therefore, maintenance medication for such individuals can be weighted towards preventing depression. However, alongside the overall predominance of polarity based on past episodes, it is important to consider the most recent

episode from which the individual is recovering. Clearly, if the recent episode is mania, then the medications that have been used to treat the acute symptoms of mania will need to be gradually substituted or stopped in order to transition to medications that will provide prophylaxis against depression. This can be thought of as a treatment journey that requires determining a starting point and identifying where the various treatments are likely to lead and ultimately end. The steps that need to be taken to make this 'journey' can then be mapped and instituted by titrating medications accordingly. So, for example, if transitioning from acute mania to prophylaxis that is geared to providing mood stability and prevention of depression, then many of the acute antimanic agents may need to be stopped, a mood stabiliser will need to be introduced, and additional antidepressant medication may need to be instituted. When considering the steps along this treatment journey it is necessary to review which treatments are available and which have been successful. In other words, medications that have been trialled in the past may not be options, and so treatment needs to be planned with a clear understanding of both the patterns of illness, and patterns of response. On top of this, patient preferences also need to be considered. For example, some patients are especially sensitive to weight gain, while others may be intolerant of medications that cause even mild sedation. Therefore, treatment needs to be carefully planned with these considerations in mind and it is subject to constant revision based on ongoing assessment.

Figure 32 shows that lithium is the preferred *Choice* for long-term therapy and that this should be given initial consideration whenever planning maintenance therapy. This is because lithium provides prophylaxis against both depression and mania and can be monitored (Malhi et al., 2016b). The choices for monotherapy, where both depression and mania need to be prevented, include lithium, valproate, quetiapine and asenapine, with the latter two (valproate, quetiapine) having better evidence for the prevention of depression. In general, mood stabilisers are given preference when prescribing maintenance therapy, because of their better tolerability, but if there is a preponderance of mania, then aripiprazole (long-acting injectable formulation if adherence is a problem) is a suitable choice, whereas if depression predominates, then lamotrigine may be more suitable. However, in many instances, combinations are needed and therefore, lithium can be combined with quetiapine, or quetiapine can be combined with valproate, or where there is a greater likelihood of future episodes of mania, lithium can be combined with aripiprazole.

Alternatives. If Choice agents, either as monotherapy or combinations, are unsuccessful in maintaining mood stability, then several Alternatives can be trialled (see Figure 12). Once again, if there is equal emphasis to be placed on both prophylaxis of mania and depression, then carbamazepine

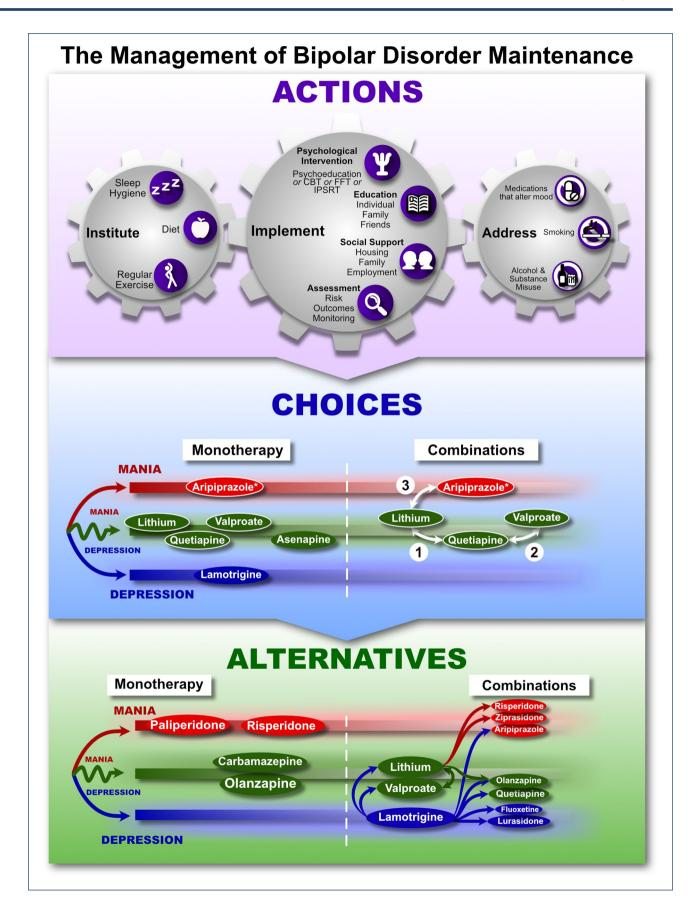


Figure 32. The management of bipolar disorder - maintenance.

This schematic summarises the treatment recommendations for the maintenance management of bipolar disorder. It begins with measures that are necessary and form a foundation for specific treatment strategies.

Action

Management begins with Actions that need to be undertaken to maintain functional recovery. These Actions are shown as parts of interconnected cogs emphasising the cyclical nature of bipolar disorder and the normal vicissitudes of mood and the need to maintain emotional regulation. The Actions have been categorised further into three broad types. Some Actions can be instituted largely by the patient such as lifestyle changes (e.g. regular exercise, diet and sleep hygiene). Others may involve referral to a specialist to address challenges such as cessation of smoking, alcohol and substance misuse and the withdrawal of medications that alter mood. Finally, Actions that ideally must be implemented include providing psychoeducation, organising social support (housing, relationship and employment issues), and commencement of an evidence-based psychological intervention (group Psychoeducation, CBT, IPSRT or FFT, see above). These three interdependent sets of Actions are considered essential for the successful long-term management of bipolar disorder.

Choices

Actions, if implemented correctly, provide a solid foundation upon which to focus on the pharmacotherapy of bipolar disorder. It is important to note that psychological interventions implemented as part of Actions must be continued and that pharmacological Choices are to be considered in addition to ongoing psychological treatment. Selection among the various Choices provided is determined by a number of factors that have been summarised separately under Appraisal (see Figure 31). These considerations are critical when transitioning from acute treatment to maintenance and prophylaxis, and they will be key determinants of the selections made. In the schematic, monotherapy is once again preferable to combination strategies and medications are displayed reflecting their relative efficacies for mania, depression or both phases of the illness. The latter refers to agents that have near equal efficacy in maintaining mood stability and preventing future relapses for both mania and depression. These agents are therefore also suited to instances in which there are mixed states. Maintenance monotherapy places lithium in pole position followed by valproate, quetiapine and asenapine. The mood stabilisers are preferable because of their better long-term tolerability profile (note: asenapine is more complicated to administer than other agents). Where there is a preponderance of mania, aripiprazole is a suitable Choice and conversely where there is a preponderance of depression, lamotrigine may be a suitable option for monotherapy. However, in most cases, combinations will be required and the three combinations that are most efficacious are lithium + quetiapine, valproate + quetiapine, and lithium + aripiprazole (* it is important to note that aripiprazole can be administered also as a long acting depot).

<u>Alt</u>ernatives

Once suitable Choice agents have been trialled, a number of Alternatives can be considered as monotherapy or in combinations, to achieve optimal mood stability and prophylaxis. For instance, where both mania and depression are prevalent, carbamazepine and olanzapine are options and where mania is the main concern, paliperidone and risperidone are options. In addition to these monotherapy Alternatives, a number of combinations can be considered, the foundation of which involves lithium or valproate or lamotrigine. To these agents, medications with additional antimanic and antidepressant properties can be added, and where there is a Choice, lithium is to be preferred over valproate because of the additional risks associated with valproate prescription in young women. Please note, although olanzapine + fluoxetine does have evidence and has been marketed as a specific combination [OFC], the poor long-term tolerability of olanzapine is a serious concern.

and olanzapine are options as monotherapy. Where mania is the main consideration, then paliperidone and risperidone can be trialled. However, in some instances, even these will be insufficient, and combinations may be necessary. For the purposes of combining medications, it is important to think of key, foundational medications around which the combinations are constructed. These include lithium, valproate and lamotrigine. To prevent both mania and depression, lithium can be combined with valproate, or either of these can be combined with olanzapine. Where there is a predominance of mania, lithium or valproate can be combined with risperidone or ziprasidone. Where depression is the main target in terms of prophylaxis, then lamotrigine can be combined with lurasidone, lithium or valproate, or it can be combined with quetiapine, olanzapine, or aripiprazole (increasingly recruiting an antimanic effect). Note, olanzapine should be prescribed with caution in this regard, because of its long-term metabolic side-effects.

9. Response to treatment

The MDcpg²⁰¹⁵ considered the assessment and management of a suboptimal response when treating a mood

disorder in detail, and while many of the principles still hold, the MDcpg²⁰²⁰ provides an important change in focus.

First, we discuss poor response to various treatments in the context of the overall management of a mood disorder. With respect to the implementation of therapeutic strategies (psychological, pharmacotherapy and physical treatments), we discuss their sequencing and in relation to pharmacotherapy, we introduce the concept of MIDAS, which attempts to enhance a poor response to achieve recovery. We also examine treatment non-response in greater detail and make a distinction between difficult-to-treat depression (DTD) and treatment-resistant depression (TRD). However, the most significant development is the shift in focus from 'poor response' and 'treatment resistance' to treatment responsivity with the introduction of the concept of channelling response. In channelling response, treatment is conceptualised as comprising channels of response and the aim of management is to identify and use the most relevant channel to achieve recovery.

9.1. Response

Clinically, the desired response to treatment is rapid improvement and restoration of normal functioning. In the

case of depression, the patient recovers from their depressive symptoms and returns to their normal duties. In contrast, by convention, the term response has been described in research trials as a 50% reduction in symptoms (usually gauged using a standard rating scale). In practice, this falls short of 'clinical improvement' and so recently there has been a shift towards emphasising the importance of *remission* (the absence of symptoms) and *recovery* (the restoration of normalcy with no need for ongoing treatment) and the resumption of normal functioning. Beyond this there are additional goals such as the prevention of future illness and the development of *resilience* (see section 5.1, 'Aims of treatment').

However, despite these meaningful developments with respect to the ultimate aims of treatment, in clinical practice and in research the most often discussed immediate goal remains that of response, and as a consequence, there is undue emphasis on inadequate response. The latter includes poor response, partial response and no response. Clinically, this focus on the lack of a suitable response translates into a preoccupation with the likelihood of a negative outcome.

9.2. Poor response

It is important to note at the outset that non-response is simply a special case of poor response. The latter is more widely used, and in most cases, poor response subsumes non-response. It is also important to acknowledge that in some cases a poor response may reflect either a complete misdiagnosis or an underlying irreversible cause for clinical depression (e.g. stroke, brain damage) that is not amenable to psychological and/or pharmacological remedies.

Technically, a poor response to treatment begins as soon as a therapy or intervention is deemed to be unsuccessful. Thus, it is an aspect of management that needs to be borne in mind at all times – and applies to all forms of intervention and treatment, including lifestyle strategies, psychological intervention, physical treatments and pharmacotherapy. However, most commonly, a poor response is considered in the context of pharmacotherapy and often equated to treatment resistance. Indeed, it is ostensibly the basis of treatment-resistant depression (TRD).

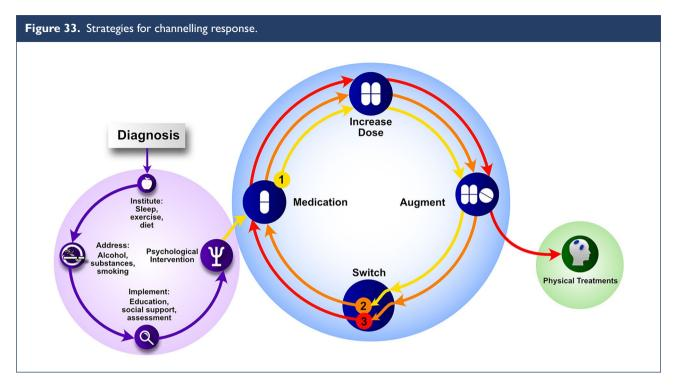
9.3. Difficult-to-treat depression (DTD) and treatment-resistant depression (TRD)

The term *treatment-resistant depression* (TRD) is problematic because it has been associated with a narrow focus on pharmacotherapeutic non-response, and also because it invokes a nihilistic view as regards the management of depression (Malhi et al., 2019c). The description also insinuates that TRD is a 'kind' of depression (a subtype);

one which is somehow resistant to currently available treatments, in particular medications. To overcome these problems the term difficult-to-treat depression (DTD) has been proposed with two main advantages (McAllister-Williams et al., 2020): first, unlike TRD, the description 'difficult to treat' suggests that the management of the depressive illness is likely to be challenging but at the same time it is not totally unachievable. In other words, the depression is not completely resistant (refractory) per se. Second, the definition of DTD is not predicated on pharmacotherapy alone, and the management of DTD involves a much broader set of strategies - including, for example, psychosocial measures. Nevertheless, DTD does retain some of the negative connotations associated with TRD, in that it still implies the depressive illness is insufficiently responsive to the rapeutic interventions. The reasons for DTD are patient defined, and, in addition to non-response, include medication intolerance and lack of acceptance of the diagnosis and need for treatment (McAllister-Williams et al., 2020). Furthermore, unlike TRD, DTD is not exclusively focused on the acute treatment of depression.

A key problem that DTD shares with TRD is that both 'diagnoses' require a threshold. For TRD this is often specified as failure to achieve a suitable response to two or more adequate courses of pharmacotherapy; a very modest and clinically meaningless threshold. For DTD the threshold is even lower, which makes the term nearly universal and means that it lacks specificity. For example, the designation of DTD can be applied immediately following the very first intervention has failed to achieve recovery. Thus, DTD is extremely heterogeneous, as any number and all manner of 'difficulties' can contribute to non-response. And therefore, although DTD confers some advantages over the more widely used term TRD, such as being potentially less stigmatising, it does not sufficiently alter the focus of management and does not resolve the problem of having to define a new 'subset' of depression.

Broadly speaking, TRD can be regarded as a subset of DTD, which in turn is a subset of depression. However, in practice, the boundaries of these conditions are difficult to define meaningfully, and the designations are of limited clinical value. Furthermore, they create a negative therapeutic perspective. Hence, recently, an alternative has been proposed, which dispenses with the need to define a threshold and changes the focus of treatment from non-response to responsivity (Malhi et al., 2020). The change places emphasis on the process of treatment with a view to achieving recovery. This new paradigm shifts attention to treatment response and reframes both the management of depression and the nature of the illness in terms of responsivity (see Figure 33).



In the management of depression, following diagnosis and the institution of appropriate Actions, treatment involves the implementation of psychological interventions (purple), which can if necessary be combined with medication. Pharmacotherapy (blue) involves the administration of Choice medications and following the administration of a suitable medication for an appropriate duration of time, an increase in dose may be trialled in order to achieve an optimal response. Subsequent to this any response that has occurred can be augmented – for example with the addition of lithium but if these strategies are unsuccessful the antidepressant medication can be switched (From 1 To 2) and the whole process can be repeated (2 to 3). Given the number of Choice antidepressants available for the management of depression, the prescription of a suitable medication (M), followed by an Increase in Dose (ID), its Augmentation (A) and finally a Switch (S) to another antidepressant should be trialled a minimum three times (repeating the cycle [MIDAS]) so as to experience the effects of antidepressants from at least three different classes, and many more times if considering Alternatives. However, at some time, to achieve a response it may be necessary to switch from pharmacotherapy to physical treatments (Green) and this may occur much earlier if there are specific indications that are particularly responsive to ECT such as psychotic symptoms and melancholia.

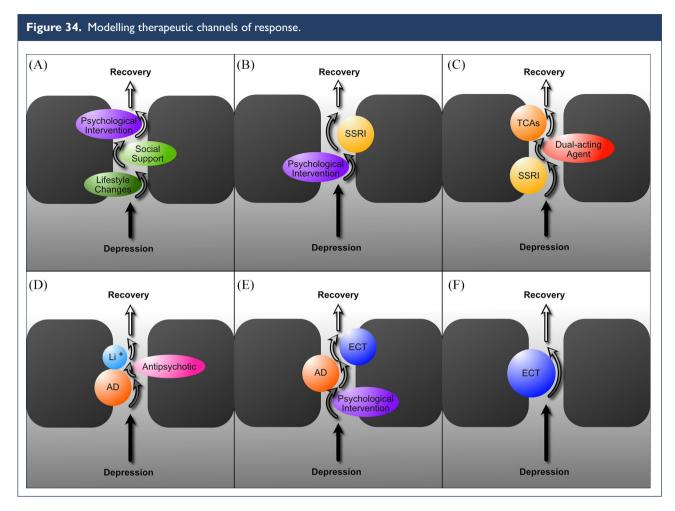
9.4. Channelling response paradigm

Typically, depression is clinically heterogeneous and of variable severity. It likely comprises several subtypes – each of which is determined by both biological and environmental factors (Malhi and Mann, 2018). Thus, depression has many manifestations, each with a potentially different responsivity to treatment - and each necessitating individualised management. Note, the focus of this perspective is not on poor response or resistance to treatment, but instead on response (outcome) and responsiveness (of the depression). This is described as the response perspective and it can be adopted throughout the management of depression from beginning to end. By assuming this perspective, the need to create an artificial threshold to demarcate fluid concepts such as 'treatment-resistant' or 'difficult-to-treat' depressions is obviated. Instead, the 'process of management' becomes the focus, in which identifying the responsivity of the unique depressive illness is the primary aim.

The change in focus to response involves regarding depression as an amalgamation of responsivities, which can be conceptualised as units of response. Different depressions comprise different responsivities and will therefore respond to different treatments. The precise combination of responsivities in any particular case of depression is determined by a whole host of biological and psychosocial factors, and knowing these can provide clues as to which treatments are likely to be most effective. Accordingly, suitable treatments can be trialled while focussing on the responsivity of depression and treatment response.

Importantly, the response paradigm encompasses all manner of interventions (psychological, social, pharmacological and physical) and includes the combination of different kinds of treatments and strategies. In other words, it reflects the complexity of real-world management. To illustrate this paradigm, treatment response and the responsivity of depression can be conceptualised as a 'channel' between depression and recovery (see Figure 34). Traversing the channel reflects the journey of responding to treatment and achieving recovery with different interventions facilitating this process. It is important to note that in any particular case of depression several pathways may be available and that the journey involving response can be undertaken via any of them.

In some kinds of depression both psychological and pharmacological interventions will be required, and only when employed in unison, are they sufficient and



This composite schematic illustrates by way of examples how different sequences of treatments (and their combinations) may be needed to transition from a depressed mood state to one of functional recovery. Various treatments work individually or in combination to facilitate or accelerate this transition, and their individual effects (responses) are depicted as arrows.

(A) Combination of lifestyle changes, social support and psychological interventions (such as CBT) to facilitate recovery from depression. (B) Combination of a psychological intervention and an SSRI to achieve recovery. (C) Sequencing of agents. First an SSRI may be prescribed, but this only achieves a partial response, and therefore it is switched to a dual-action agent and then further supplanted by a tricyclic (TCA) antidepressant. Ultimately, recovery is achieved, and this particular sequence may have been critical. (D) Use of lithium to augment the effects of an antidepressant (AD) in combination with an antipsychotic. The combination of an antidepressant and an antipsychotic produces a partial response, but recovery is only possible with the additional augmenting effect of lithium. (E) Pathway in which a combination of a psychological intervention and an antidepressant achieve a partial response and ECT is then administered to recover fully. Finally, (F) response for which only ECT will work and thus it is essential for the individual to recover.

successful. In other instances, physical treatments may be needed, and sometimes this may be the case from the outset. Within different kinds of treatments, passage through some channels may require augmentation, and in some instances, the use of a number of agents may be necessary to achieve initially a partial response and then full recovery. It is important to note that the focus throughout is on response and that a partial response is not regarded as a poor response but instead, as a step along the path to recovery. In other words, some progress has been made and, in some cases, an initial step may be vital, as it then allows subsequent treatments to complete the 'journey'.

A complete lack of response may be an indication that an altogether different channel is required, and that an alternative treatment strategy has to be engaged. However, here too, not all efforts are necessarily wasted and there may sometimes be an essential facilitatory process between channels. For example, in practice it is often the case that a course of ECT following a series of treatments that have been unsuccessful sometimes 'opens up' the possibility of responsivity to subsequent treatments (even those that have been trialled unsuccessfully in the past).

The advantage of the channelling response perspective is that it maintains a consistent approach throughout the management of depression and keeps the focus on treatment *responsivity*. In other words, it regards depression as treatable, and as an illness that *will* respond – provided a suitable treatment is administered appropriately. Adopting this

perspective is likely to imbue confidence both in practitioners and patients and provide a more realistic expectation of outcomes, namely that the correct responsivity needs to be identified and this may take a number of treatment trials and different strategies depending upon the make up of a particular depressive illness. The channelling response paradigm also obviates the need to categorise depression using 'difficult-to-treat' or 'treatment-resistant' labels, which imply that there is something unusual about their particular depressive illness, or indeed them, as individuals. At the same time, the channelling response paradigm does allow for instances in which a specific treatment responsivity has not been found and all reasonable measures have been ineffective in achieving recovery. These are instances in which an alternative diagnosis is the likely cause of the depressive illness, for example, a stroke or neoplasm.

Poor response will also occur during the trialling of different treatments, but the attitude to this is not that the treatment has failed, leading to a sense of despair and questioning as to whether the illness is resistant to therapy, but instead understanding that the responsivity of this particular illness is yet to be identified and that a suitable and effective treatment strategy has simply not yet been administered. If this approach and perspective is adopted from the outset, then both patients and clinicians alike, are less likely to be discouraged as they progress through the many combinations and treatments that are available; many of which will lead to improvement.

Principles of the channelling response paradigm

Evaluate response. Throughout the management of mood disorders, it is important to maintain a focus on responsivity. Ideally, this perspective should be adopted from the outset of management and the treatment of mood disorders should be envisioned as an ongoing process that may require long-term engagement. While individual episodes of the illness clearly have to be treated separately, the aim of management should be to consider the likely course of the illness and institute strategies that reflect this. And although, at times, individual treatments may not be effective, longitudinal follow-up of patients suggests that eventually, most patients will respond, improve, and recover with an appropriate strategy in place. However, it is also important to acknowledge that this is partly a function of the nature of the illness, which is recurrent and self-remitting with respect to clinical episodes.

Review formulation. When managing a mood disorder, it is important to periodically review the formulation and treatment of the illness and assess its course from the beginning. This involves re-examining the diagnosis critically and within this, considering alternative formulations, in particular psychosocial factors, which are often overlooked or not assigned as much weight as biological causes. A

comprehensive assessment is necessary to ensure that nothing has been missed and that the diagnosis is accurate and does not need to be changed. This is also an opportunity to gain further diagnostic clarity and specificity and attempts should be made to identify any subtypes, clinical profile or any other aspects of the patient's phenomenology that could help inform treatment, for example, if there is a family history of depression, what kinds of treatment have worked for immediate relatives and a careful review should be undertaken of past treatments and response in family members with a similar mood disorder.

It is also important to consider concurrent psychiatric and medical illnesses and consider whether a new illness has emerged that is perhaps contributing to the mood disorder.

Review treatment. An important step is to assess whether treatment has been taken as prescribed. Note, this applies to psychological interventions as well as pharmacotherapy.

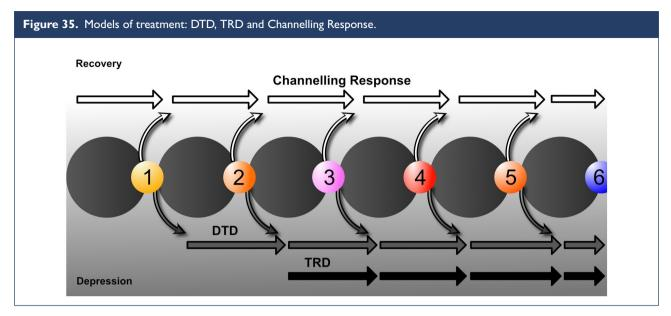
For psychological treatments it is important to gain an understanding of what aspects of the illness are being addressed by a clinician that may be providing concurrent treatment, and it is also important to review whether the patient is following advice regarding cessation of substance misuse, exercise and sleep.

With respect to pharmacotherapy, it is essential to carefully review *all* the medications the patient is taking – including over-the-counter medicines, alternative therapies and supplements. For each medication it is important to ensure that the correct dosage has been administered and that the patient has followed instructions carefully, for example, taking medication with food, or at a certain time of day and ensuring that they are taking an adequate dosage. These aspects of treatment may seem basic but are often the reason why a response has not been achieved. If the patient has not been adherent to treatment, it is important to find out why this has occurred, and whether there are particular reasons for non-adherence. In some cases, further psychoeducation may be necessary.

Finally, side-effects also need to be reviewed and medication may need to be withdrawn if they persist and are intolerable.

Adopt and maintain the 'response perspective'. Throughout the management of a mood disorder, it is important to reassure patients that there are many potentially effective treatments available and that no single treatment is necessarily the final strategy in terms of options. At the same time, it is important to use every clinical interaction as an opportunity to reinforce the need for ongoing treatment and appropriate engagement with any strategy that is employed. Concerns such as dependence and addiction to medications that sometimes hinder engagement should be addressed promptly, and any misconceptions should be firmly dispelled.

Finding the channel. The management of mood disorders begins with setting a foundation for treatment and this involves a number of *Actions* (see section 7 'Management



This schematic illustrates the channels of response that connect depression and recovery. Successive treatments (numbered 1-5) open channels that may lead to remission and recovery. The various models of treatment can be divided into those that focus on non-response and those that focus on responsivity. Difficult to treat depression (DTD) and treatment resistant depression (TRD are predicated on non-response. Both paradigms require a threshold, namely that of non-response, either of specific agents or a number of strategies. For DTD, the threshold is lower, and the depression is regarded as 'challenging' after the very first treatment failure. For TRD the focus is principally on pharmacotherapy, although some aspects of the definitions also include physical treatments and the threshold is usually 2 or more treatment failures.

In contrast, the channelling response paradigm (CRP) runs alongside the treatment of depression throughout and is a perspective that is adopted from the outset. Thus, the CRP has no threshold and there is no focus on treatment failures. Instead, the focus is on responsivity, and depression is conceptualised as an amalgam of responsivities to different types of treatment. Therefore, the CRP automatically instils a positive outlook whereas DTD and TRD are prone to generate a negative perspective.

of major depressive disorder', Figure 26). In the management of depression, following diagnosis and the institution of appropriate actions, treatment involves the implementation of psychological interventions, which can, if necessary, be combined with medication. Pharmacotherapy involves the administration of *Choice* medications and following the administration of a suitable medication for an appropriate duration of time, an increase in dose may be trialled in order to achieve an optimal response. Subsequent to this any response that has occurred can be augmented – for example, with the addition of lithium, but if these strategies are unsuccessful the antidepressant medication can be switched and the whole process can be repeated. Given the number of *Choice* antidepressants available for the management of depression, the prescription of a suitable medication (M), followed by an Increase in Dose (ID), its Augmentation (A) and finally a Switch (S) to another antidepressant should be trialled a minimum three times (repeating the cycle [MIDAS] - see Figure 35) so as to ensure that the effects of antidepressants from at least three different classes have been experienced, and many more times if considering *Alternatives*. However, at some point, to achieve a response it may be necessary to switch from pharmacotherapy to physical treatments and this may occur much earlier if there are specific indications that are particularly responsive to ECT such as psychotic

symptoms and melancholia. The evidence supporting this process is outlined in Box 17.

10. Children and adolescents

10.1. Major depression

There are fewer clinical trials of first line treatments for MDD in children and adolescents than there are for adults (see 'Pharmacotherapy' in section 6.2). Evidence for the management of unresponsive MDD is presently limited to two controlled trials (Zhou et al., 2014).

Overall, much remains unknown about the optimal treatment of depression in children and adolescents. There is Level I evidence for psychological treatments (CBT and IPT) (Weersing et al., 2017), and Level I evidence for the efficacy of (one) antidepressant medication (fluoxetine) for young people (Zhou et al., 2020). For first line treatment, the other antidepressants do not separate from placebo (see Box 18). Little is known about the moderation of the effectiveness of psychological treatments by depression severity, but antidepressant medication appears to be more effective for severe depression as compared to mild/moderate depression. One guideline recommends that evidence-supported psychological interventions (individual CBT and IPT) are considered first line for management of MDD in young people of all levels of severity, with

Box 17. Evidence for strategies and interventions used to overcome poor response to treatment

Effect sizes for psychological treatment of acute depression are only small in good quality trials (Cuijpers, 2017), and perhaps half of patients fail to achieve reliable improvement under naturalistic conditions (Pybis et al., 2017). While psychological treatment generally protects against deterioration, it is not a silver bullet – and some 5–10% of patients may still deteriorate despite psychological treatment (Rozental et al., 2019), and therefore clinicians should remain alert to this possibility.

There is a paucity of information about modifying treatment plans in the face of poor response to psychological treatments for depression. A number of principles are worth noting.

I. First and foremost, clinicians offering psychological intervention should monitor progress and response (in a similar way to that used to monitor

- response following pharmacotherapy; see Box 13).
- 2. Second, as noted above, where psychological monotherapy is insufficient, data suggests the addition of antidepressant medication should be considered. 3. Revisiting the case formulation (potentially in consultation with an experienced colleague) may identify barriers to progress from a psychological and
- 4. Revisiting the case formulation may lead to consideration of the 'fit' of the therapeutic approach to the patient. Although evidence is limited, clinical consensus suggests that varying emphases of different therapies (e.g. behavioural, cognitive, schema-focused, interpersonal, short-term psychodynamic and supportive) may resonate with patients to different degrees.
- Supportive) may resonate with patients to dinerent degrees.

 In practice, reviewing the fit between the patient and the therapy they are receiving may raise the possibility of changing the therapist; a strategy with a number of challenges if the patient is acutely depressed. Such a change should only be considered in consultation with the patient, taking care to maximise support/continuity, to minimise additional illness work on their part, and proactively address the risk of engendering feelings of rejection or abandonment.

 6. Finally, different patients may preferentially respond to individual, supported online, or group treatment approaches, and poor response should encourage consideration of changes in therapeutic modality (keeping in mind the cautions raised above).

Pharmacological treatment

Dose increase

Increasing the dose of an antidepressant beyond its recommended standard dose may improve the clinical response with some antidepressants, but the evidence from clinical trials suggests that there is limited improvement in response at doses above the recommended dose for the second generation antidepressants (e.g. the SSRIs) (Furukawa et al., 2019), and that any modest benefit comes at the risk of more side effects (Jakubovski et al., 2015). Therefore, dose escalation beyond the recommended range should only be considered if the patient has had a partial response at a lower dose. However, this strategy is unlikely to be of significant benefit if there has been no response using standard doses (fluoxetine equivalents 20-40 mg) (Furukawa this strategy is unlikely to be of significant benefit if there has been no response using standard doses (fluoxetine equivalents 20–40 mg) (Furukawa et al., 2019) and adherence has been assured. It is important to note that the evidence for the benefit of high-dose treatment is sparse with few large randomised studies, though STAR*D did show some differential efficacy with an increase in the dose of SSRIs. However, the literature is mixed, with other data suggesting switching to mirtazapine is more beneficial than escalating an SSRI such as sertraline (Kato et al., 2018). An early systematic review (Adli et al., 2005) was supportive of high-dose treatment with tricyclics (other than nortriptyline) and tranylcypromine, where serum levels of these antidepressants can be used to guide dosage, (Hiemke et al., 2018). But at present, there is insufficient evidence for high-dose treatment with SNRIs to draw any clear conclusions and given the very many mixed findings in the literature, a case by case risk benefit analysis is needed. Thus, higher than recommended dose ranges should only be employed in specialist psychiatric settings where regular, careful and close monitoring is possible (e.g. QTc interval for TCAs and escitalopram/citalopram) (Beach et al., 2018). In addition, when prescribing above the recommended dose, a second opinion is advisable. Also, when considering high-dose approaches it is important the patient is made aware a high dose is being used and the limited evidence, and potential risks are documented. Caution is particularly needed in older patients.

Before dose escalation is considered it is essential to allow a trial of appropriate duration, at least 3 weeks, at an adequate initial dosage (De Vries et al., 2019; Licht and Qvitzau, 2002; Ruhé et al., 2006). Having said this, there will be a subpopulation of patients who are late responders (Nièrenberg et al., 2019). This creates a clinical dilemma, but taking a probabilistic approach, if there is no improvement after 3 weeks of treatment using standard doses it is reasonable to consider dose escalation (Henkel et al., 2009). It is noteworthy that in practice high-dose medication can often serve as a proxy marker of nonresponse. However, this can be misleading, especially as a small proportion of patients may rapidly or poorly metabolise certain antidepressants, explaining lack of response/side effects and need for dose escalation (in such instances monitoring serum drug levels or pharmacogenomic testing may be required).

Some antidepressants (particularly first-generation agents) have a relatively narrow therapeutic range in which the agent is considered effective and safe, and research shows that increasing the dose of these medications does not always increase effectiveness but that it may assist some individuals (Ruhé et al., 2006). However, antidepressants, such as venlafaxine and TCAs (other than nortriptyline), have very broad dose ranges with up to a tenfold increase in oral dosage, for example, venlafaxine can be safely administered at effective doses from 37.5 to 375 mg (Debonnel et al., 2007). This is putatively related to genetic variability at P450 2D6 and/or 2C19 (Hicks et al., 2017). Clinical monitoring at high doses is especially important as side effects and therapy discontinuations usually increase with dosage.

Lithium and second/third generation antipsychotics remain preferred options for augmentation in treatment-resistant depression (Bassett et al., 2019; Mulder et al., 2018; Strawbridge et al., 2019).

Clinical observations encourage the use of liothyronine (T3) even though objective research studies remain negative (Lorentzen et al., 2020; Parmentier and Sienaert, 2018). Evidence for the use of modafanil and methylphenidate is emerging (Bassett et al., 2019) and stimulants may be useful for the

management of 'treatment-resistant depression' (see section 9.3 for discussion of this term).

Minocycline is also showing promise as an adjunctive medication (Husain et al., 2017), as are oestrogen supplements, which have a role as augmenting

agents in some perimenopausal women (Maki et al., 2018).
In addition, a combination of 'wake' (total sleep deprivation) and light therapies (facilitating sleep cycle with light exposure) have also shown promise in the management of poorly responding depression, especially when diurnal mood variation is a prominent feature of the illness (Kragh et al., 2018).

Switching

Despite a limited evidence base to support this strategy, switching medication, and using an antidepressant from a different class, is a common strategy for managing partial or nonresponse (Boyce et al., 2020). This raises two questions: I) first, is switching medication an effective strategy? And second, having decided to switch, does it matter which antidepressant is prescribed?

With respect to the first question, a recent large prospective study suggests that switching to mirtazapine from sertraline is more beneficial than escalating the dose of sertraline (Kato et al., 2018). Furthermore, switching between escitalopram and nortriptyline (in either direction) may be beneficial if the initial medication is ineffective (Köhler-Forsberg et al., 2019). However, contrary to these findings, a systematic review of three randomised controlled studies that compared switching antidepressant treatment to continuation of the same antidepressant failed to show any significant overall advantage for switching (Bschor et al., 2018).

Nevertheless, on balance and on the basis of clinical experience, in many cases of non-response, switching is a strategy worthy of consideration and it is a logical choice given there are few alternatives once a trial of a particular antidepressant has failed.

As regards the second question – which antidepressant to prescribe next, RCTs have found that switching to an antidepressant from a different class, improves response and remission rates when switching for reasons of either non-response (Nakajima et al., 2011) or intolerability (Köhler-Forsberg et al., 2019). Switching within class is best reserved for when the first antidepressant has had to be ceased because of intolerable side effects. It is also indicated for patients with mild to moderate depression. Switching out of class (e.g. from an SSRI to an SNRI) especially to an antidepressant with greater efficacy is indicated when the patient has severe depression or melancholia.

SSRI: selective serotonin reuptake inhibitor; TRD: treatment-resistant depression; SNRI: serotonin and noradrenaline reuptake inhibitor.

Recommendation Box 6. T	he pharmacological management of poor response	Grade
Increasing dose		
6.1	If there is no improvement after 3 weeks of treatment using standard antidepressant doses it is reasonable to consider dose escalation	CBR
6.2	Dose escalation beyond recommended maximum doses should only be considered if the patient has had a partial response at a lower dose	CBR
6.3	Higher than recommended dose ranges should only be employed in specialist psychiatric settings where regular, careful and close monitoring is possible	CBR
6.4	When prescribing above the recommended maximum dose, the patient should be made aware a higher than usual dose is being used and a second opinion can be considered	CBR
Augmentation		
6.5	Lithium	EBR I
6.6	Second/third generation antipsychotics	CBR
Switching		
6.7	Switching to an antidepressant from a different class, improves the likelihood of response when switching for reasons of either non-response or intolerability	CBR
6.8	Switching within class is best reserved for when the first antidepressant has had to be ceased because of intolerable side effects	CBR

CBR: consensus-based recommendation.

Box 18. Efficacy and safety of antidepressants in children and adolescents.

Efficacy (reduction in depressive symptoms)

Rank order of efficacy (highest to lowest) relative to placebo:

Fluoxetine, a duloxetine, venlafaxine, mirtazapine, sertraline, citalopram, escitalopram, paroxetine, imipramine, amitriptyline, clomipramine, nortriptyline

Discontinuation due to adverse events

Rank order of discontinuation (least to most) relative to placebo:

amitriptyline, fluoxetine, citalopram, clomipramine, mirtazapine, paroxetine, escitalopram, duloxetine, b sertraline, venlafaxine, imipramine mirtazapine, paroxetine, escitalopram, duloxetine, b sertraline, venlafaxine, b imipramine mirtazapine, paroxetine, escitalopram, duloxetine, b sertraline, venlafaxine, b imipramine mirtazapine, paroxetine, escitalopram, duloxetine, b sertraline, venlafaxine, b imipramine mirtazapine, paroxetine, escitalopram, duloxetine, b sertraline, venlafaxine, b imipramine mirtazapine, paroxetine, escitalopram, duloxetine, b sertraline, venlafaxine, b imipramine mirtazapine, paroxetine, escitalopram, duloxetine, b sertraline, venlafaxine, b imipramine mirtazapine, b imipramine mirtazapine mirtazapine

Suicidal ideation or behaviour

Rank order of suicidal ideation or behaviour (least to most) relative to placebo:

imipramine, clomipramine, escitalopram, duloxetine, fluoxetine, citalopram, paroxetine, sertraline, venlafaxine^b

potential addition of fluoxetine being considered when depression is moderate to severe, or when a psychological intervention has been trialled and found ineffective (NICE, 2005). An update to the guideline (NICE, 2019b) recommends family therapy (specifically Attachment Based Family Therapy) as an alternative if the developmental needs of the young person cannot be met by CBT or IPT. Another guideline recommends active monitoring for mild depression, while moderate-severe depression is managed in the first instance with pharmacotherapy and/or psychological intervention. If symptoms are unresponsive to one treatment modality the other treatment modality should be added (Cheung et al., 2018).

The latter recommendation is more consistent than the first with current trial evidence, which finds a faster time to response with antidepressants than psychological therapy, offset by higher rates of suicidal ideation (see Recommendation Box 7). In contrast to studies in adults (see Box 15), combined therapy is not superior to psychological or pharmacological monotherapy for first line treatment of adolescents with MDD (see Recommendation Box 7). For unresponsive MDD clinicians with child/adolescent expertise can consider switching to another SSRI or a non-SSRI antidepressant. Augmentation with a mood stabiliser or psychological therapy may be most effective if instituted at the same time as the antidepressant switch (Emslie et al., 2010). Young people prescribed antidepressants of all kinds must be closely monitored for emergent suicidality, hostility, agitation,

^aSignificantly better than placebo.

^bSignificantly worse than placebo (Cipriani et al., 2016).

Table 16. Psychological therapy versus antidepressant and combined treatments for depression in children and adolescents.

	Psychological therapy v antidepressants	Combination v antidepressants	Combination v psychological therapy	Combination v psychological therapy + placebo
Reduction in depressive symptoms post intervention	Favours antidepressant	No difference	No difference	Favours combination
Reduction in depressive symptoms at 6–9 months follow up	No difference	No difference	No difference	-
Suicidal ideation post intervention	Favours psychological therapy	No difference	No difference	No difference
Suicidal ideation at 6–9 months follow up	Favours psychological therapy	No difference	No difference	-
(Cox et al., 2014)				

Recommer	ndation Box 7. Management of major depressive disorder in children and adolescents	Grade
7.1	Assessment and treatment planning must go beyond the narrow diagnostic picture to explore family and social context, patient/family preference and potential barriers to engaging with treatment	CBR
7.2	Optimal management of significant mood symptoms in young people requires specific experience and expertise with this population, and therefore consultation with a specialist child/adolescent/family service should be considered and sought if necessary	CBR
7.3	Mild MDD should in the first instance be managed with active monitoring	CBR
7.4	Moderate-severe MDD should be managed in the first instance with fluoxetine and/or psychological interventions such as CBT or IPT. If symptoms are unresponsive to one treatment modality the other treatment modality should be added.	EBR II
7.5	Children and adolescents in treatment must be closely monitored for emergent suicidality, hostility, agitation, mania and unusual changes in behaviour	EBR I
7.6	For unresponsive MDD clinicians with child/adolescent expertise can consider switching to another SSRI or a non-SSRI antidepressant. Augmentation with a mood stabiliser or psychological therapy may be most effective if instituted at the same time as the antidepressant switch.	EBR II

CBR: consensus-based recommendation; MDD: major depressive disorder; CBT: cognitive behavioural therapy; IPT: interpersonal therapy; EBR: evidence-based recommendation; SSRI: selective serotonin reuptake inhibitor.

mania and unusual changes in behaviour (NICE, 2019b) (see Table 16).

10.2. Bipolar disorder

The DSM-5 has explicitly reserved BD I for episodic presentation of bipolar symptoms (with mania taken to include states defined by severe irritability). Non-episodic presentations of severe irritability are thought to be common, and are now captured by the contentious DMDD diagnosis (see section 10.3, 'Disruptive mood dysregulation disorder (DMDD)') (American Psychiatric Association, 2013). Importantly, outcome studies have generally not supported children and adolescents with ADHD or dysregulated mood

symptomology being at increased risk of developing BD in adulthood (McClellan et al., 2007). Reviews and practice guidelines recommend a combination of pharmacotherapy and psychosocial intervention for adolescents with BD (Fristad and MacPherson, 2014) (see 'Psychological treatments' in section 6.1). The existing empirical literature disproportionately focuses on the treatment of manic and mixed episodes, at the expense of bipolar depression and prophylactic treatment. Children and adolescents with BD typically have pre-existing conditions such as attention deficit hyperactivity disorder, conduct disorder or anxiety problems (Estrada-Prat et al., 2019). Those presenting for acute treatment of mania may not have new or recent onset problems, but rather a worsening of difficulties that have been present

Box 19. Efficacy and safety of treatments for bipolar disorder in children and adolescents.

Acute mania

SGAs: aripiprazole, asenapine, olanzapine, quetiapine, risperidone, ziprasidone are superior to placebo

Non-SGA: valproate, oxcarbazepine, topiramate did not separate from placebo. No data available for other non-SGA drugs Combination: valproate^a plus quetiapine superior to valproate alone

Bipolar depression

Lurasidone, olanzapine plus fluoxetine superior to placebo

Quetiapine did not separate from placebo

CBT, DBT, family focused treatment reduce depression in young people with bipolar disorder

Relapse prevention

Aripiprazole increased time to relapse

Lamotrigine augmentation did not increase time to relapse

No difference found between lithium and valproate

SGAs: second-generation antipsychotics; CBT: cognitive behavioural therapy; DBT: dialectical behaviour therapy.

^aValproate is contraindicated in females of reproductive age.

Recommendation Box	8. Management of bipolar disorder in children and adolescents	Grade
General		
8.1	Diagnosis of BD in children and adolescents should be based on satisfying criteria for BD. There should be distinct and recognisable episodes of depression and mania. If not, other conditions should be considered.	CBR
8.2	Assessment and treatment planning should consider the psychosocial context, patient and family preferences and potential barriers to engagement with treatment	CBR
8.3	Psychosocial treatment should be offered in all phases of the illness	CBR
Mania		
8.4	Management of BD in children and adolescents should occur in a specialist child and adolescent mental health service	CBR
8.5	Acute mania is best managed with an SGA	EBR I
Bipolar depression		
8.6	Bipolar depression may be managed with psychosocial treatments in conjunction with lurasidone monotherapy or a combination of SGA and antidepressant	EBR II
Long term		
8.7	Current evidence supports the use of SGA monotherapy for relapse prevention	EBR II
8.8	Treatment refractory BD should be managed in a specialist inpatient setting. ECT may be considered.	CBR

BD: bipolar disorders; CBR: consensus-based recommendation; SGA: second-generation antipsychotics; EBR: evidence-based recommendation; ECT: electroconvulsive therapy.

for some time. As such, samples of children and adolescents recruited for acute treatment studies are not directly comparable with samples of adults recruited for clinical trials of acute mania.

Empirical evidence supports the use of a range of SGAs in the treatment of acute mania in adolescents. Little separates these drugs in terms of efficacy or time to response (see Box 19) therefore treatment choice is informed largely by side effect profile and accessibility. In contrast, no trial evidence to date supports the use of non-SGA monotherapy for the treatment of mania. The benefit of combined pharmacotherapy is also uncertain. Adding quetiapine to valproate was superior to

valproate alone, but this may simply reflect the adding of an effective treatment to an ineffective treatment.

Lurasidone monotherapy, olanzapine plus fluoxetine, and several psychosocial treatments have been found effective in improving depression symptoms in bipolar disorder, while quetiapine was no better than placebo. Other treatments popularly promoted such as lamotrigine monotherapy have not been evaluated in clinical trials in young people.

Aripiprazole is superior to placebo in relapse prevention, while lamotrigine is not. Lithium and valproate are inseparable from each other, but it is not known whether either are superior to placebo in preventing relapse. Expert consensus

recommends the use of adjunctive psychosocial intervention. Patients' families should be provided with psychoeducation concerning aetiology, symptoms, course, medications, risk and protective factors and effective treatments. Adolescents should receive skills training around communication, problem solving, CBT and emotion regulation skills. Both families and adolescents should be trained in relapse prevention strategies. To maximise engagement, it is useful to encourage the young person to set positive, personally relevant goals for treatment, such as improved relationships with peers. More broadly, it is important for clinicians to be sensitive to the developmental context of adolescent BD, ensuring treatment is meaningful to the young person (Murray, 2019b). An example of a structured intervention that contains all these elements is Family-Focused Treatment for Adolescents (Miklowitz et al., 2004).

Children and adolescents with treatment refractory bipolar disorder would usually be treated in an inpatient setting, preferably a high severity or intensive care unit with staff skilled in the care of children and adolescents who are severely unwell. The National Institute for Health and Clinical Excellence (National Collaborating Centre for Mental Health, 2006) and American Academy of Child and Adolescent Psychiatry (McClellan et al., 2007) both recommend electroconvulsive therapy (ECT) for refractory mania and bipolar depression, although there is an absence of empirical evidence to support the practice. Indicators for ECT include physical compromise owing to dehydration, malnutrition and exhaustion, severe and persistent psychotic symptoms and unrelenting suicidality (see Table 12).

10.3. Disruptive mood dysregulation disorder (DMDD)

The definition and clinical meaningfulness of DMDD has been robustly questioned (see section 2 'Classification'). The diagnosis was introduced in DSM-5 in 2013 and so its evaluation is in its infancy. A systematic review identified only one completed RCT in which participants were specifically assessed using DMDD criteria (as opposed to the older unofficial condition severe mood dysregulation) (Benarous et al., 2017). Preadolescent children (n=43) were randomised to receive Dialectical Behaviour Therapy or TAU. There was a higher response rate in the experimental group compared with the control group, but no significant difference in remission rate (Perepletchikova et al., 2017). Most classes of psychotropic agent have been considered as potential treatments for DMDD (Tourian et al., 2015) but no RCTs have yet been reported.

10.4. Transition to youth or adult mental health services

Owing to the recurring and sometimes chronic nature of mood disorder, many young people who have experienced a mood disorder will need treatment beyond the age at which they are eligible for child and adolescent mental health services (CAMHS) (see section 7 'Management of major depressive disorder'). In such cases transition to a youth or adult focused mental health service (AMHS) is necessary. Evidence suggests that this is often not executed very well. Optimal transition requires continuity of care; a period of parallel care or joint working between CAMHS and AMHS; at least one transition planning meeting, involving the adolescent, with or without a carer, and key AMHS and CAMHS professionals, prior to the handover of care; and information transfer (Paul et al., 2013). A systematic review found only 4-13% of cases examined achieved at least two of the four criteria for optimal transition (Appleton et al., 2019). NICE (2019b) recommend that if a young person aged 17 is recovering from an episode of mood disorder CAMHS should continue treatment to remission, even when the person turns 18 years of age. If the condition is non-remitting transition should commence, adhering to the above principles, prior to the 18th birthday. Young people in transition should receive comprehensive information about the management of their mood disorder in AMHS.

II. Complex presentations and special populations

A diagnosable mood disorder is only one feature of an individual for whom the guidelines provide treatment advice. Important moderators of outcome are recognised at many biological, psychological and social levels, encompassing, for example, comorbidities, individual differences, strengths, preferences and membership of minorities. This section attends to the assessment and management of a small number of these complexities, featured because of their prominence as clinical issues in everyday practice when tackling mood disorders. Note, where separate guidelines are available these have been referenced and it is advised that these also be consulted.

11.1. Complex presentations

Personality disorders

Psychological treatment. Several psychological approaches have been specifically developed for borderline personality disorder. These include Dialectical Behaviour Therapy (DBT) (Linehan, 1993), CBT (Beck and Freeman, 1990) and modified psychodynamic treatments, such as mentalisation-based therapy (MBT) (Batemann and Fonagy, 2004) and transference-focused therapy (TFT) (Clarkin et al., 1999). Each approach appears to be more effective than TAU for BPD related problems. Trials of direct comparisons between these brands of therapy have reported few differences (Giesen-Bloo et al., 2006; Kliem et al., 2010; Stoffers et al., 2012), and a recent comprehensive meta-analysis was unable to identify any differences between types of psychotherapy (Cristea et al., 2017). Importantly, the authors of this meta-analysis also

Recommendat	tion Box 9. Management of mood disorders with comorbid medical illnesses	Grade
9.1	First presentation mood disorders should undergo general medical evaluation with organic investigation as indicated.	EBR III
9.2	Lifestyle factors should be monitored, with ongoing education and encouragement especially important in this vulnerable group.	EBR II
9.3	Close monitoring of medications to mitigate risks of medication interactions, toxicity and problematic side effects (such as metabolic syndrome) is advised.	CBR

EBR: evidence-based recommendations; CBR: consensus-based recommendations.

noted that the overall effects of treatment are generally small, inflated by risk of bias and publication bias and are unlikely to be sustained at follow up.

Despite the high rates of comorbidity between BPD and mood disorder, no treatment studies have specifically investigated such patients. CBT has consistently been demonstrated to be effective in depression, but somewhat surprisingly it was not superior to control conditions in the five studies which have looked at this in patients with BPD (Cristea et al., 2017). Generally, psychodynamic forms of therapy target longstanding interpersonal and intrapersonal problems but there are no RCTs and only anecdotal evidence to suggest that they may be of some help. Schema focused therapy was originally developed for personality disorders but only one study to date has shown a concurrent improvement in depressive symptoms (Bamelis et al., 2014). Thus, while there is clinical consensus that diagnosing BPD in patients with mood disorders and offering concurrent treatment for both disorders is desirable it is difficult to make specific recommendations about which psychological treatment to offer. The length of psychological treatment may also be relevant, as most treatments for depression deliver 12-16 sessions over 3-6 months while treatments for personality disorders are usually administered for more than a year. Again, no studies have evaluated this aspect of therapy and so no definitive guidance can be offered.

In the context of management, it is important to note that the relationship between comorbid personality disorders and mood disorders is dynamic. Consequently, individuals with personality disorders often have mood episodes that necessitate suitable treatment. Conversely, individuals with mood disorders commonly experience co-existing personality difficulties that are often overlooked – resulting in the inadequate treatment of personality disorders. Thus, it is important that clinicians regularly review both mood and personality symptoms and carefully consider the possibility of both.

Comorbid medical illness. Patients with mood disorders and comorbid medical conditions are at greater risk of polypharmacy

and various iatrogenic complications (Holvast et al., 2017). Vigilance for medication interactions, including pharmacokinetic issues where hepatic or renal impairments exist, is needed. Vigilance for pharmacodynamic interactions is also needed, especially where multiple serotonergic agents or sedating agents are prescribed. Minimising polypharmacy is advisable with regular medication review recommended (Holvast et al., 2017).

In patients with cardiovascular conditions – where clinically appropriate – it is prudent to avoid agents associated with prolonged QTc interval and agents with high risk of inducing/aggravating metabolic syndrome (Fu et al., 2019b). In chronic pain patients tricyclic antidepressants are traditionally first line when used in pain control, but literature now supports use of duloxetine (Leo and Khalid, 2019; Nicholas et al., 2009). In highly complex patients with severe medical and mood comorbidities, close communication between involved specialists is prudent. Optimising mental state outcomes must not be neglected, as optimal mental state outcomes will enhance overall engagement with care and overall health outcomes.

Intellectual disability. In the presence of intellectual disability, it is important to note that the presentation of mood disorders can be very different and can present with behavioural features including aggression and irritability. Standard frameworks for classification may not capture the clinical picture and some modifications to diagnostic criteria may be necessary. The assessment process may also need to be modified such as the use of shorter clinical interview sessions, assessing patients in their usual environment (e.g. at home), assessing capacity to report symptoms, using simple language and visual cues. Collateral history and information is particularly important and the observations from carers and families are of critical importance. Where possible the same interventions as for other people with mood disorders should be provided but the method of delivery and duration of treatment may need to be adjusted to account for the disability. Issues relating to capacity and consent may also need to be formally considered and it may be useful to consult with an intellectual disability specialist. Several resources have been developed for the management

of mental health in this population (see www.healthymind. org.au/#, www.idhealtheducation.edu.au/ and www.3dn. unsw.edu.au/sites/default/files/documents/Accessible-Mental-Health-Services-for-People-with-a-ID-A-Guide-for-Providers.pdf).

11.2. Age and life stage considerations

Pregnancy and post-partum. The management of mood disorders over the perinatal period was reviewed in the MDcpg²⁰¹⁵ and there have been no studies to change the guiding principles. Furthermore, comprehensive guidelines on mental health care over the perinatal period (Austin et al., 2017) have been published since the MDcpg²⁰¹⁵ that provide more detail about the management of perinatal depression.

MDD is common both during pregnancy and postpartum (Howard et al., 2014); a key point is that perinatal depression can have an adverse impact on the developing foetus (Stein et al., 2014) and also an adverse impact on the mother-infant relationship that increases the risk of the child developing mental disorders in later life. Women with a severe, or psychotic, postpartum depression are at risk of infanticide and/or suicide (Austin et al., 2007), making this a psychiatric emergency that requires prompt and assertive treatment. This highlights the importance of recognising and treating perinatal depression.

Psychological treatments are part of the management of all depressions, and, because they do not expose the developing foetus or nursling to medications, should be offered to all women with a perinatal depression. In the case of postnatal depression, a recent systematic review and meta-analysis concluded that CBT monotherapy is sufficient to improve symptoms and quality of life in postnatal depression (Huang et al., 2018), consistent with an early systematic review of intervention in primary care settings (Stephens et al., 2016). In both reviews, benefits were both immediate and maintained in the medium term.

Prescribing medications to women over the perinatal period (pregnancy and postpartum) requires a careful analysis of the benefits of the medication for the woman as well as risks of exposing the foetus to potential, but small teratogenic risks of the medication, recognising that the rate of congenital abnormalities in the population is around 3% (Abeywardana and Sullivan, 2008), and that there is a risk of the infant experiencing poor neonatal adaptation syndrome, especially with paroxetine. Small amounts of antidepressants pass through the breastmilk and so nursing infants may be exposed to them, however, most antidepressants are considered to be safe for breastfeeding.

In light of these risks, antidepressant medication should be reserved for those women with more severe depression or where psychological treatment has been ineffective or is not appropriate. The perinatal period is a time of risk for women with bipolar disorder, first, because there is a high risk of relapse following childbirth and second, as they may be on maintenance medication that could be harmful to the developing foetus. Women should be informed about this when they are first diagnosed. Women with BD are at risk of unplanned pregnancy, especially in association with disinhibited behaviour when manic, for this reason, a discussion about contraception should take place at the time of diagnosis.

Childbirth can trigger a relapse in around 66% of women with BD, this often arising in the first month following delivery. This risk can be reduced to around 23% if prophylactic medication, in particular lithium, is used (Wesseloo et al., 2016). Relapse is increased among women with a more severe illness and recent episodes. Ideally, women with BD should have pre-pregnancy counselling prior to conceiving to discuss the risks of treatment and the need for prophylaxis.

Mood stabilisers can be teratogenic, and these risks have been reviewed in depth (Khan et al., 2016). Sodium valproate is of particular concern, as 10–11% of infants exposed in utero will have major congenital malformations (Tomson and Battino, 2012) and are at risk of significant intellectual impairment (Gentile, 2014). Hence, as per the MDcpg²⁰¹⁵, we recommend that valproate *not* be used as a first line mood stabiliser in women of child bearing age (Malhi et al., 2015).

Carbamazepine is also linked to foetal abnormalities (but not with intellectual impairment) and should not be used during pregnancy (Tomson and Battino, 2012). Lamotrigine has a lower risk during pregnancy (and can be prescribed to breastfeeding mothers), with reports of 2.3% congenital malformations; however, it has limited efficacy in preventing mania.

In planning for pregnancy, it is important to aim for optimal mood stability and the use of monotherapy if necessary. Lithium is the preferred mood stabiliser (Malhi et al., 2015, 2020a, 2020d) with demonstrated efficacy in the prophylaxis of postpartum relapse (Bergink et al., 2012; Wesseloo et al., 2016) and should be considered for women with severe BD. Valproate and carbamazepine should be avoided. If already taking lithium this should be continued although the dose should be reduced in the first trimester to 500 mg per day. In the second and third trimesters lithium should be prescribed in divided doses and a trough level of 0.6 mmol/L should be achieved if possible.

Before birth, lithium dosage can be reduced 2 weeks prior and reintroduced soon after. Note, because lithium will be readily secreted into breastmilk, breastfeeding should be avoided. Lithium is also a useful mood stabiliser for peripartum disorders and should be given consideration even in those women new to lithium therapy. Again, a clinical risk benefit analysis is needed on a case by case basis.

Recommendation	on Box 10. Managing mood disorders in pregnancy and post-partum	Grade
10.1	All women of reproductive age diagnosed with bipolar disorder should be offered a referral for contraceptive advice	CBR
10.2	Psychoeducation on the possible harmful effects of antidepressants, mood stabilisers and antipsychotics on a developing foetus, and the risk of postpartum relapse, should be provided to all women of childbearing age at the time of diagnosis, especially for those with bipolar disorder. Women should be advised to consult with a psychiatrist regarding reducing, or ceasing, medication when considering conceiving, or on becoming pregnant.	CBR
10.3	Psychological interventions, particularly IPT and CBT, should be the preferred treatment modality for MDD during pregnancy and postpartum.	EBR III
10.4	The administration of antidepressants, mood stabilisers and antipsychotics during pregnancy should involve close liaison between a treating or perinatal psychiatrist, obstetrician and neonatologist	CBR
10.5	A careful risk-benefit analysis should be undertaken in planning pharmacological management of a mood disorder in a pregnant woman: specifically, the risks of harm to the developing foetus from pharmacotherapy should be balanced against potential harm to the mother because of not receiving necessary pharmacological treatment for her mood disorder.	CBR
10.6	For severe cases of MDD during pregnancy, antidepressant medication may be trialled with preference for SSRIs, but paroxetine, fluoxetine and venlafaxine should be avoided where possible.	EBR II
10.7	Sodium valproate should be avoided in women of childbearing age	EBR II
10.8	ECT should be considered for severe refractory cases of mood disorders during pregnancy.	EBR IV
10.9	Infants exposed to antidepressants, mood stabilisers and antipsychotics in pregnancy should be observed for the first three days postpartum for any known adverse effects (Austin et al., 2017; Galbally et al., 2009; Molenaar et al., 2020).	CBR

CBR: consensus-based recommendation; IPT: interpersonal therapy; CBT: cognitive behavioural therapy; MDD: major depressive disorder; EBR: evidence-based recommendation; ECT: electroconvulsive therapy; SSRI: selective serotonin reuptake inhibitor.

While lithium provides effective prophylaxis, it does carry with it a risk of cardiac anomalies, however, the rates (odds ratio 4.75) are lower than previously thought (Diav-Citrin et al., 2014). If lithium is used during pregnancy foetal echocardiography and level-2 ultrasound are recommended (Bergink and Kushner, 2014). Monitoring the serum lithium levels regularly during pregnancy is essential as the serum levels can change with the changing maternal fluid volume, to maintain a therapeutic level of 0.6–0.8 mmol/L (Nolen et al., 2019; Poels et al., 2018).

Again, while lithium is effective for prophylaxis, breast-feeding while taking lithium is not recommended (Galbally et al., 2018; Poels et al., 2018) as it passes into breastmilk, and risks exposing the infant to its side-effects.

The second-generation antipsychotics (SGAs), such as quetiapine or olanzapine, are used as alternatives in the treatment of BD. They are generally considered to be safe in pregnancy; however, they may increase the risk for gestational diabetes and the likelihood of having a large baby (Chisolm and Payne, 2016).

Menopause

Background. The menopause transition (peri-menopause) and early postmenopausal period are associated with risk for both recurrence of previous depression and new-onset depression (Bromberger et al., 2011; Cohen, 2006; Freeman, 2006). Depressive symptoms co-occur and overlap with menopausal symptoms, with hot flashes and night sweats identified as independent predictors of peri-menopausal depression (Frey et al., 2008). There are also numerous psychosocial challenges associated with the menopause transition which may contribute to a higher incidence of depression. Various factors including a history of pre-menstrual syndrome (Freeman et al., 2004), increased BMI (Maki et al., 2019), life stress (Woods et al., 2008) and a history of depression (Bromberger et al., 2011) appear to increase the risk of peri-menopausal depression. Their presence should prompt greater vigilance for depressive symptoms (Maki et al., 2019; Soares, 2019).

Assessment. When assessing women around menopausal age, clinicians should specifically elicit and assess the symptoms of menopause and psychosocial risk factors related to the perimenopause. To date, a specific rating scale for depressive symptoms in the perimenopause has not been validated. However, there are a number of validated menopause symptom and health-related quality of life scales that include mood items, that may be of use (e.g. Menopause Rating Scale, Heinemann et al., 2004; Menopause-specific Quality of Life Questionnaire, Hilditch et al., 1996). The possibility of early menopause should be considered and a menstrual history taken, especially noting any changes in menstrual function. This may be indicated by family history. Clinicians should also be aware of the additional risk of osteoporosis conferred by early menopause, which may be exacerbated by mood disorder or by medications which increase prolactin levels.

Mood swings occur more frequently during menopause transition but tend to be relatively short (Freeman et al., 2008). However, given that mood symptom severity increases in bipolar disorder late in menopause transition (Marsh et al., 2015) mood symptoms need to be evaluated carefully in patients known to have bipolar disorder.

Treatment. Antidepressants remain the first line pharmacological treatment for depression in peri- and postmenopausal women. Only desvenlafaxine has been studied sufficiently and proven efficacious for peri- and postmenopausal depression in two large RCTs (Clayton, 2013; Kornstein, 2010). However, there are also small open label studies that suggest efficacy for SSRIs, SNRIs and vortioxetine (Maki et al., 2019). Thus, based on data to date, it is recommended that medications be chosen based on prior efficacy and/or tolerability.

Evidence for oestrogen therapies. A recent systematic review that examined the efficacy of oestradiol in the treatment of depression (Rubinow, 2015), found that it may have efficacy in perimenopausal but not postmenopausal depressed women, consistent with the 'critical window' hypothesis, which suggests that the beneficial effects of oestradiol are observed only when it is given prior to cessation of ovarian activity (Soares, 2019).

A recent, high-quality RCT that investigated the efficacy of hormonal therapy (transdermal estradiol plus intermittent micronised progesterone) in preventing the onset of depressive symptoms in euthymic perimenopausal and early postmenopausal women (Gordon et al., 2018), found that women receiving active treatment were significantly less likely to develop depressive symptoms, compared with those receiving placebo (32.3% vs 17.3%). However, this requires replication. At present, we do not recommend oestrogen as prophylaxis of major depression in the perimenopause or menopause. In women who have previously presented with significant mood symptoms perimenstrually or had severe post-partum onset episodes of depression, the use of oestrogen prophylactically could be considered.

In women presenting with depression who are not already taking an antidepressant, it has been suggested that if there are significant menopausal and concurrent depressive symptoms, a brief trial (2–4 weeks) of monotherapy with transdermal estradiol may be helpful (Soares, 2019). Following this there should be an evaluation of the benefits and tolerability of hormone treatment, and it may then be necessary to consider augmentation with an antidepressant or switching to one altogether. However, we consider that the evidence at this point favours starting an antidepressant over first line treatment with oestrogen in this situation.

In peri and post-menopausal women already treated with antidepressants, without response, there is some evidence that estrogen-based therapy may augment the response to antidepressants. However, this should be limited to women with significant concurrent menopausal symptoms (Maki et al., 2019). If prescribing hormone replacement therapy (HRT), relevant risks and benefits must be discussed. Potential adverse effects include increased risk of venous thromboembolism and stroke with oral but not transdermal HRT (NICE guidelines 2015). A recent meta-analysis found a small but statistically significant increased risk of breast cancer associated with menopausal hormone therapy (Collaborative Group on Hormonal Factors in Breast Cancer 2019).

Evidence for psychological treatments of depression in menopause remains limited. One early review investigating cognitive-behavioral, behavioral and mindfulness-based treatments (Green et al., 2015) found only two relevant studies, both with positive results. The review was then expanded to include studies that had included depression symptoms as an outcome measure, and found some evidence that interventions targeting menopausal symptoms may be beneficial for depressive symptoms in the mild-moderate range. Psychological treatments are part of the management of all depressions (see above), and clinical tips for tailoring CBT to the physical and psychological features of menopause can be found at www.womens-health-concern.org/help-and-advice/factsheets/cognitive-behaviour-therapy-cbt-menopausal-symptoms/.

Older people

Medication issues. Paroxetine has a strong evidence base (Reynolds et al., 2006) but is more anticholinergic than other SSRIs and patients are more prone to develop discontinuation effects if it is stopped suddenly (Coupland et al., 1996). The risk of QTc prolongation and associated tachyarrhythmia is likely to be greater in the elderly, in patients with cardiovascular and other co-morbidity and in those on other pharmacotherapy, especially polypharmacy (Franchi et al., 2016). It is suggested that all antidepressants may carry this risk and that therefore QTc and clinical symptoms of arrhythmia should be monitored for all antidepressants (Aronow and Shamliyan, 2020). There is debate regarding whether particular agents

Recommendation Box 11. Management of depression in menopause		Grade
11.1	Psychological treatment should be offered as a foundational Action according to the Guidelines for mood disorders (see Figure 18)	CBR
11.2	In peri and post-menopausal depression treated with antidepressants with no response, and with significant menopausal symptoms, a trial of adjunctive transdermal oestrogen should be considered	CBR
11.3	Antidepressants should be first line in peri and post-menopausal depression. No individual agent has been shown to be superior. There is insufficient evidence to recommend oestrogen monotherapy.	CBR

CBR: consensus-based recommendations.

are more problematic in this regard. Among second generation antidepressants, it has been suggested that citalopram and escitalopram are differentially associated with QTc prolongation and arrhythmias (Qirjazi et al., 2016). However, it has been suggested that this risk exists also with other antidepressants (Aronow and Shamliyan, 2020). Where antidepressants are to be used in higher than standard doses in the elderly, baseline and steady state QTc monitoring is recommended. The maximum recommended dose of citalopram is 20 mg per day for patients older than 60 years of age (maximum dose 40 mg those under age 60) (US Food & Drug Administration, 2012). However, the risks and benefits of increasing the dose of citalopram in an elderly patient with a signal of benefit, compared with switching to another antidepressant should be considered.

Hyponatraemia is an important complication of antidepressant therapy in the elderly. The risk appears to be higher with SSRIs and SNRIs than with TCAs or NaSSAs. The risk is highest immediately after starting antidepressants and after 6 months is negligible (Lien, 2018). Urea and electrolytes should be measured at baseline and after 2 weeks of therapy.

Two antidepressants have been suggested to have cognitive enhancing properties in those with old age depression. Both duloxetine and vortioxetine (Katona et al., 2012; Raskin et al., 2007) have demonstrated improvements in verbal learning in elderly depressed patients, while vortioxetine has shown an improvement in a task measuring vigilance and processing speed. If these drugs are readily available and familiar to the practitioner they are suitable treatment options.

The benefits of lithium in severe mood disorders, and the risks of discontinuing treatment in those with bipolar disorder should be considered carefully. However, lithium should be used with greater caution in the elderly given increased susceptibility to worsening of cognitive function which can occur even at low serum levels (Malhi et al., 2016c; Shulman et al., 2019). There are concerns regarding ECG changes and cardiac safety with lithium therapy, which should prompt regular ECG monitoring (Mehta and Vannozzi, 2017).

Psychotherapy. Studies have suggested that both cognitive behavioural therapy (CBT) and interpersonal therapy (IPT) are effective in the treatment of depression in the

elderly (Cuijpers et al., 2006; Reynolds et al., 1999). In the acute phase of the illness the largest trial of a specific psychological treatment designed to help with cognitive problems was of problem solving therapy for depressed elderly patients with executive dysfunction (Alexopoulos et al., 2011). Problem solving therapy, compared with a control treatment significantly improved overall functioning over 12 months. However, it did not improve cognitive function. There is no evidence regarding psychotherapy for bipolar disorder specific to the elderly.

11.3. Special populations

Refugees and immigrants. Refugees are at markedly higher risk of developing mood disorders because of prior exposure to multiple trauma, forced separation from family and social networks, detention and post-migration difficulties (Charlson et al., 2019). Mood disorders in refugees commonly occur with comorbid PTSD, prolonged grief, adjustment reactions and somatic disorders. Although there is increasing evidence of psychological treatments for refugees that are based on trauma-focused cognitive behavior therapy principles, such as Narrative Exposure Therapy, these are largely focused on reducing PTSD symptoms (Neuner et al., 2008). The evidence base for treatments that specifically target mood disorders in refugees is insufficiently robust, although there is evidence that Interpersonal Psychotherapy can reduce depression in refugees (Bolton et al., 2007).

The assessment and treatment of refugees and immigrants is complicated because of cultural and language differences and it is important that clinicians are sensitive to the cultural context within which the patient is presenting. Some cultural and religious groups are likely to underreport suicidal ideation, and may be sensitive to questions regarding libido, or history of sexual assault. Clinicians also need to be aware of issues concerning gender, and some patients may be better assessed and treated by a clinician of the same sex. Clinicians also need to be aware of the need to work with professionally trained interpreters, and the challenges that this can introduce in terms of ensuring that interpreters can reliably convey subtle meanings of

questions and answers to allow the clinician to make the optimal clinical judgements.

Physical health in indigenous populations. Premature mortality is increased in bipolar disorder, partly related to an increased rate of cardiovascular disease (Correll et al., 2017; Cunningham et al., 2014; Druss et al., 2011; Firth et al., 2019b). There is also clear evidence of reduced life expectancy among those with severe mental illness in New Zealand (Cunningham et al., 2014). Higher levels of cardiovascular risk factors such as metabolic abnormalities have been seen among those from minority ethnic populations who experience severe mental illness (Carliner et al., 2014; De Caluwé et al., 2019). A recent study also suggests that in New Zealand, Māori with bipolar disorder had a higher level of physical morbidity and a higher risk of death from natural causes compared with non-Māori with bipolar disorder (Cunningham et al., 2020). These data indicate a particular need to focus on physical health in indigenous people with bipolar disorder and to be aware of the interaction between ethnicity, bipolar disorder and the metabolic risks associated with some medications for bipolar disorder.

Declaration of Conflicting Interests

G.S.M. has received grant or research support from National Health and Medical Research Council, Australian Rotary Health, NSW Health, American Foundation for Suicide Prevention, Ramsay Research and Teaching Fund, Elsevier, AstraZeneca, Janssen-Cilag, Lundbeck, Otsuka and Servier; and has been a consultant for AstraZeneca, Janssen-Cilag, Lundbeck, Otsuka and Servier. P.B. has received research support from the National Health and Medical Research Council, speaker fees from Servier, Janssen and the Australian Medical Forum, educational support from Servier and Lundbeck, has been a consultant for Servier, served on an advisory board for Lundbeck and has served as DSMC Chair for Douglas Pharmaceuticals. R.B. has received grant support in the last 5 years from the National Health and Medical Research Council, the Australian Research Council, TAL Insurance, and support for travel for advisory meetings to the World Health Organization. M.H. has received grant or research support in the last 5 years from the National Health and Medical Research Council, Medical Research Future Fund, Ramsay Health Research Foundation, Boehringer-Ingleheim, Douglas, Janssen-Cilag, Lundbeck, Lyndra, Otsuka, Praxis and Servier; and has been a consultant for Janssen-Cilag, Lundbeck, Otsuka and Servier. R.M. has received support for travel to education meetings from Servier and Lundbeck, speaker fees from Servier and Committee fees from Janssen. R.P. has received support for travel to educational meetings from Servier and Lundbeck and uses software for research at no cost from Scientific Brain Training Pro. G.M. has received grant support in the last 5 years from the National Health and Medical Research Council, the Mental Illness Research Fund, Victorian Medical Research Acceleration Fund, Canadian Institutes of Health Research, Readiness, SiSU Wellness and Barbara Dicker Foundation. D.B. has received funding to host webinars by Lundbeck, A.B.S. has shares/options in Baycrest Biotechnology Pty Ltd (pharmacogenetics company) and Greenfield Medicinal

Cannabis, has received speaking honoraria from Servier, Lundbeck and Otsuka Australia. The authors E.B., R.B., P.H. and B.L. declared no potential conflicts of interest with respect to the research, authorship and/or publication of this article.

Funding

The author(s) received no financial support for the research, authorship and/or publication of this article.

ORCID iDs

Gin S Malhi D https://orcid.org/0000-0002-4524-9091
Erica Bell D https://orcid.org/0000-0002-8483-8497
Philip Boyce D https://orcid.org/0000-0002-9816-7356
Richard Bryant D https://orcid.org/0000-0002-9607-819X
Malcolm Hopwood D https://orcid.org/0000-0001-6004-4521
Roger Mulder D https://orcid.org/0000-0002-8147-5838
Richard Porter D https://orcid.org/0000-0002-8695-3966
Ajeet B Singh D https://orcid.org/0000-0002-0853-7959

Supplemental material

Supplemental material for this article is available online.

Notes

- 1. The face-to-face meeting took place in Sydney, under the auspices of the RANZCP in December 2019. All but two of the MDC members attended and the whole working group participated in a total of 23 × 1-hour teleconference and videoconference calls in preparation of the guidelines, between July 2019 and July 2020.
- 2. Peer reviewers of the guidelines comprised three international and two domestic assessors. Two of the five assessors were female, two were full professors and two worked largely in private practice. One has extensive experience of mental health in primary care, one is a psychologist and the remaining four are psychiatrists. All have expertise and specialist interest in mood disorders.
- These can be solely depressive episodes, provided a diagnosis of bipolar disorder has already been made.
- It has been translated into numerous different languages and is available free of charge on line with training viewable on line (www.isbd.org/cognitive-assessment).
- As far as we know, there are no plans for it to be introduced in Australia or New Zealand.
- https://www.ranzcp.org/files/resources/college_statements/ practice_guidelines/ppg16-administration-of-repetitive-tran scranial-ma.aspx

References

Abeywardana S and Sullivan EA (2008) Congenital anomalies in Australia 2002-2003. Birth Anomalies Series No. 3. Sydney, NSW, Australia: AIHW National Perinatal Statistics Unit.

Adli M, Baethge C, Heinz A, et al. (2005) Is dose escalation of antidepressants a rational strategy after a medium -dose treatment has failed? *European Archives of Psychiatry and Clinical Neuroscience* 255: 387–400.

Agarkar S, Hurt SW and Young RC (2018) Speed of antidepressant response to electroconvulsive therapy in bipolar disorder vs. major depressive disorder. *Psychiatry Research* 265: 355–359.

Agnew-Blais J and Danese A (2016) Childhood maltreatment and unfavourable clinical outcomes in bipolar disorder: A systematic review and meta-analysis. *The Lancet Psychiatry* 3: 342–349.

- Ahern E, Kinsella S and Semkovska M (2018) Clinical efficacy and economic evaluation of online cognitive behavioral therapy for major depressive disorder: A systematic review and meta-analysis. Expert Review of Pharmacoeconomics & Outcomes Research 18: 25–41.
- Akiskal HS and Pinto O (1999) The evolving bipolar spectrum: Prototypes I, II, III, and IV. Psychiatric Clinics of North America 22: 517–534.
- Alda M (2017) Who are excellent lithium responders and why do they matter? World Psychiatry 16: 319–320.
- Aldao A, Nolen-Hoeksema S and Schweizer S (2010) Emotion-regulation strategies across psychopathology: A meta-analytic review. Clinical Psychology Review 30: 217–237.
- Alexopoulos GS, Raue PJ, Kiosses DN, et al. (2011) Problem-solving therapy and supportive therapy in older adults with major depression and executive dysfunction: Effect on disability. Archives of General Psychiatry 68: 33–41.
- Al-Karawi D and Jubair L (2016) Bright light therapy for nonseasonal depression: Meta-analysis of clinical trials. *Journal of Affective Disorders* 198: 64–71.
- Alloy LB, Peterson C, Abramson LY, et al. (1984) Attributional style and the generality of learned helplessness. *Journal of Personality and Social Psychology* 46: 681–687.
- Álvarez P, Salgado P and Pérez-Solá V (2019) Lithium: The survivor that came from the stars. *Bipolar Disorders* 21: 470–471.
- American Psychiatric Association (2013) Diagnostic and Statistical Manual of Mental Disorders: DSM-5. Arlington, VA: American Psychiatric Publishing.
- Anand S (2016) Ultrabrief electroconvulsive therapy for manic episodes of bipolar disorder. *The Journal of ECT* 32(4): 267–269.
- Anaya C, Martinez Aran A, Ayuso-Mateos JL, et al. (2012) A systematic review of cognitive remediation for schizo-affective and affective disorders. *Journal of Affective Disorders* 142: 13–21.
- Andersson G, Titov N, Dear BF, et al. (2019) Internet-delivered psychological treatments: From innovation to implementation. World Psychiatry 18: 20–28.
- Andrade C, Arumugham SS and Thirthalli J (2016) Adverse effects of electroconvulsive therapy. Psychiatric Clinics of North America 39: 513–530.
- Andrews G, Basu A, Cuijpers P, et al. (2018) Computer therapy for the anxiety and depression disorders is effective, acceptable and practical health care: An updated meta-analysis. *Journal of Anxiety Disorders* 55: 70–78.
- Angst J, Rössler W, Ajdacic-Gross V, et al. (2019) Differences between unipolar mania and bipolar-I disorder: Evidence from nine epidemiological studies. *Bipolar Disorders* 21: 437–448.
- Anisman H (2009) Cascading effects of stressors and inflammatory immune system activation: Implications for major depressive disorder. *Journal of Psychiatry & Neuroscience* 34: 4–20.
- Apolinário-Hagen J, Harrer M, Kählke F, et al. (2018) Public attitudes toward guided internet-based therapies: Web-based survey study. *JMIR Mental Health* 5: e10735.
- Appleton R, Connell C, Fairclough E, et al. (2019) Outcomes of young people who reach the transition boundary of child and adolescent mental health services: A systematic review. European Child & Adolescent Psychiatry 28: 1431–1446.
- Arnau-Soler A, Adams MJ, Clarke T-K, et al. (2019) A validation of the diathesis-stress model for depression in Generation Scotland. *Translational Psychiatry* 9: 25.
- Aronow WS and Shamliyan TA (2020) Effects of antidepressants on QT interval in people with mental disorders. Archives of Medical Science 16: 727–741.
- Ashdown-Franks G, Sabiston CM and Stubbs B (2019) The evidence for physical activity in the management of major mental illnesses: A concise overview to inform busy clinicians' practice and guide policy. *Current Opinion in Psychiatry* 32: 375–380.

- Ashman SB, Monk TH, Kupfer DJ, et al. (1999) Relationship between social rhythms and mood in patients with rapid cycling bipolar disorder. *Psychiatry Research* 86: 1–8.
- Austin M-P, Highet N and Group EW (2017) *Mental Health Care in the Perinatal Period: Australian Clinical Practice Guideline*. Melbourne, VIC, Australia: Centre of Perinatal Excellence.
- Austin M-P, Kildea S and Sullivan E (2007) Maternal mortality and psychiatric morbidity in the perinatal period: Challenges and opportunities for prevention in the Australian setting. *Medical Journal of Australia* 186: 364–367.
- Bach B (2018) Treating comorbid depression and personality disorders in DSM-5 and ICD-11. *The Lancet Psychiatry* 5: 874–875.
- Bahji A, Hawken ER, Sepehry AA, et al. (2019) ECT beyond unipolar major depression: Systematic review and meta-analysis of electroconvulsive therapy in bipolar depression. Acta Psychiatrica Scandinavica 139: 214–226.
- Baldwin DS, Montgomery SA, Nil R, et al. (2007) Discontinuation symptoms in depression and anxiety disorders. *International Journal of Neuropsychopharmacology* 10: 73–84.
- Balki M, Castro C and Ananthanarayan C (2006) Status epilepticus after electroconvulsive therapy in a pregnant patient. *International Journal of Obstetric Anesthesia* 15: 325–328.
- Bamelis LL, Evers SM, Spinhoven P, et al. (2014) Results of a multicenter randomized controlled trial of the clinical effectiveness of schema therapy for personality disorders. *American Journal of Psychiatry* 171: 305–322.
- Barbini B, Benedetti F, Colombo C, et al. (2005) Dark therapy for mania: A pilot study. *Bipolar Disorders* 7: 98–101.
- Barbuti M, Mainardi C, Pacchiarotti I, et al. (2019) The role of different patterns of psychomotor symptoms in major depressive episode: Pooled analysis of the BRIDGE and BRIDGE-II-MIX cohorts. *Bipolar Disorders* 21: 785–793.
- Bashir A, Morrissey H and Ball P (2018) Systematic review of the efficacy of pharmacological treatment alone vs. psychotherapy alone or the combination of both in the treatment of depressive disorders. *International Journal of Current Medical and Pharmaceutical* Research 4: 3198–3207.
- Bassett D (2012) Borderline personality disorder and bipolar affective disorder. Spectra or spectre? A review. *Australian and New Zealand Journal of Psychiatry* 46: 327–339.
- Bassett D, Mulder R, Outhred T, et al. (2017) Defining disorders with permeable borders: You say bipolar, I say borderline! *Bipolar Disorders* 19: 320–323.
- Bassett D, Parker G, Hamilton A, et al. (2019) Treatment-resistant depressive disorders: The when, how and what of augmentation therapy. Australian and New Zealand Journal of Psychiatry 53: 187–189.
- Batemann A and Fonagy P (2004) Psychotherapy for Borderline Personality Disorder: Mentalisation Based Treatment. Oxford: Oxford University Press.
- Bauer MS, Crits-Christoph P, Ball WA, et al. (1991) Independent assessment of manic and depressive symptoms by self-rating. Scale characteristics and implications for the study of Mania. Archives of General Psychiatry 48: 807–812.
- Baune BT and Malhi GS (2015) A review on the impact of cognitive dysfunction on social, occupational, and general functional outcomes in bipolar disorder. *Bipolar Disorders* 17(Suppl. 2): 41–55.
- Baxter J (2008) Māori Mental Health Needs Profile: A Review of the Evidence: Summary. Palmerston North, New Zealand: Te Rau Matatini; Wellington, New Zealand: Ministry of Health.
- Bayes A, Parker G and McClure G (2016a) Emotional dysregulation in those with bipolar disorder, borderline personality disorder and their comorbid expression. *Journal of Affective Disorders* 204: 103–111.
- Bayes A, Parker G and Paris J (2019) Differential diagnosis of bipolar II disorder and borderline personality disorder. Current Psychiatry Reports 21: 125.

- Bayes AJ, McClure G, Fletcher K, et al. (2016b) Differentiating the bipolar disorders from borderline personality disorder. *Acta Psychiatrica Scandinavica* 133: 187–195.
- Beach SR, Celano CM, Sugrue AM, et al. (2018) QT prolongation, Torsades de Pointes, and psychotropic medications: A 5-year update. Psychosomatics 59: 105–122.
- Beck AT and Freeman A (1990) Cognitive Therapy of Personality

 Disorders, New York: Guilford Press.
- Bell E, Boyce P, Porter R, et al. (2020) Could irritability be the key to unlocking the enigma of mixed states? *Bipolar Disorders*. Epub ahead of print 28 October. DOI: 10.1111/bdi.13029.
- Belsky J and Pluess M (2009) Beyond diathesis stress: Differential susceptibility to environmental influences. Psychological Bulletin 135: 885–908.
- Benadhira R, Thomas F, Bouaziz N, et al. (2017) A randomized, shamcontrolled study of maintenance rTMS for treatment-resistant depression (TRD). Psychiatry Research 258: 226–233.
- Benarous X, Consoli A, Guile JM, et al. (2017) Evidence-based treatments for youths with severely dysregulated mood: A qualitative systematic review of trials for SMD and DMDD. European Child & Adolescent Psychiatry 26: 5–23.
- Bender RE, Alloy LB, Sylvia LG, et al. (2010) Generation of life events in bipolar spectrum disorders: A re-examination and extension of the stress generation theory. *Journal of Clinical Psychology* 66: 907–926.
- Benson NM, Seiner SJ, Bolton P, et al. (2019) Acute phase treatment outcomes of electroconvulsive therapy in adolescents and young adults. *The Journal of ECT* 35: 178–183.
- Berber MJ (1998) FINISH: Remembering the discontinuation syndrome. Flu-like symptoms, Insomnia, Nausea, Imbalance, Sensory disturbances, and Hyperarousal (anxiety/agitation). *Journal of Clinical Psychiatry* 59: 255.
- Bergink V and Kushner SA (2014) Lithium during pregnancy. *American Journal of Psychiatry* 171: 712–715.
- Bergink V, Bouvy PF, Vervoort JS, et al. (2012) Prevention of postpartum psychosis and mania in women at high risk. *American Journal of Psychiatry* 169: 609–615.
- Berlim MT, Van Den Eynde F, Tovar-Perdomo S, et al. (2014) Response, remission and drop-out rates following high-frequency repetitive transcranial magnetic stimulation (rTMS) for treating major depression: A systematic review and meta-analysis of randomized, double-blind and sham-controlled trials. *Psychological Medicine* 44: 225–239.
- Berman RM, Cappiello A, Anand A, et al. (2000) Antidepressant effects of ketamine in depressed patients. *Biological Psychiatry*
- Beshai S, Dobson KS, Bockting CLH, et al. (2011) Relapse and recurrence prevention in depression: Current research and future prospects. *Clinical Psychology Review* 31: 1349–1360.
- Beutler LE, Someah K, Kimpara S, et al. (2016) Selecting the most appropriate treatment for each patient. *International Journal of Clinical and Health Psychology* 16: 99–108.
- Beuzon G, Timour Q and Saoud M (2017) Predictors of response to repetitive transcranial magnetic stimulation (rTMS) in the treatment of major depressive disorder. *L'Encéphale* 43: 3–9.
- Biesheuvel-Leliefeld KE, Kok GD, Bockting CL, et al. (2015) Effectiveness of psychological interventions in preventing recurrence of depressive disorder: Meta-analysis and meta-regression. *Journal of Affective Disorders* 174: 400–410.
- Blease CR, Lilienfeld SO and Kelley JM (2016) Evidence-based practice and psychological treatments: The imperatives of informed consent. *Frontiers in Psychology* 7: 1170.
- Bockting CL, Hollon SD, Jarrett RB, et al. (2015) A lifetime approach to major depressive disorder: The contributions of psychological interventions in preventing relapse and recurrence. *Clinical Psychology Review* 41: 16–26.
- Bojic S and Becerra R (2017) Mindfulness-based treatment for bipolar disorder: A systematic review of the literature. Europe's Journal of Psychology 13: 573–598.

Boland EM, Bender RE, Alloy LB, et al. (2012) Life events and social rhythms in bipolar spectrum disorders: An examination of social rhythm sensitivity. *Journal of Affective Disorders* 139: 264–272.

- Bolton P, Bass J, Betancourt T, et al. (2007) Interventions for depression symptoms among adolescent survivors of war and displacement in Northern Uganda: A randomized controlled trial. *Journal of the American Medical Association* 298: 519–527.
- Bonaccorso S, Ricciardi A, Zangani C, et al. (2019) Cannabidiol (CBD) use in psychiatric disorders: A systematic review. *NeuroToxicology* 74: 282–298.
- Bond DJ, Lam RW and Yatham LN (2010) Divalproex sodium versus placebo in the treatment of acute bipolar depression: A systematic review and meta-analysis. *Journal of Affective Disorders* 124: 228–234.
- Bora E and Ozerdem A (2017) Meta-analysis of longitudinal studies of cognition in bipolar disorder: Comparison with healthy controls and schizophrenia. *Psychological Medicine* 47: 2753–2766.
- Borbély AA (1982) A two process model of sleep regulation. *Human Neurobiology* 1: 195–204.
- Border R, Johnson EC, Evans LM, et al. (2019) No support for historical candidate gene or candidate gene-by-interaction hypotheses for major depression across multiple large samples. *American Journal of Psychiatry* 176: 376–387.
- Borrione L, Moffa AH, Martin D, et al. (2018) Transcranial direct current stimulation in the acute depressive episode: A systematic review of current knowledge. *The Journal of ECT* 34: 153–163.
- Bourne C, Aydemir O, Balanza-Martinez V, et al. (2013) Neuropsychological testing of cognitive impairment in euthymic bipolar disorder: An individual patient data meta-analysis. *Acta Psychiatrica Scandinavica* 128: 149–162.
- Bousman CA and Eyre HA (2020) 'Black box' pharmacogenetic decisionsupport tools in psychiatry. Brazilian Journal of Psychiatry 42: 113–115.
- Bousman CA, Arandjelovic K, Mancuso SG, et al. (2018) Pharmacogenetic tests and depressive symptom remission: A meta-analysis of randomized controlled trials. *Pharmacogenomics* 20: 37–47.
- Bowden CL, Calabrese JR, McElroy SL, et al. (2000) A randomized, placebo-controlled 12-month trial of divalproex and lithium in treatment of outpatients with bipolar I disorder. Divalproex Maintenance Study Group. Archives of General Psychiatry 57: 481–489.
- Bower P, Kontopantelis E, Sutton A, et al. (2013) Influence of initial severity of depression on effectiveness of low intensity interventions: Meta-analysis of individual patient data. *British Medical Journal* 346: f540.
- Boyce P, Hopwood M, Morris G, et al. (2020) Switching antidepressants in the treatment of major depression: When, how and what to switch to? *Journal of Affective Disorders* 261: 160–163.
- Bromberger JT, Kravitz HM, Chang YF, et al. (2011) Major depression during and after the menopausal transition: Study of Women's Health Across the Nation (SWAN). *Psychological Medicine* 41: 1879–1888.
- Brühl A, Kley H, Grocholewski A, et al. (2019) Child maltreatment, peer victimization, and social anxiety in adulthood: A cross-sectional study in a treatment-seeking sample. BMC Psychiatry 19: 418.
- Brunelin J, Jalenques I, Trojak B, et al. (2014) The efficacy and safety of low frequency repetitive transcranial magnetic stimulation for treatment-resistant depression: The results from a large multicenter French RCT. Brain Stimulation 7: 855–863.
- Brunoni AR, Chaimani A, Moffa AH, et al. (2017) Repetitive transcranial magnetic stimulation for the acute treatment of major depressive episodes: A systematic review with network meta-analysis. *JAMA Psychiatry* 74: 143–152.
- Brunoni AR, Sampaio-Junior B, Moffa AH, et al. (2019) Noninvasive brain stimulation in psychiatric disorders: A primer. *Brazilian Journal* of *Psychiatry* 41: 70–81.
- Brus O, Cao Y, Hammar Å, et al. (2019) Lithium for suicide and readmission prevention after electroconvulsive therapy for unipolar depression: Population-based register study. BJPsych Open 5: e46.

- Bryant RA, Gibbs L, Gallagher HC, et al. (2017) Longitudinal study of changing psychological outcomes following the Victorian Black Saturday bushfires. Australian and New Zealand Journal of Psychiatry 52: 542–551.
- Bryant RA, Kenny L, Joscelyne A, et al. (2014) Treating prolonged grief disorder: A randomized clinical trial. JAMA Psychiatry 71: 1332–1339.
- Bschor T, Kern H, Henssler J, et al. (2018) Switching the antidepressant after nonresponse in adults with major depression: A systematic literature search and meta-analysis. *The Journal of Clinical Psychiatry* 79: 16r10749.
- Buckman JEJ, Underwood A, Clarke K, et al. (2018) Risk factors for relapse and recurrence of depression in adults and how they operate: A four-phase systematic review and meta-synthesis. Clinical Psychology Review 64: 13–38.
- Burdick KE, Russo M, Frangou S, et al. (2014) Empirical evidence for discrete neurocognitive subgroups in bipolar disorder: Clinical implications. *Psychological Medicine* 44: 3083–3096.
- Cai N, Chang S, Li Y, et al. (2015) Molecular signatures of major depression. Current Biology 25: 1146–1156.
- Calabrese JR, Keck PE Jr, Macfadden W, et al. (2005) A randomized, double-blind, placebo-controlled trial of quetiapine in the treatment of bipolar I or II depression. *American Journal of Psychiatry* 162: 1351–1360.
- Calaway K, Coshal S, Jones K, et al. (2016) A systematic review of the safety of electroconvulsive therapy use during the first trimester of pregnancy. *The Journal of ECT* 32: 230–235.
- Canuso CM, Singh JB, Fedgchin M, et al. (2019) Efficacy and safety of intranasal esketamine for the rapid reduction of symptoms of depression and suicidality in patients at imminent risk for suicide: Results of a double-blind, randomized, placebo-controlled study. Focus 17: 55–65.
- Cao X, Deng C, Su X, et al. (2018) Response and remission rates following high-frequency vs. low-frequency Repetitive Transcranial Magnetic Stimulation (rTMS) over right DLPFC for treating Major Depressive Disorder (MDD): A meta-analysis of randomized, doubleblind trials. Frontiers in Psychiatry 9: 413.
- Carlbring P, Andersson G, Cuijpers P, et al. (2018) Internet-based vs. face-to-face cognitive behavior therapy for psychiatric and somatic disorders: An updated systematic review and meta-analysis. *Cognitive Behaviour Therapy* 47: 1–18.
- Carliner H, Collins PY, Cabassa LJ, et al. (2014) Prevalence of cardiovascular risk factors among racial and ethnic minorities with schizophrenia spectrum and bipolar disorders: A critical literature review. Comprehensive Psychiatry 55: 233–247.
- Carpenter LL, Janicak PG, Aaronson ST, et al. (2012) Transcranial magnetic stimulation (TMS) for major depression: A multisite, naturalistic, observational study of acute treatment outcomes in clinical practice. *Depression and Anxiety* 29: 587–596.
- Carter T, Bastounis A, Guo B, et al. (2019) The effectiveness of exercise-based interventions for preventing or treating postpartum depression: A systematic review and meta-analysis. Archives of Women's Mental Health 22: 37–53.
- Caspi A, Sugden K, Moffitt TE, et al. (2003) Influence of life stress on depression: Moderation by a polymorphism in the 5-HTT gene. *Science* 301: 386–389.
- Cassiers LML, Niemegeers P, Fransen E, et al. (2019) Neuroendocrine and inflammatory effects of childhood trauma following psychosocial and inflammatory stress in women with remitted major depressive disorder. *Brain Sciences* 9: 375.
- Celano CM, Gomez-Bernal F, Mastromauro CA, et al. (2020) A positive psychology intervention for patients with bipolar depression: A randomized pilot trial. *Journal of Mental Health* 29: 60–68.
- Chahine G, Short B, Spicer K, et al. (2014) Regional cerebral blood flow changes associated with Focal Electrically Administered Seizure Therapy (FEAST). *Brain Stimulation* 7: 483–485.
- Chandan JSM, Thomas TM, Gokhale KMM, et al. (2019) The burden of mental ill health associated with childhood maltreatment in the UK,

- using The Health Improvement Network database: A population-based retrospective cohort study. *The Lancet Psychiatry* 6: 926–934.
- Chapman AL (2019) Borderline personality disorder and emotion dysregulation. Development and Psychopathology 31: 1143–1156.
- Charlson F, Van Ommeren M, Flaxman A, et al. (2019) New WHO prevalence estimates of mental disorders in conflict settings: A systematic review and meta-analysis. *The Lancet* 394: 240–248.
- Chen J-J, Zhao L-B, Liu Y-Y, et al. (2017) Comparative efficacy and acceptability of electroconvulsive therapy versus repetitive transcranial magnetic stimulation for major depression: A systematic review and multiple-treatments meta-analysis. *Behavioural Brain Research* 320: 30–36.
- Chen M, Fitzgerald HM, Madera JJ, et al. (2019a) Functional outcome assessment in bipolar disorder: A systematic literature review. *Bipolar Disorders* 21: 194–214.
- Chen R, Zhu X, Capitão LP, et al. (2019b) Psychoeducation for psychiatric inpatients following remission of a manic episode in bipolar I disorder: A randomized controlled trial. *Bipolar Disorders* 21: 76–85.
- Cheung AH, Zuckerbrot RA, Jensen PS, et al. (2018) Guidelines for Adolescent Depression in Primary Care (GLAD-PC): Part II. Treatment and ongoing management. *Pediatrics* 141: e20174082.
- Chiang KJ, Tsai JC, Liu D, et al. (2017) Efficacy of cognitive-behavioral therapy in patients with bipolar disorder: A meta-analysis of randomized controlled trials. *PLoS ONE* 12: e0176849.
- Chisolm MS and Payne JL (2016) Management of psychotropic drugs during pregnancy. British Medical Journal 532: h5918.
- Chojnacka M, Antosik-Wójcińska AZ, Dominiak M, et al. (2016) A shamcontrolled randomized trial of adjunctive light therapy for non-seasonal depression. *Journal of Affective Disorders* 203: 1–8.
- Chouinard G and Chouinard VA (2015) New classification of selective serotonin reuptake inhibitor withdrawal. *Psychotherapy and Psychosomatics* 84: 63–71.
- Chu CS, Stubbs B, Chen TY, et al. (2018) The effectiveness of adjunct mindfulness-based intervention in treatment of bipolar disorder: A systematic review and meta-analysis. *Journal of Affective Disorders* 225: 234–245.
- Cipriani A, Barbui C, Salanti G, et al. (2011) Comparative efficacy and acceptability of antimanic drugs in acute mania: A multiple-treatments meta-analysis. *The Lancet* 378: 1306–1315.
- Cipriani A, Furukawa TA, Salanti G, et al. (2009) Comparative efficacy and acceptability of 12 new-generation antidepressants: A multipletreatments meta-analysis. *The Lancet* 373: 746–758.
- Cipriani A, Furukawa TA, Salanti G, et al. (2018) Comparative efficacy and acceptability of 21 antidepressant drugs for the acute treatment of adults with major depressive disorder: A systematic review and network meta-analysis. *Focus* 16: 420–429.
- Cipriani A, Zhou X, Del Giovane C, et al. (2016) Comparative efficacy and tolerability of antidepressants for major depressive disorder in children and adolescents: A network meta-analysis. *The Lancet* 388: 881–890.
- Clark DM, Canvin L, Green J, et al. (2018) Transparency about the outcomes of mental health services (IAPT approach): An analysis of public data. *The Lancet* 391: 679–686.
- Clarkin JF, Yeomans FE and Kernberg OE (1999) *Psychotherapy for Borderline Personality*. New York: John Wiley & Sons.
- Clayton AH, Kornstein SG, Dunlop BW, et al. (2013) Efficacy and safety of desvenlafaxine 50 mg/d in a randomized, placebo-controlled study of perimenopausal and postmenopausal women with major depressive disorder. *Journal of Clinical Psychiatry* 74: 1010–1017.
- Cohen LS (2006) Risk for new onset of depression during the menopausal transition: The harvard study of moods and cycles. *Archives of General Psychiatry* 63: 385–390.
- Coles AS, Sasiadek J and George TP (2019) Pharmacotherapies for cooccurring substance use and bipolar disorders: A systematic review. *Bipolar Disorders* 21: 595–610.

Colodro-Conde L, Couvy-Duchesne B, Zhu G, et al. (2018) A direct test of the diathesis -stress model for depression. *Molecular Psychiatry* 23: 1590–1596.

- Commonwealth of Australia (2013) A National Framework for Recovery-Oriented Mental Health Services: Policy and Theory. Canberra, ACT, Australia: Commonwealth of Australia.
- Connolly Gibbons MB, Gallop R, Thompson D, et al. (2016) Comparative effectiveness of cognitive therapy and dynamic psychotherapy for major depressive disorder in a community mental health setting: A randomized clinical noninferiority trial. *JAMA Psychiatry* 73: 904–911.
- Correll CU, Solmi M, Veronese N, et al. (2017) Prevalence, incidence and mortality from cardiovascular disease in patients with pooled and specific severe mental illness: A large-scale meta-analysis of 3,211,768 patients and 113,383,368 controls. World Psychiatry 16: 163–180.
- Corroon J and Phillips JA (2018) A cross-sectional study of cannabidiol users. *Cannabis and Cannabinoid Research* 3: 152–161.
- Coshal S, Jones K, Coverdale J, et al. (2019) An overview of reviews on the safety of electroconvulsive therapy administered during pregnancy. *Journal of Psychiatric Practice* 25: 2–6.
- Coupland NJ, Bell CJ and Potokar JP (1996) Serotonin reuptake inhibitor withdrawal. *Journal of Clinical Psychopharmacology* 16: 356–362.
- Courtois CA and Brown LS (2019) Guideline orthodoxy and resulting limitations of the American Psychological Association's Clinical Practice Guideline for the Treatment of PTSD in Adults. *Psychotherapy* 56: 329–339.
- Cox GR, Callahan P, Churchill R, et al. (2014) Psychological therapies versus antidepressant medication, alone and in combination for depression in children and adolescents. The Cochrane Database of Systematic Reviews 11: CD008324.
- Craddock N and Sklar P (2013) Genetics of bipolar disorder. *The Lancet* 381: 1654–1662.
- Crawford MJ, Koldobsky N, Mulder R, et al. (2011) Classifying personality disorder according to severity. *Journal of Personality Disorders* 25: 321–330.
- Cristea IA, Gentili C, Cotet CD, et al. (2017) Efficacy of psychotherapies for borderline personality disorder: A systematic review and metaanalysis. *JAMA Psychiatry* 74: 319–328.
- Cross-Disorder Group of the Psychiatric Genomics Consortium (2013)
 Identification of risk loci with shared effects on five major psychiatric disorders: A genome-wide analysis. *The Lancet* 381: 1371–1379.
- Crowe M, Inder M, Swartz HA, et al. (2020) Social rhythm therapy A potentially translatable psychosocial intervention for bipolar disorder. *Bipolar Disorders* 22: 121–127.
- Cuijpers P (2017) Four decades of outcome research on psychotherapies for adult depression: An overview of a series of meta-analyses. Canadian Psychology 58: 7–19.
- Cuijpers P, Berking M, Andersson G, et al. (2013) A meta-analysis of cognitive-behavioural therapy for adult depression, alone and in comparison with other treatments. *The Canadian Journal of Psychiatry* 58: 376–385.
- Cuijpers P, De Wit L, Kleiboer A, et al. (2018) Problem-solving therapy for adult depression: An updated meta-analysis. *European Psychiatry* 48: 27–37.
- Cuijpers P, Noma H, Karyotaki E, et al. (2019a) Effectiveness and acceptability of cognitive behavior therapy delivery formats in adults with depression: A network meta-analysis. *JAMA Psychiatry* 76: 700–707.
- Cuijpers P, Noma H, Karyotaki E, et al. (2020) A network meta-analysis of the effects of psychotherapies, pharmacotherapies and their combination in the treatment of adult depression. World Psychiatry 19: 92–107.
- Cuijpers P, Reijnders M and Huibers MJH (2019b) The role of common factors in psychotherapy outcomes. *Annual Review of Clinical Psychology* 15: 207–231.

- Cuijpers P, Sijbrandij M, Koole SL, et al. (2014a) Adding psychotherapy to antidepressant medication in depression and anxiety disorders: A meta-analysis. World Psychiatry 13: 56–67.
- Cuijpers P, Turner EH, Mohr DC, et al. (2014b) Comparison of psychotherapies for adult depression to pill placebo control groups: A meta-analysis. *Psychological Medicine* 44: 685–695.
- Cuijpers P, Van Straten A and Smit F (2006) Psychological treatment of late-life depression: A meta-analysis of randomized controlled trials. *International Journal of Geriatric Psychiatry* 21: 1139–1149.
- Cuijpers P, Van Straten A, Warmerdam L, et al. (2009) Psychotherapy versus the combination of psychotherapy and pharmacotherapy in the treatment of depression: A meta-analysis. *Depression and Anxiety* 26: 279–288
- Cuijpers P, Weitz E, Karyotaki E, et al. (2015) The effects of psychological treatment of maternal depression on children and parental functioning: A meta-analysis. European Child & Adolescent Psychiatry 24: 237–245.
- Cunningham JEA, Stamp JA and Shapiro CM (2019) Sleep and major depressive disorder: A review of non-pharmacological chronotherapeutic treatments for unipolar depression. Sleep Medicine 61: 6–18.
- Cunningham R, Sarfati D, Peterson D, et al. (2014) Premature mortality in adults using New Zealand psychiatric services. The New Zealand Medical Journal 127: 31–41.
- Cunningham R, Stanley J, Haitana T, et al. (2020) The physical health of Māori with bipolar disorder. Australian and New Zealand Journal of Psychiatry 54: 1107–1114.
- Daly EJ, Singh JB, Fedgchin M, et al. (2018) Efficacy and safety of intranasal esketamine adjunctive to oral antidepressant therapy in treatment-resistant depression: A randomized clinical trial. *JAMA Psychiatry* 75: 139–148.
- Daly EJ, Trivedi MH, Janik A, et al. (2019) Efficacy of esketamine nasal spray plus oral antidepressant treatment for relapse prevention in patients with treatment-resistant depression: A randomized clinical trial. *JAMA Psychiatry* 76: 893–903.
- Dartois LL, Stutzman DL and Morrow M (2019) L-methylfolate augmentation to antidepressants for adolescents with treatment-resistant depression: A case series. *Journal of Child and Adolescent Psychopharmacology* 29: 386–391.
- Das P, Coulston CM, Bargh DM, et al. (2013) Neural antecedents of emotional disorders: A functional magnetic resonance imaging study of subsyndromal emotional symptoms in adolescent girls. *Biological Psychiatry* 74: 265–272.
- Davies J and Read J (2019) A systematic review into the incidence, severity and duration of antidepressant withdrawal effects: Are guidelines evidence-based? Addictive Behaviors 97: 111–121.
- Davis LL, Bartolucci A and Petty F (2005) Divalproex in the treatment of bipolar depression: A placebo-controlled study. *Journal of Affective Disorders* 85: 259–266.
- Deacon G, Kettle C, Hayes D, et al. (2017) Omega 3 polyunsaturated fatty acids and the treatment of depression. Critical Reviews in Food Science and Nutrition 57: 212–223.
- Dean OM, Gliddon E, Van Rheenen TE, et al. (2018) An update on adjunctive treatment options for bipolar disorder. *Bipolar Disorders* 20: 87–96
- Debonnel G, Saint-André É, Hébert C, et al. (2007) Differential physiological effects of a low dose and high doses of venlafaxine in major depression. *International Journal of Neuropsychopharmacology* 10: 51–61.
- De Caluwé L, Van Buitenen N, Gelan PJ, et al. (2019) Prevalence of metabolic syndrome and its associated risk factors in an African– Caribbean population with severe mental illness. *Psychiatry Research* 281: 112558.
- De Maat SM, Dekker J, Schoevers RA, et al. (2007) Relative efficacy of psychotherapy and combined therapy in the treatment of depression: A meta-analysis. *European Psychiatry* 22: 1–8.
- Demant KM, Vinberg M, Kessing LV, et al. (2015) Effects of short-term cognitive remediation on cognitive dysfunction in partially or fully

remitted individuals with bipolar disorder: Results of a randomised controlled trial. *PLoS ONE* 10: e0127955.

- Department for Children, Schools and Families (2010) CAMHS: Fourtier Strategic Framework (ed. Department for Children, Schools and Families). Available at: webarchive.nationalarchives.gov.uk/ 20100202120904/http://www.dcsf.gov.uk/everychildmatters/hea lthandwellbeing/mentalhealthissues/camhs/fourtierstrategicframe work/fourtierstrategicframework/ (accessed 24 November 2020).
- Déry M, Lapalme M, Jagiellowicz J, et al. (2017) Predicting depression and anxiety from oppositional defiant disorder symptoms in elementary school-age girls and boys with conduct problems. Child Psychiatry & Human Development 48: 53–62.
- Dessens FM, van Paassen J, van Westerloo DJ, et al. (2016) Electroconvulsive therapy in the intensive care unit for the treatment of catatonia: A case series and review of the literature. General Hospital Psychiatry 38: 37–41.
- De Vries YA, Roest AM, Bos EH, et al. (2019) Predicting antidepressant response by monitoring early improvement of individual symptoms of depression: Individual patient data meta-analysis. The British Journal of Psychiatry 214: 4–10.
- Diav-Citrin O, Shechtman S, Tahover E, et al. (2014) Pregnancy outcome following in utero exposure to lithium: A prospective, comparative, observational study. *American Journal of Psychiatry* 171: 785–794.
- Douglas KM, Gallagher P, Robinson LJ, et al. (2018) Prevalence of cognitive impairment in major depression and bipolar disorder. *Bipolar Disorders* 20: 260–274.
- Driessen E, Dekker JJM, Peen J, et al. (2020) The efficacy of adding short-term psychodynamic psychotherapy to antidepressants in the treatment of depression: A systematic review and meta-analysis of individual participant data. Clinical Psychology Review 80: 101886.
- Driessen E, Hegelmaier LM, Abbass AA, et al. (2015a) The efficacy of short-term psychodynamic psychotherapy for depression: A metaanalysis update. Clinical Psychology Review 42: 1–15.
- Driessen E, Hollon SD, Bockting CLH, et al. (2015b) Does publication bias inflate the apparent efficacy of psychological treatment for major depressive disorder? A systematic review and meta-analysis of US National Institutes of Health-funded trials. PLoS ONE 10: e0137864.
- Driessen E, Smits N, Dekker JJM, et al. (2016) Differential efficacy of cognitive behavioral therapy and psychodynamic therapy for major depression: A study of prescriptive factors. *Psychological Medicine* 46: 731–744.
- Driessen E, Van HL, Peen J, et al. (2017) Cognitive-behavioral versus psychodynamic therapy for major depression: Secondary outcomes of a randomized clinical trial. *Journal of Consulting and Clinical Psychology* 85: 653–663.
- Druss BG, Zhao L, Von Esenwein S, et al. (2011) Understanding excess mortality in persons with mental illness: 17-year follow up of a nationally representative US survey. *Medical Care* 49: 599–604.
- Duffy A, Carlson G, Dubicka B, et al. (2020) Pre-pubertal bipolar disorder: Origins and current status of the controversy. *International Journal of Bipolar Disorders* 8: 18.
- Duffy A, Keown-Stoneman CDG, Goodday SM, et al. (2019) Daily and weekly mood ratings using a remote capture method in high-risk offspring of bipolar parents: Compliance and symptom monitoring. *Bipolar Disorders* 21: 159–167.
- Dunlop BW, LoParo D, Kinkead B, et al. (2019) Benefits of sequentially adding cognitive-behavioral therapy or antidepressant medication for adults with nonremitting depression. *American Journal of Psychiatry* 176: 275–286.
- Dunner DL, Aaronson ST, Sackeim HA, et al. (2014) A multisite, naturalistic, observational study of transcranial magnetic stimulation for patients with pharmacoresistant major depressive disorder: Durability of benefit over a 1-year follow-up period. *The Journal of Clinical Psychiatry* 75: 1394–1401.
- Durgam S, Earley W, Lipschitz A, et al. (2016) An 8-week randomized, double-blind, placebo-controlled evaluation of the safety and efficacy of cariprazine in patients with bipolar I depression. *American Journal* of Psychiatry 173: 271–281.

- Eastman CI, Young MA, Fogg LF, et al. (1998) Bright light treatment of winter depression: A placebo-controlled trial. Archives of General Psychiatry 55: 883–889.
- Edgar N and McClung CA (2013) Major depressive disorder: A loss of circadian synchrony? *Bioessays* 35: 940–944.
- Ehlers CL, Frank E and Kupfer DJ (1988) Social zeitgebers and biological rhythms. A unified approach to understanding the etiology of depression. *Archives of General Psychiatry* 45: 948–952.
- Elias A, Ramalingam J, Abidi N, et al. (2016) Ultrabrief electroconvulsive therapy for mania: Data from 11 acute treatment courses. *The Journal of ECT* 32(4): 270–72.
- Elias A, Phutane VH, Clarke S, et al. (2018) Electroconvulsive therapy in the continuation and maintenance treatment of depression: Systematic review and meta-analyses. Australian & New Zealand Journal of Psychiatry 52: 415–424.
- Emslie GJ, Mayes T, Porta G, et al. (2010) Treatment of Resistant Depression in Adolescents (TORDIA): Week 24 outcomes. *American Journal of Psychiatry* 167: 782–791.
- Entringer S, Buss C and Wadhwa PD (2015) Prenatal stress, development, health and disease risk: A psychobiological perspective – 2015 Curt Richter Award Paper. *Psychoneuroendocrinology* 62: 366–375.
- Erbe D, Eichert H-C, Riper H, et al. (2017) Blending face-to-face and internet-based interventions for the treatment of mental disorders in adults: Systematic review. *Journal of Medical Internet Research* 19: e306.
- Estrada-Prat X, Van Meter AR, Camprodon-Rosanas E, et al. (2019) Childhood factors associated with increased risk for mood episode recurrences in bipolar disorder – A systematic review. *Bipolar Disorders* 21: 483–502.
- Fang H, Tu S, Sheng J, et al. (2019) Depression in sleep disturbance: A review on a bidirectional relationship, mechanisms and treatment. *Journal of Cellular and Molecular Medicine* 23: 2324–2332.
- Fang Y, Scott L, Song P, et al. (2020) Genomic prediction of depression risk and resilience under stress. *Nature Human Behaviour* 4: 111–118.
- Farias CDA, Cardoso TDA, Mondin TC, et al. (2019) Clinical outcomes and childhood trauma in bipolar disorder: A community sample of young adults. *Psychiatry Research* 275: 228–232.
- Faurholt-Jepsen M, Frost M, Busk J, et al. (2019) Is smartphone-based mood instability associated with stress, quality of life, and functioning in bipolar disorder? *Bipolar Disorders* 21: 611–620.
- Firth J, Marx W, Dash S, et al. (2019a) The effects of dietary improvement on symptoms of depression and anxiety: A meta-analysis of randomized controlled trials. *Psychosomatic Medicine* 81: 265–280.
- Firth J, Siddiqi N, Koyanagi A, et al. (2019b) The Lancet Psychiatry Commission: A blueprint for protecting physical health in people with mental illness. *The Lancet Psychiatry* 6: 675–712.
- Fitzgerald PB, Hoy KE, Anderson RJ, et al. (2016) A study of the pattern of response to rTMS treatment in depression. *Depression and Anxiety* 33: 746–753.
- Fletcher K, Foley F and Murray G (2018a) Web-based self-management programs for bipolar disorder: Insights from the online, recovery-oriented bipolar individualised tool project. *Journal of Medical Internet Research* 20: e11160.
- Fletcher K, Foley F, Thomas N, et al. (2018b) Web-based intervention to improve quality of life in late stage bipolar disorder (ORBIT): Randomised controlled trial protocol. *BMC Psychiatry* 18: 221.
- Flygare A-L, Engström I, Hasselgren M, et al. (2020) Internet-based CBT for patients with depressive disorders in primary and psychiatric care: Is it effective and does comorbidity affect outcome? *Internet Interventions* 19: 100303.
- Fonagy P (2015) The effectiveness of psychodynamic psychotherapies: An update. *World Psychiatry* 14: 137–150.
- Fowler JC, Madan A, Allen JG, et al. (2019) Differentiating bipolar disorder from borderline personality disorder: Diagnostic accuracy of the difficulty in emotion regulation scale and personal-

- ity inventory for DSM-5. Journal of Affective Disorders 245: 856-860
- Franchi C, Ardoino I, Rossio R, et al. (2016) Prevalence and risk factors associated with use of QT-prolonging drugs in hospitalized older people. *Drugs & Aging* 33: 53–61.
- Frank E, Kupfer DJ, Perel JM, et al. (1993) Comparison of full-dose versus half-dose pharmacotherapy in the maintenance treatment of recurrent depression. *Journal of Affective Disorders* 27: 139–145.
- Fraser LM, O'Carroll RE and Ebmeier KP (2008) The effect of electroconvulsive therapy on autobiographical memory: A systematic review. *The Journal of ECT* 24: 10–17.
- Freeman EW, Sammel MD, Liu L, et al. (2004) Hormones and menopausal status as predictors of depression in women in transition to menopause. *Archives of General Psychiatry* 61: 62–70.
- Freeman EW, Sammel MD, Lin H, et al. (2008) Symptoms in the menopausal transition: Hormone and behavioral correlates. *Obstetrics & Gynecology* 111: 127–136.
- Freeman EW, Sammel MD, Rinaudo PJ, et al. (2004) Premenstrual syndrome as a predictor of menopausal symptoms. *Obstetrics & Gynecology* 103: 960–966.
- Frey BN, Lord C and Soares CN (2008) Depression during menopausal transition: A review of treatment strategies and pathophysiological correlates. *Menopause International* 14: 123–128.
- Fristad MA and MacPherson HA (2014) Evidence-based psychosocial treatments for child and adolescent bipolar spectrum disorders. Journal of Clinical Child & Adolescent Psychology 43: 339–355.
- Fu D, Canuso C, Ionescu D, et al. (2019a) Esketamine nasal spray for rapid reduction of major depressive disorder symptoms in adult patients at imminent risk for suicide: ASPIRE-1, a phase 3 randomized study. Poster presented at psych congress 2019: Poster 138, San Diego, CA. Available at: www.psychcongress.com/posters/esketamine-nasalspray-rapid-reduction-major-depressive-disorder-symptoms-adultpatients (accessed 24 November 2020).
- Fu Y, Shen X and Huang W (2019b) Association between depression and risk of triggering ventricular arrhythmias: A meta-analysis. *International Journal of Clinical Pharmacology and Therapeutics* 57: 306–314.
- Furukawa TA, Cipriani A, Cowen PJ, et al. (2019) Optimal dose of selective serotonin reuptake inhibitors, venlafaxine, and mirtazapine in major depression: A systematic review and dose-response meta-analysis. *The Lancet Psychiatry* 6: 601–609.
- Galatzer-Levy IR and Bonanno GA (2012) Beyond normality in the study of bereavement: Heterogeneity in depression outcomes following loss in older adults. *Social Science & Medicine* 74: 1987–1994.
- Galbally M, Bergink V, Vigod SN, et al. (2018) Breastfeeding and lithium: Is breast always best? *The Lancet Psychiatry* 5: 534–536.
- Galbally M, Lewis AJ, Lum J, et al. (2009) Serotonin discontinuation syndrome following in utero exposure to antidepressant medication: Prospective controlled study. Australian and New Zealand Journal of Psychiatry 43: 846–854.
- Garnaat SL, Yuan S, Wang H, et al. (2018) Updates on transcranial magnetic stimulation therapy for major depressive disorder. *Psychiatric Clinics of North America* 41: 419–431.
- Gaspersz R, Lamers F, Kent JM, et al. (2017) Longitudinal predictive validity of the DSM-5 anxious distress specifier for clinical outcomes in a large cohort of patients with major depressive disorder. *The Journal of Clinical Psychiatry* 78: 207–213.
- Geddes JR, Calabrese JR and Goodwin GM (2009) Lamotrigine for treatment of bipolar depression: Independent meta-analysis and meta-regression of individual patient data from five randomised trials. *The British Journal of Psychiatry* 194: 4–9.
- Geddes JR, Gardiner A, Rendell J, et al. (2016) Comparative evaluation of quetiapine plus lamotrigine combination versus quetiapine monotherapy (and folic acid versus placebo) in bipolar depression (CEQUEL): A 2 x 2 factorial randomised trial. *The Lancet Psychiatry* 3: 31–39.
- Geduldig ET and Kellner CH (2016) Electroconvulsive therapy in the elderly: New findings in geriatric depression. Current Psychiatry Reports 18: 40.

- Gentile S (2014) Risks of neurobehavioral teratogenicity associated with prenatal exposure to valproate monotherapy: A systematic review with regulatory repercussions. CNS Spectrums 19: 305–315.
- Geoffroy PA, Schroder CM, Reynaud E, et al. (2019) Efficacy of light therapy versus antidepressant drugs, and of the combination versus monotherapy, in major depressive episodes: A systematic review and meta-analysis. Sleep Medicine Reviews 48: 101213.
- Gershon A, Johnson SL, Thomas L, et al. (2019) Double trouble: Weekend sleep changes are associated with increased impulsivity among adolescents with bipolar I disorder. *Bipolar Disorders* 21: 132–141.
- Ghaemi SN, Gilmer WS, Goldberg JF, et al. (2007) Divalproex in the treatment of acute bipolar depression: A preliminary double-blind, randomized, placebo-controlled pilot study. *The Journal of Clinical Psychiatry* 68: 1840–1844.
- Gibb BE, Butler AC and Beck JS (2003) Childhood abuse, depression, and anxiety in adult psychiatric outpatients. *Depression and Anxiety* 17: 226–228.
- Giesen-Bloo J, Van Dyck R, Spinhoven P, et al. (2006) Outpatient psychotherapy for borderline personality disorder: Randomized trial of schema-focused therapy vs transference-focused psychotherapy. *Archives of General Psychiatry* 63: 649–658.
- Gijsman HJ, Geddes JR, Rendell JM, et al. (2004) Antidepressants for bipolar depression: A systematic review of randomized, controlled trials. American Journal of Psychiatry 161: 1537–1547.
- Gill SP and Kellner CH (2019) Clinical practice recommendations for continuation and maintenance electroconvulsive therapy for depression: Outcomes from a review of the evidence and a consensus workshop held in Australia in May 2017. The Journal of ECT 35: 14–20.
- Gilman SE, Ni MY, Dunn EC, et al. (2015) Contributions of the social environment to first-onset and recurrent mania. *Molecular Psychiatry* 20: 329–336.
- Gitlin M and Malhi GS (2020) The existential crisis of bipolar II disorder. International Journal of Bipolar Disorders 8: 5.
- Gliddon E, Barnes SJ, Murray G, et al. (2017) Online and mobile technologies for self-management in bipolar disorder: A systematic review. Psychiatric Rehabilitation Journal 40: 309–319.
- Gliddon E, Cosgrove V, Berk L, et al. (2019) A randomized controlled trial of MoodSwings 2.0: An internet-based self-management program for bipolar disorder. *Bipolar Disorders* 21: 28–39.
- Goh KK, Liu Y-W, Kuo P-H, et al. (2019) Effect of probiotics on depressive symptoms: A meta-analysis of human studies. *Psychiatry Research* 282: 112568.
- Goldberg D and Huxley P (1980) Mental Illness in the Community: The Pathway to Psychiatric Care London. New York: Tavistock.
- Golden RN, Gaynes BN, Ekstrom RD, et al. (2005) The efficacy of light therapy in the treatment of mood disorders: A review and meta-analysis of the evidence. *American Journal of Psychiatry* 162: 656–662.
- Goodwin GM and Malhi GS (2007) What is a mood stabilizer? Psychological Medicine 37: 609–614.
- Goodwin GM, Bowden CL, Calabrese JR, et al. (2004) A pooled analysis of 2 placebo-controlled 18-month trials of lamotrigine and lithium maintenance in bipolar I disorder. *The Journal of Clinical Psychiatry* 65: 432–441.
- Goodwin GM, Haddad PM, Ferrier IN, et al. (2016) Evidence-based guidelines for treating bipolar disorder: Revised third edition recommendations from the British Association for Psychopharmacology. *Journal of Psychopharmacology* 30: 495–553.
- Gordon BR, McDowell CP, Hallgren M, et al. (2018) Association of efficacy of resistance exercise training with depressive symptoms: Metaanalysis and meta-regression analysis of randomized clinical trials. *JAMA Psychiatry* 75: 566–576.
- Gorwood P, Corruble E, Falissard B, et al. (2008) Toxic effects of depression on brain function: Impairment of delayed recall and the cumulative length of depressive disorder in a large sample of depressed outpatients. *American Journal of Psychiatry* 165: 731–739.
- Gottlieb JF, Benedetti F, Geoffroy PA, et al. (2019) The chronotherapeutic treatment of bipolar disorders: A systematic review and practice

recommendations from the ISBD task force on chronotherapy and chronobiology. *Bipolar Disorders* 21: 741–773.

- Grandin LD, Alloy LB and Abramson LY (2006) The social zeitgeber theory, circadian rhythms, and mood disorders: Review and evaluation. Clinical Psychology Review 26: 679–694.
- Green SM, Key BL and McCabe RE (2015) Cognitive-behavioral, behavioral, and mindfulness-based therapies for menopausal depression: A review. *Maturitas* 80: 37–47.
- Grunebaum MF (2019) A useful model to improve understanding of mood disorder heterogeneity. *Bipolar Disorders* 21: 562–563.
- Guidi J, Tomba E and Fava GA (2015) The sequential integration of pharmacotherapy and psychotherapy in the treatment of major depressive disorder: A meta-analysis of the sequential model and a critical review of the literature. American Journal of Psychiatry 173: 128–137.
- Haddad PM and Anderson IM (2007) Recognising and managing antidepressant discontinuation symptoms. Advances in Psychiatric Treatment 13: 447–457.
- Hammen C (1991) Generation of stress in the course of unipolar depression. *Journal of Abnormal Psychology* 100: 555–561.
- Hammen C, Kim EY, Eberhart NK, et al. (2009) Chronic and acute stress and the prediction of major depression in women. *Depression and Anxiety* 26: 718–723.
- Harkness KL, Bruce AE and Lumley MN (2006) The role of childhood abuse and neglect in the sensitization to stressful life events in adolescent depression. *Journal of Abnormal Psychology* 115: 730–741.
- Harmer C, Duman R and Cowen P (2017) How do antidepressants work? New perspectives for refining treatment approaches of the future. *The Lancet Psychiatry* 4: 409–418.
- Harvey A (2008) Sleep and circadian rythms in bipolar disorder: Seeking synchrony, harmony and regulation. American Journal of Psychiatry 165: 820–829.
- Harvey BH and Slabbert FN (2014) New insights on the antidepressant discontinuation syndrome. *Human Psychopharmacology* 29: 503–516.
- Harvey SB, Overland S, Hatch SL, et al. (2018) Exercise and the prevention of depression: Results of the HUNT Cohort Study. American Journal of Psychiatry 175: 28–36.
- Health Quality Ontario (2016) Repetitive transcranial magnetic stimulation for treatment-resistant depression: A systematic review and metaanalysis of randomized controlled trials. Ontario Health Technology Assessment Series 16: 1–66.
- Heinemann K, Ruebig A, Potthoff P, et al. (2004) The Menopause Rating Scale (MRS) scale: A methodological review. Health and Quality of Life Outcomes 2: 45.
- Heller M, Gemming L, Tung C, et al. (2019) Oxidation of fish oil supplements in Australia. *International Journal of Food Sciences and Nutrition* 70: 540–550.
- Henkel V, Seemüller F, Obermeier M, et al. (2009) Does early improvement triggered by antidepressants predict response/remission? Analysis of data from a naturalistic study on a large sample of inpatients with major depression. *Journal of Affective Disorders* 115: 439–449.
- Henriksen TEG, Grønli J, Assmus J, et al. (2020) Blue-blocking glasses as additive treatment for mania: Effects on actigraphy-derived sleep parameters. *Journal of Sleep Research* 29: e12984.
- Henry C (2019) Can a dimensional approach be useful in clinical practice? Bipolar Disorders 21: 392–393.
- Henssler J, Kurschus M, Franklin J, et al. (2018) Trajectories of acute antidepressant efficacy: How long to wait for response? A systematic review and meta-analysis of long-term, placebo-controlled acute treatment trials. *Journal of Clinical Psychiatry* 79(3): 17r11470. DOI: 10.4088/JCP.17r11470.
- Hicks JK, Sangkuhl K, Swen JJ, et al. (2017) Clinical pharmacogenetics implementation consortium guideline (CPIC) for CYP2D6 and CYP2C19 genotypes and dosing of tricyclic antidepressants: 2016 update. Clinical Pharmacology & Therapeutics 102: 37–44.

- Hielscher E, Connell M, Lawrence D, et al. (2018) Prevalence and correlates of psychotic experiences in a nationally representative sample of Australian adolescents. Australian and New Zealand Journal of Psychiatry 52: 768–781.
- Hiemke C, Bergemann N, Clement HW, et al. (2018) Consensus guidelines for therapeutic drug monitoring in neuropsychopharmacology: Update 2017. *Pharmacopsychiatry* 51: 9–62.
- Hilditch JR, Lewis J, Peter A, et al. (1996) A menopause-specific quality of life questionnaire: Development and psychometric properties. *Maturitas* 24: 161–175.
- Hiremani RM, Thirthalli J, Tharayil BS, et al. (2008) Double-blind randomized controlled study comparing short-term efficacy of bifrontal and bitemporal electroconvulsive therapy in acute mania. *Bipolar Disorders* 10: 701–707.
- Hofmann SG (2016) Psychodynamic therapy: A poorly defined concept with questionable evidence. Evidence Based Mental Health 19: 63.
- Hollandare F, Anthony SA, Randestad M, et al. (2013) Two-year outcome of internet-based relapse prevention for partially remitted depression. *Behaviour Research and Therapy* 51: 719–722.
- Holvast F, van Hattem BA, Sinnige J, et al. (2017) Late-life depression and the association with multimorbidity and polypharmacy: A crosssectional study. Family Practice 34: 539–545.
- Horne JA and Östberg O (1976) A self-assessment questionnaire to determine morningness-eveningness in human circadian rhythms. *International Journal of Chronobiology* 4: 97–110.
- Horowitz MA and Moncrieff J (2020) Are we repeating mistakes of the past? A review of the evidence for esketamine. *The British Journal of Psychiatry*. Epub ahead of print 27 May. DOI: 10.1192/bjp.2020.89.
- Horowitz MA and Taylor D (2019) Tapering of SSRI treatment to mitigate withdrawal symptoms. *The Lancet Psychiatry* 6: 538–546.
- Hovington CL, McGirr A, Lepage M, et al. (2013) Repetitive transcranial magnetic stimulation (rTMS) for treating major depression and schizophrenia: A systematic review of recent meta-analyses. *Annals* of Medicine 45: 308–321.
- Howard LM, Molyneaux E, Dennis CL, et al. (2014) Non-psychotic mental disorders in the perinatal period. *The Lancet* 384: 1775–1788.
- Huang L, Zhao Y, Qiang C, et al. (2018) Is cognitive behavioral therapy a better choice for women with postnatal depression? A systematic review and meta-analysis. PLoS ONE 13: e0205243.
- Huang R, Wang K and Hu J (2016) Effect of probiotics on depression: A systematic review and meta-analysis of randomized controlled trials. *Nutrients* 8: 483.
- Hühne A, Welsh DK and Landgraf D (2018) Prospects for circadian treatment of mood disorders. *Annals of Medicine* 50: 637–654.
- Humpston C, Benedetti F, Serfaty M, et al. (2020) Chronotherapy for the rapid treatment of depression: A meta-analysis. *Journal of Affective Disorders* 261: 91–102.
- Husain MI, Chaudhry IB, Husain N, et al. (2017) Minocycline as an adjunct for treatment-resistant depressive symptoms: A pilot randomised placebo-controlled trial. *Journal of Psychopharmacology* 31: 1166–1175.
- Hyde JS, Mezulis AH and Abramson LY (2008) The ABCs of depression: Integrating affective, biological, and cognitive models to explain the emergence of the gender difference in depression. *Psychological Review* 115: 291–313.
- Iacobucci G (2019) NICE updates antidepressant guidelines to reflect severity and length of withdrawal symptoms. *British Medical Journal* 367: 16103.
- Ijaz S, Davies P, Williams CJ, et al. (2018) Psychological therapies for treatment-resistant depression in adults. The Cochrane Database of Systematic Reviews 5: CD010558.
- Inder ML, Crowe MT and Porter R (2015) Effect of transmeridian travel and jetlag on mood disorders: Evidence and implications. Australian and New Zealand Journal of Psychiatry 50: 220–227.

Insel TR (2014) The NIMH Research Domain Criteria (RDoC) Project: Precision medicine for psychiatry. American Journal of Psychiatry 171: 395–397.

- Ionescu D, Canuso C, Fu D, et al. (2019) Esketamine nasal spray for rapid reduction of major depressive disorder symptoms in adult patients at imminent risk for suicide: ASPIRE-2, a phase 3 randomized study. Poster presented at psych congress 2019: Poster 151, San Diego, CA. Available at: www.psychcongress.com/posters/esketamine-nasalspray-rapid-reduction-major-depressive-disorder-symptoms-adultpatients-0 (accessed 24 November 2020).
- Jakubovski E, Varigonda AL, Freemantle N, et al. (2015) Systematic review and meta-analysis: Dose-response relationship of selective serotonin reuptake inhibitors in major depressive disorder. American Journal of Psychiatry 173: 174–183.
- Jha MK, Rush AJ and Trivedi MH (2018) When discontinuing SSRI antidepressants is a challenge: Management tips. American Journal of Psychiatry 175: 1176–1184.
- Johnson SL, Gershon A and McMaster KJ (2017) Environmental risk and protective factors in bipolar disorder. In: DeRubeis RJ and Strunk DR (eds) *The Oxford Handbook of Mood Disorders*. New York: Oxford University Press, pp. 132–141.
- Johnstone K and Read J (2000) Psychiatrists' recommendations for improving bicultural training and Maori mental health services: A New Zealand survey. Australian and New Zealand Journal of Psychiatry 34: 135–145.
- Jones SH, Hare DJ and Evershed K (2005) Actigraphic assessment of circadian activity and sleep patterns in bipolar disorder. *Bipolar Disorders* 7: 176–186.
- Josephine K, Josefine L, Philipp D, et al. (2017) Internet- and mobile-based depression interventions for people with diagnosed depression: A systematic review and meta-analysis. *Journal of Affective Disorders* 223: 28–40.
- Jozwiak N, Preville M and Vasiliadis HM (2013) Bereavement-related depression in the older adult population: A distinct disorder? *Journal* of Affective Disorders 151: 1083–1089.
- Kanes S, Colquhoun H, Gunduz-Bruce H, et al. (2017) Brexanolone (SAGE-547 injection) in post-partum depression: A randomised controlled trial. *The Lancet* 390: 480–489.
- Kar SK (2019) Predictors of response to repetitive transcranial magnetic stimulation in depression: A review of recent updates. Clinical Psychopharmacology and Neuroscience 17: 25–33.
- Karayağmurlu A, Coşkun M, Elboğa G, et al. (2020) Efficacy and safety of electroconvulsive therapy in adolescents: A retrospective chart review study from Turkey. *The Journal of ECT* 36: 54–59.
- Karyotaki E, Smit Y, Holdt Henningsen K, et al. (2016) Combining pharmacotherapy and psychotherapy or monotherapy for major depression? A meta-analysis on the long-term effects. *Journal of Affective Disorders* 194: 144–152.
- Kaser M, Deakin JB, Michael A, et al. (2017) Modafinil improves episodic memory and working memory cognition in patients with remitted depression: A double-blind, randomized, placebo-controlled study. *Biological Psychiatry: Cognitive Neuroscience and Neuroimaging* 2: 115–122.
- Katona C, Hansen T and Olsen CK (2012) A randomized, double-blind, placebo-controlled, duloxetine-referenced, fixed-dose study comparing the efficacy and safety of Lu AA21004 in elderly patients with major depressive disorder. *International Clinical Psychopharmacology* 27: 215–223.
- Kaufmann C, Agalawatta N, Bell E, et al. (2020) Getting emotional about affect and mood. Australian and New Zealand Journal of Psychiatry 54: 850–852
- Kedzior KK, Gellersen HM, Roth Y, et al. (2015) Acute reduction in anxiety after deep transcranial magnetic stimulation (DTMS) in unipolar

- major depression A systematic review and meta-analysis. *Psychiatry Research* 230: 971–974.
- Keller MC and Miller G (2006) Resolving the paradox of common, harmful, heritable mental disorders: Which evolutionary genetic models work best? *Behavioral and Brain Sciences* 29: 385–404.
- Kellner CH, Husain MM, Knapp RG, et al. (2016a) A novel strategy for continuation ECT in geriatric depression: Phase 2 of the PRIDE study. *American Journal of Psychiatry* 173: 1110–1118.
- Kellner CH, Husain MM, Knapp RG, et al. (2016b) Right unilateral ultrabrief pulse ECT in geriatric depression: Phase 1 of the PRIDE study. American Journal of Psychiatry 173: 1101–1109.
- Kemner SM, Van Haren NEM, Bootsman F, et al. (2015) The influence of life events on first and recurrent admissions in bipolar disorder. *International Journal of Bipolar Disorders* 3: 6.
- Kendler KS, Karkowski LM and Prescott CA (1998) Stressful life events and major depression: Risk period, long-term contextual threat, and diagnostic specificity. The Journal of Nervous and Mental Disease 186: 661–669.
- Kendler KS, Myers J and Zisook S (2008) Does bereavement-related major depression differ from major depression associated with other stressful life events? American Journal of Psychiatry 165: 1449–1455.
- Khan SJ, Fersh ME, Ernst C, et al. (2016) Bipolar disorder in pregnancy and postpartum: Principles of management. Current Psychiatry Reports 18: 13.
- Kiebs M, Hurlemann R and Mutz J (2019) Repetitive transcranial magnetic stimulation in non-treatment-resistant depression. The British Journal of Psychiatry 215: 445–446.
- Kirov GG, Owen L, Ballard H, et al. (2016) Evaluation of cumulative cognitive deficits from electroconvulsive therapy. The British Journal of Psychiatry 208: 266–270.
- Klein NS, Kok GD, Burger H, et al. (2018) No sustainable effects of an internet-based relapse prevention program over 24 months in recurrent depression: Primary outcomes of a randomized controlled trial. *Psychotherapy and Psychosomatics* 87: 55–57.
- Kliem S, Kroger C and Kosfelder J (2010) Dialectical behavior therapy for borderline personality disorder: A meta-analysis using mixed-effects modeling. *Journal of Consulting and Clinical Psychology* 78: 936–951.
- Köhler-Forsberg O, Larsen ER, Buttenschøn HN, et al. (2019) Effect of antidepressant switching between nortriptyline and escitalopram after a failed first antidepressant treatment among patients with major depressive disorder. The British Journal of Psychiatry 215: 494–501.
- Kontis D and N Fountoulakis K (2019) Mixed Mood States definitions: Do they really matter? *Bipolar Disorders* 21: 579–581.
- Kornstein SG, Jiang Q, Reddy S, et al. (2010) Short-term efficacy and safety of desvenlafaxine in a randomized, placebo-controlled study of perimenopausal and postmenopausal women with major depressive disorder. *Journal of Clinical Psychiatry* 71: 1088–1096.
- Kragh M, Larsen ER, Martiny K, et al. (2018) Predictors of response to combined wake and light therapy in treatment-resistant inpatients with depression. *Chronobiology International* 35: 1209–1220.
- Kryst J, Kawalec P and Pilc A (2020) Efficacy and safety of intranasal esketamine for the treatment of major depressive disorder. Expert Opinion on Pharmacotherapy 21: 9–20.
- Kumar S, Mulsant BH, Liu AY, et al. (2016) Systematic review of cognitive effects of electroconvulsive therapy in late-life depression. *The American Journal of Geriatric Psychiatry* 24: 547–565.
- Kuyken W, Hayes R, Barrett B, et al. (2015) Effectiveness and costeffectiveness of mindfulness-based cognitive therapy compared with maintenance antidepressant treatment in the prevention of depressive relapse or recurrence (PREVENT): A randomised controlled trial. *The Lancet* 386: 63–73.
- Kvam S, Kleppe CL, Nordhus IH, et al. (2016) Exercise as a treatment for depression: A meta-analysis. *Journal of Affective Disorders* 202: 67–86.
- Lam RW, Levitt AJ, Levitan RD, et al. (2006) The Can-SAD study: A randomized controlled trial of the effectiveness of light therapy and fluoxetine in patients with winter seasonal affective disorder. *American Journal of Psychiatry* 163: 805–812.

Lazarus RS and Folkman S (1984) Stress, appraisal and coping. New York: Springer.

- Leadbeater BJ, Kuperminc GP, Blatt SJ, et al. (1999) A multivariate model of gender differences in adolescents' internalizing and externalizing problems. *Developmental Psychology* 35: 1268–1282.
- Lee JH, Kung S, Rasmussen KG, et al. (2019) Effectiveness of electroconvulsive therapy in patients with major depressive disorder and comorbid borderline personality disorder. *The Journal of ECT* 35: 44–47.
- Leibenluft E, Turner EH, Feldman-Naim S, et al. (1995) Light therapy in patients with rapid cycling bipolar disorder: Preliminary results. *Psychopharmacology Bulletin* 31: 705–710.
- Leichsenring F, Salzer S and Leibing E (2015) Response to Hofmann et al. American Journal of Psychiatry 172: 393–394.
- Leiknes KA, Cooke MJ, Jarosch-Von Schweder L, et al. (2015) Electroconvulsive therapy during pregnancy: A systematic review of case studies. Archives of Women's Mental Health 18: 1–39.
- Leitan ND, Michalak EE, Berk L, et al. (2015) Optimizing delivery of recovery-oriented online self-management strategies for bipolar disorder: A review. *Bipolar Disorders* 17: 115–127.
- Leo RJ and Khalid K (2019) Antidepressants for chronic pain: Certain agents may mitigate pain associated with neuropathy, fibromyalgia, headache, and IBS. Current Psychiatry 18: 8+.
- Levinson DF (2006) The genetics of depression: A review. *Biological Psychiatry* 60: 84–92.
- Lewinsohn PM, Youngren MA and Grosscup SJ (1979) Reinforcement and Depression. New York: Academic Press.
- Li J, Yang Z, Qiu H, et al. (2020) Anxiety and depression among general population in China at the peak of the COVID-19 epidemic. World Psychiatry 19: 249–250.
- Li Y, Lv MR, Wei YJ, et al. (2017) Dietary patterns and depression risk: A meta-analysis. Psychiatry Research 253: 373–382.
- Liao Y, Xie B, Zhang H, et al. (2019) Efficacy of omega-3 PUFAs in depression: A meta-analysis. Translational Psychiatry 9: 190.
- Licht RW and Qvitzau S (2002) Treatment strategies in patients with major depression not responding to first-line sertraline treatment. Psychopharmacology 161: 143–151.
- Lien Y-HH (2018) Antidepressants and hyponatremia. *The American Journal of Medicine* 131: 7–8.
- Lilienfeld SO, Ritschel LA, Lynn SJ, et al. (2013) Why many clinical psychologists are resistant to evidence-based practice: Root causes and constructive remedies. Clinical Psychology Review 33: 883–900.
- Linehan MM (1993) Cognitive-Behavioral Treatment of Borderline Personality Disorder. New York: Guilford Press.
- Lisanby SH, Luber B, Schlaepfer TE, et al. (2003) Safety and feasibility of magnetic seizure therapy (MST) in major depression: Randomized within-subject comparison with electroconvulsive therapy. Neuropsychopharmacology 28: 1852–1865.
- Lisanby SH, McClintock SM, Alexopoulos G, et al. (2020) Neurocognitive effects of combined electroconvulsive therapy (ECT) and venlafaxine in geriatric depression: Phase 1 of the PRIDE study. *The American Journal of Geriatric Psychiatry* 28: 304–316.
- Liu RT and Alloy LB (2010) Stress generation in depression: A systematic review of the empirical literature and recommendations for future study. Clinical Psychology Review 30: 582–593.
- Loebel A, Cucchiaro J, Silva R, et al. (2014) Lurasidone monotherapy in the treatment of bipolar I depression: A randomized, double-blind, placebo-controlled study. American Journal of Psychiatry 171: 160–168.
- Logan RW and McClung CA (2019) Rhythms of life: Circadian disruption and brain disorders across the lifespan. *Nature Reviews Neuroscience* 20: 49–65
- Loo CK, Husain MM, McDonald WM, et al. (2018) International randomized-controlled trial of transcranial Direct Current Stimulation in depression. *Brain Stimulation* 11: 125–133.
- Lorentzen R, Kjaer JN, Ostergaard SD, et al. (2020) Thyroid hormone treatment in the management of treatment-resistant unipolar

- depression: A systematic review and meta-analysis. *Acta Psychiatrica Scandinavica* 141: 316–326.
- Lorenzo-Luaces L, Johns E and Keefe JR (2018a) The generalizability of randomized controlled trials of self-guided internet-based cognitive behavioral therapy for depressive symptoms: Systematic review and meta-regression analysis. *Journal of Medical Internet Research* 20: e10113.
- Lorenzo-Luaces L, Zimmerman M and Cuijpers P (2018b) Are studies of psychotherapies for depression more or less generalizable than studies of antidepressants? *Journal of Affective Disorders* 234: 8–13.
- Lovas DA and Schuman-Olivier Z (2018) Mindfulness-based cognitive therapy for bipolar disorder: A systematic review. *Journal of Affective Disorders* 240: 247–261.
- Luchini F, Medda P, Mariani MG, et al. (2015) Electroconvulsive therapy in catatonic patients: Efficacy and predictors of response. World Journal of Psychiatry 5: 182–192.
- Luhmann M, Hofmann W, Eid M, et al. (2012) Subjective well-being and adaptation to life events: A meta-analysis. *Journal of Personality and Social Psychology* 102: 592–615.
- McAllister-Williams RH, Arango C, Blier P, et al. (2020) The identification, assessment and management of difficult-to-treat depression: An international consensus statement. *Journal of Affective Disorders* 267: 264–282.
- Maccallum F, Galatzer-Levy IR and Bonanno GA (2015) Trajectories of depression following spousal and child bereavement: A comparison of the heterogeneity in outcomes. *Journal of Psychiatric Research* 69: 72–79.
- McClellan J, Kowatch R, Findling RL, et al. (2007) Practice parameter for the assessment and treatment of children and adolescents with bipolar disorder. [Erratum appears in J Am Acad Child Adolesc Psychiatry. 2007 Jun; 46(6):786]. Journal of the American Academy of Child & Adolescent Psychiatry 46: 107–125.
- McClintock SM, Choi J, Deng Z-D, et al. (2014) Multifactorial determinants of the neurocognitive effects of electroconvulsive therapy. *The Journal of ECT* 30: 165–176.
- McClintock SM, Reti IM, Carpenter LL, et al. (2018) Consensus recommendations for the clinical application of repetitive transcranial magnetic stimulation (rTMS) in the treatment of depression. *The Journal of Clinical Psychiatry* 79: 35–48.
- McEwen BS (2020) Chapter 1 A life-course, epigenetic perspective on resilience in brain and body. In: Chen A (ed.) *Stress Resilience*. New York: Academic Press, pp. 1–21.
- McGuffin P, Rijsdijk F, Andrew M, et al. (2003) The heritability of bipolar affective disorder and the genetic relationship to unipolar depression. *Archives of General Psychiatry* 60: 497–502.
- McHugh RK, Whitton SW, Peckham AD, et al. (2013) Patient preference for psychological vs pharmacologic treatment of psychiatric disorders: A meta-analytic review. *The Journal of Clinical Psychiatry* 74: 595–602.
- McIntyre RS, Best MW, Bowie CR, et al. (2017) The THINC-integrated tool (THINC-it) screening assessment for cognitive dysfunction: Validation in patients with major depressive disorder. *Journal of Clinical Psychiatry* 78: 873–881.
- McIntyre RS, Cha DS, Soczynska JK, et al. (2013) Cognitive deficits and functional outcomes in major depressive disorder: Determinants, substrates, and treatment interventions. *Depression and Anxiety* 30: 515–527.
- McIntyre RS, Harrison J, Loft H, et al. (2016) The effects of vortioxetine on cognitive function in patients with major depressive disorder: A meta-analysis of three randomized controlled trials. *International Journal of Neuropsychopharmacology* 19: pyw055.
- McPherson S (2020) A NICE game of Minecraft: Philosophical flaws underpinning UK depression guideline nosology. *Medical Humanities* 46: 162–165
- McPherson S and Hengartner MP (2019) Long-term outcomes of trials in the National Institute for Health and Care Excellence depression guideline. *BJPsych Open* 5: e81.
- Mahase E (2020) Esketamine for treatment resistant depression is not recommended by NICE. *British Medical Journal* 368: m329.

- Maki PM, Kornstein SG, Joffe H, et al. (2018) Guidelines for the evaluation and treatment of perimenopausal depression: Summary and recommendations. *Menopause* 25: 1069–1085.
- Maki PM, Kornstein SG, Joffe H, et al. (2019) Guidelines for the evaluation and treatment of perimenopausal depression: Summary and recommendations. *Journal of Women's Health* 28: 117–134.
- Malhi GS (2013) Diagnosis of bipolar disorder: Who is in a mixed state? *The Lancet* 381: 1599–1600.
- Malhi GS (2020) Primary prevention of mood disorders: Building a target for prevention strategies. In: Geddes JR, Andreasen NC and Goodwin GM (eds) New Oxford Textbook of Psychiatry, 3rd Edition. Oxford: Oxford University Press.
- Malhi GS and Bell E (2019a) Detecting classical bipolar disorder: A classic mistake? *Bipolar Disorders* 21: 679–683.
- Malhi GS and Bell E (2019b) Fake views: DMDD, indeed! *Australian and New Zealand Journal of Psychiatry* 53: 706–710.
- Malhi GS and Bell E (2019c) Is RDoC our Doc? The clinical translation of scientific inquiry. *Bipolar Disorders* 21: 478–482.
- Malhi GS and Bell E (2020) Prepubertal bipolar disorder: A diagnostic quandary? *International Journal of Bipolar Disorders* 8: 20.
- Malhi GS and Mann JJ (2018) Depression. The Lancet 392: 2299–2312.
- Malhi GS, Bassett D, Boyce P, et al. (2015) Royal Australian and New Zealand College of Psychiatrists clinical practice guidelines for mood disorders. Australian and New Zealand Journal of Psychiatry 49: 1087–1206.
- Malhi GS, Bell E, Boyce P, et al. (2020) Channelling response: A novel perspective and therapeutic paradigm. *Australian & New Zealand Journal of Psychiatry* 54(8): 775–779.
- Malhi GS, Bell E, Boyce P, et al. (2020a) Make lithium great again! Bipolar Disorders 22: 325–327.
- Malhi GS, Bell E, Boyce P, et al. (2020b) Unifying the diagnosis of mood disorders. Australian and New Zealand Journal of Psychiatry 54: 561–565.
- Malhi GS, Bell E, Das P, et al. (2019a) Relating irritability and suicidal ideation using mood and anxiety. Evidence Based Mental Health 22: 95–99.
- Malhi GS, Bell E, Morris G, et al. (2020c) The delay in response to antidepressant therapy: A window of opportunity? Australian and New Zealand Journal of Psychiatry 54: 127–129.
- Malhi GS, Bell E, Porter RJ, et al. (2020d) Lithium should be borne in mind: Five key reasons. Australian and New Zealand Journal of Psychiatry 54: 659–663.
- Malhi GS, Berk M, Morris G, et al. (2017a) Mixed mood: The not so united states? *Bipolar Disorders* 19: 242–245.
- Malhi GS, Byrow Y, Cassidy F, et al. (2016a) Ketamine: Stimulating antidepressant treatment? *BJPsych Open* 2: e5–e9.
- Malhi GS, Das P, Bell E, et al. (2019b) Modelling resilience in adolescence and adversity: A novel framework to inform research and practice. *Translational Psychiatry* 9: 316.
- Malhi GS, Das P, Mannie Z, et al. (2019c) Treatment-resistant depression: Problematic illness or a problem in our approach? *The British Journal of Psychiatry* 214: 1–3.
- Malhi GS, Das P, Outhred T, et al. (2019d) Resting-state neural network disturbances that underpin the emergence of emotional symptoms in adolescent girls: Resting-state fMRI study. *The British Journal of Psychiatry* 215: 545–551.
- Malhi GS, Fritz K, Elangovan P, et al. (2019e) Mixed states: Modelling and management. *CNS Drugs* 33: 301–313.
- Malhi GS, Gershon S and Outhred T (2016b) Lithiumeter: Version 2.0. *Bipolar Disorders* 18: 631–641.
- Malhi GS, Gessler D, Fritz K, et al. (2017b) Recommendations in international clinical practice guidelines for lithium therapy of bipolar disorder. In: Malhi GS, Masson M and Bellivier F (eds) *The Science and Practice of Lithium Therapy*. Cham: Springer, pp. 189–209.
- Malhi GS, Irwin L, Hamilton A, et al. (2018a) Modelling mood disorders: An ACE solution? *Bipolar Disorders* 20: 4–16.

Malhi GS, McAulay C, Gershon S, et al. (2016c) The lithium battery: Assessing the neurocognitive profile of lithium in bipolar disorder. *Bipolar Disorders* 18: 102–115.

- Malhi GS, Masson M and Bellivier F (2017c) The Science and Practice of Lithium Therapy. Cham: Springer.
- Malhi GS, Moore J and McGuffin P (2000) The genetics of major depressive disorder. *Current Psychiatry Reports* 2: 165–169.
- Malhi GS, Morris G, Bell E, et al. (2020e) A new paradigm for achieving a rapid antidepressant response. *Drugs* 80: 755–764.
- Malhi GS, Outhred T and Das P (2017d) Lithium: Neurotransmission and cellular mechanism pathways underlying neuroprogression in bipolar disorder. In: Malhi GS, Masson M and Bellivier F (eds) *The Science* and Practice of Lithium Therapy. Cham: Springer, pp. 55–75.
- Malhi GS, Outhred T and Irwin L (2019f) Bipolar II disorder is a myth. The Canadian Journal of Psychiatry 64: 531–536.
- Malhi GS, Outhred T and Irwin L (2019g) It's 'high time'? Australian and New Zealand Journal of Psychiatry 53: 266–267.
- Malhi GS, Parker GB and Greenwood J (2005) Structural and functional models of depression: From sub-types to substrates. Acta Psychiatrica Scandinavica 111: 94–105.
- Malhi GS, Porter R, Irwin L, et al. (2018b) Defining a mood stabiliser: Novel framework for research and clinical practice. BJPsych Open 4: 278–281.
- Malhi GS, Tanious M and Gershon S (2011) The lithiumeter: A measured approach. *Bipolar Disorders* 13: 219–226.
- Malhi GS, Tanious M, Das P, et al. (2012) The science and practice of lithium therapy. Australian and New Zealand Journal of Psychiatry 46: 192–211.
- Maoz H, Nitzan U, Goldwyn Y, et al. (2018) When can we predict the outcome of an electroconvulsive therapy course in adolescents? A retrospective study. *The Journal of ECT* 34: 104–107.
- Marin IA, Goertz JE, Ren T, et al. (2017) Microbiota alteration is associated with the development of stress-induced despair behavior. Scientific Reports 7: 43859.
- Marsh WK, Gershenson B and Rothschild AJ (2015) Symptom severity of bipolar disorder during the menopausal transition. *International Journal of Bipolar Disorders* 3: 35.
- Martiny K (2004) Adjunctive bright light in non-seasonal major depression. Acta Psychiatrica Scandinavica 110: 7–28.
- Maruani J and Geoffroy PA (2019) Bright light as a personalized precision treatment of mood disorders. *Frontiers in Psychiatry* 10: 85.
- Marx W, Moseley G, Berk M, et al. (2017) Nutritional psychiatry: The present state of the evidence. *Proceedings of the Nutrition Society* 76: 427–436.
- Mastin DF, Bryson J and Corwyn R (2006) Assessment of sleep hygiene using the sleep hygiene index. *Journal of Behavioral Medicine* 29: 223–227.
- Mayes SD, Waxmonsky JD, Calhoun SL, et al. (2016) Disruptive mood dysregulation disorder symptoms and association with oppositional defiant and other disorders in a general population child sample. *Journal of Child and Adolescent Psychopharmacology* 26: 101–106.
- Medda P, Toni C, Mariani MG, et al. (2015) Electroconvulsive therapy in 197 patients with a severe, drug-resistant bipolar mixed state: Treatment outcome and predictors of response. *The Journal of Clinical Psychiatry* 76: 1168–1173.
- Mehta N and Vannozzi R (2017) Lithium-induced electrocardiographic changes: A complete review. *Clinical Cardiology* 40: 1363–1367.
- Melo MC, Daher Ede F, Albuquerque SG, et al. (2016) Exercise in bipolar patients: A systematic review. *Journal of Affective Disorders* 198: 32–38.
- Meltzer-Brody S, Colquhoun H, Riesenberg R, et al. (2018) Brexanolone injection in post-partum depression: Two multicentre, double-blind, randomised, placebo-controlled, phase 3 trials. *The Lancet* 392: 1058–1070.
- Mendels JOE and Cochrane C (1968) The nosology of depression: The endogenous-reactive concept. *American Journal of Psychiatry* 124: 1–11.
- Mergl R, Henkel V, Allgaier AK, et al. (2011) Are treatment preferences relevant in response to serotonergic antidepressants and cognitive-behavioral

therapy in depressed primary care patients? Results from a randomized controlled trial including a patients' choice arm. *Psychotherapy and Psychosomatics* 80: 39–47.

- Merikangas KR, Jin R, He JP, et al. (2011) Prevalence and correlates of bipolar spectrum disorder in the world mental health survey initiative. *Archives of General Psychiatry* 68: 241–251.
- Meyer JP, Swetter SK and Kellner CH (2018) Electroconvulsive therapy in geriatric psychiatry: A selective review. Psychiatric Clinics of North America 41: 79–93.
- Micallef-Trigona B (2014) Comparing the effects of repetitive transcranial magnetic stimulation and electroconvulsive therapy in the treatment of depression: A systematic review and meta-analysis. *Depression Research and Treatment* 2014: 135049.
- Michalak EE, Morton E, Barnes SJ, et al. (2019) Supporting self-management in bipolar disorder: Mixed-methods knowledge translation study. *JMIR Mental Health* 6: e13493.
- Miklowitz DJ and Chung B (2016) Family-focused therapy for bipolar disorder: Reflections on 30 years of research. Family Process 55: 483–499.
- Miklowitz DJ, Efthimiou O, Furukawa TA, et al. (2020) Adjunctive psychotherapy for bipolar disorder: A systematic review and component network meta-analysis. *JAMA Psychiatry*. Epub ahead of print 14 October. DOI: 10.1001/jamapsychiatry.2020.2993.
- Miklowitz DJ, George EL, Axelson DA, et al. (2004) Family-focused treatment for adolescents with bipolar disorder. *Journal of Affective Disorders* 82: S113–S128.
- Miklowitz DJ, Schneck CD, Walshaw PD, et al. (2019) Early intervention for youth at high risk for bipolar disorder: A multisite randomized trial of family-focused treatment. Early Intervention in Psychiatry 13: 208–216.
- Milev RV, Giacobbe P, Kennedy SH, et al. (2016) Canadian Network for Mood and Anxiety Treatments (CANMAT) 2016 clinical guidelines for the management of adults with major depressive disorder: Section 4. Neurostimulation treatments. *The Canadian Journal of Psychiatry* 61: 561–575.
- Ministry of Health (2014) Annual update of key results 2013/14: New Zealand health survey. Ministry of Health, Wellington, New Zealand
- Miskowiak KW, Ehrenreich H, Christensen EM, et al. (2014) Recombinant human erythropoietin to target cognitive dysfunction in bipolar disorder: A double-blind, randomized, placebo-controlled phase 2 trial. *Journal of Clinical Psychiatry* 75: 1347–1355.
- Miskowiak KW, Petersen JZ, Ott CV, et al. (2016) Predictors of the discrepancy between objective and subjective cognition in bipolar disorder: A novel methodology. Acta Psychiatrica Scandinavica 134: 511–521.
- Miskowiak KW, Seeberg I, Kjaerstad HL, et al. (2019) Affective cognition in bipolar disorder: A systematic review by the ISBD targeting cognition task force. *Bipolar Disorders* 21: 686–719.
- Mistry S, Harrison JR, Smith DJ, et al. (2018) The use of polygenic risk scores to identify phenotypes associated with genetic risk of bipolar disorder and depression: A systematic review. *Journal of Affective Disorders* 234: 148–155.
- Molenaar NM, Poels EMP, Robakis T, et al. (2020) Management of lithium dosing around delivery: An observational study. *Bipolar Disorders*. Epub ahead of print 11 June. DOI: 10.1111/bdi.12955.
- Molendijk M, Molero P, Ortuno Sanchez-Pedreno F, et al. (2018) Diet quality and depression risk: A systematic review and dose-response meta-analysis of prospective studies. *Journal of Affective Disorders* 226: 346–354.
- Möller H-J, Bandelow B, Volz H-P, et al. (2016) The relevance of 'mixed anxiety and depression' as a diagnostic category in clinical practice. European Archives of Psychiatry and Clinical Neuroscience 266: 725–736.
- Morey LC, Bender DS and Skodol AE (2013) Validating the proposed diagnostic and statistical manual of mental disorders, 5th edition,

- severity indicator for personality disorder. *The Journal of Nervous and Mental Disease* 201: 729–735.
- Morimoto SS, Wexler BE and Alexopoulos GS (2012) Neuroplasticity-based computerized cognitive remediation for geriatric depression. *International Journal of Geriatric Psychiatry* 27: 1239–1247.
- Morton E and Murray G (2020a) An update on sleep in bipolar disorders: Presentation, comorbidities, temporal relationships and treatment. *Current Opinion in Psychology* 34: 1–6.
- Morton E and Murray G (2020b) Assessment and treatment of sleep problems in bipolar disorder – A guide for psychologists and clinically focused review. *Clinical Psychology & Psychotherapy* 27: 364–377.
- Morton E, Hole R, Murray G, et al. (2019) Experiences of a web-based quality of life self-monitoring tool for individuals with bipolar disorder: A qualitative exploration. *JMIR Mental Health* 6: e16121.
- Morton E, Michalak EE and Murray G (2017) What does quality of life refer to in bipolar disorders research? A systematic review of the construct's definition, usage and measurement. *Journal of Affective Disorders* 212: 128–137.
- Mulder R, Bassett D, Morris G, et al. (2019) Trying to describe mixed anxiety and depression: Have we lost our way? *Depression and Anxiety* 36: 1122–1124.
- Mulder R, Hamilton A, Irwin L, et al. (2018) Treating depression with adjunctive antipsychotics. *Bipolar Disorders* 20(Suppl. 2): 17–24.
- Mulder R, Murray G and Rucklidge J (2017) Common versus specific factors in psychotherapy: Opening the black box. *The Lancet Psychiatry* 4: 953–962.
- Mullen PE, Martin JL, Anderson JC, et al. (1996) The long-term impact of the physical, emotional, and sexual abuse of children: A community study. *Child Abuse & Neglect* 20: 7–21.
- Mullins N, Power RA, Fisher HL, et al. (2016) Polygenic interactions with environmental adversity in the aetiology of major depressive disorder. *Psychological Medicine* 46: 759–770.
- Murray G (2018) Adjunctive psychosocial interventions for bipolar disorder: Some psychotherapeutic context for the Canadian Network for Mood and Anxiety Treatments (CANMAT) & International Society for Bipolar Disorders (ISBD) guidelines. *Bipolar Disorders* 20: 494–495.
- Murray G (2019a) Circadian science and psychiatry: Of planets, proteins and persons. Australian and New Zealand Journal of Psychiatry 53: 597–601.
- Murray G (2019b) What would digital early intervention for bipolar disorder look like? Theoretical and translational considerations for future therapies. Frontiers in Psychiatry 10: 599.
- Murray G and Harvey A (2010) Circadian rhythms and sleep in bipolar disorder. Bipolar Disorders 12: 459–472.
- Murray G, Leitan ND, Thomas N, et al. (2017) Towards recovery-oriented psychosocial interventions for bipolar disorder: Quality of life outcomes, stage-sensitive treatments, and mindfulness mechanisms. *Clinical Psychology Review* 52: 148–163.
- Murray G, Suto M, Hole R, et al. (2011) Self-management strategies used by 'high functioning' individuals with bipolar disorder: From research to clinical practice. *Clinical Psychology & Psychotherapy* 18: 95–109.
- Musker M and Wong M-L (2019) Chapter 23 Treating depression in the era of precision medicine: Challenges and perspectives. In: Quevedo J, Carvalho AF and Zarate CA (eds) *Neurobiology of Depression*. New York: Academic Press, pp. 265–275.
- Mutz J, Edgcumbe DR, Brunoni AR, et al. (2018) Efficacy and acceptability of non-invasive brain stimulation for the treatment of adult unipolar and bipolar depression: A systematic review and meta-analysis of randomised sham-controlled trials. Neuroscience & Biobehavioral Reviews 92: 291–303.
- Mutz J, Vipulananthan V, Carter B, et al. (2019) Comparative efficacy and acceptability of non-surgical brain stimulation for the acute treatment of major depressive episodes in adults: Systematic review and network meta-analysis. *British Medical Journal* 364: 11079.

- Muzina DJ, Gao K, Kemp DE, et al. (2011) Acute efficacy of divalproex sodium versus placebo in mood stabilizer-naive bipolar I or II depression: A double-blind, randomized, placebo-controlled trial. *Journal of Clinical Psychiatry* 72: 813–819.
- Nahas Z, Short B, Burns C, et al. (2013) A feasibility study of a new method for electrically producing seizures in man: Focal electrically administered seizure therapy [FEAST]. *Brain Stimulation* 6: 403–408.
- Nakajima S, Uchida H, Suzuki T, et al. (2011) Is switching antidepressants following early nonresponse more beneficial in acute-phase treatment of depression? A randomized open-label trial. *Progress in Neuro-Psychopharmacology & Biological Psychiatry* 35: 1983–1989.
- Nam B, Hilimire M, Schiffman J, et al. (2016) Psychotic experiences in the context of depression: The cumulative role of victimization. *Journal of Psychiatric Research* 82: 136–140.
- National Collaborating Centre for Mental Health (2006) Bipolar disorder: The management of bipolar disorder in adults, children and adolescents, in primary and secondary care. Gaskell, London.
- National Institute for Health and Care Excellence (NICE) (2005)

 Depression in Children and Young People: Identification and

 Management in Primary, Community and Secondary Care. London:

 NICE
- National Institute for Health and Care Excellence (NICE) (2019a) *Bipolar Disorder: Assessment and Management*. London: NICE.
- National Institute for Health and Care Excellence (NICE) (2019b)

 Depression in Children and Young People: Identification and

 Management. London: NICE.
- Nederlof M, Egberts TCG, Van Londen L, et al. (2019) Compliance with the guidelines for laboratory monitoring of patients treated with lithium: A retrospective follow-up study among ambulatory patients in the Netherlands. *Bipolar Disorders* 21: 419–427.
- Needs P, Mote SD, Manocchia M, et al. (2019) Psychotherapy and psychopharmacology utilization following repetitive transcranial magnetic stimulation (rTMS) in patients with major depressive disorder. Psychiatry Research 278: 51–55.
- Nemeroff CB (2016) Paradise lost: The neurobiological and clinical consequences of child abuse and neglect. *Neuron* 89: 892–909.
- Neuner F, Onyut PL, Ertl V, et al. (2008) Treatment of posttraumatic stress disorder by trained lay counselors in an African refugee settlement: A randomized controlled trial. *Journal of Consulting and Clinical Psychology* 76: 686–694.
- Nicholas MK, Coulston CM, Asghari A, et al. (2009) Depressive symptoms in patients with chronic pain. *Medical Journal of Australia* 190: S66–S70.
- Nierenberg AA (2019) Bipolar II disorder is NOT a myth. *The Canadian Journal of Psychiatry* 64: 537–540.
- Nierenberg AA, Farabaugh AH, Alpert JE, et al. (2000) Timing of onset of antidepressant response with fluoxetine treatment. *American Journal* of *Psychiatry* 157: 1423–1428.
- NMHC (2014) The National Review of Mental Health Programmes and Services. Sydney, NSW, Australia: NMHC.
- Nolen WA, Licht RW, Young AH, et al. (2019) What is the optimal serum level for lithium in the maintenance treatment of bipolar disorder? A systematic review and recommendations from the ISBD/IGSLI Task Force on treatment with lithium. *Bipolar Disorders* 21: 394–409.
- Nolen-Hoeksema S, Wisco BE and Ly ubomirsky S (2008) Rethinking rumination. Perspectives on Psychological Science 3: 400–424.
- Norcross JC (2011) Psychotherapy Relationships That Work: Evidence-Based Responsiveness. Oxford: Oxford University Press.
- Novick DM and Swartz HA (2019) Evidence-based psychotherapies for bipolar disorder. *Focus* 17: 238–248.
- Obbels J, Vansteelandt K, Verwijk E, et al. (2019) MMSE changes during and after ECT in late-life depression: A prospective study. The American Journal of Geriatric Psychiatry 27: 934–944.
- Ott CV, Bjertrup AJ, Jensen JH, et al. (2016) Screening for cognitive dysfunction in unipolar depression: Validation and evaluation of

- objective and subjective tools. *Journal of Affective Disorders* 190: 607–615.
- Oud M, Mayo-Wilson E, Braidwood R, et al. (2016) Psychological interventions for adults with bipolar disorder: Systematic review and meta-analysis. *The British Journal of Psychiatry* 208: 213–222.
- Painold A, Mörkl S, Kashofer K, et al. (2019) A step ahead: Exploring the gut microbiota in inpatients with bipolar disorder during a depressive episode. *Bipolar Disorders* 21: 40–49.
- Palmier-Claus JE, Berry K, Bucci S, et al. (2016) Relationship between childhood adversity and bipolar affective disorder: Systematic review and meta-analysis. *The British Journal of Psychiatry* 209: 454–459.
- Pampallona S, Bollini P, Tibaldi G, et al. (2004) Combined pharmacotherapy and psychological treatment for depression: A systematic review. *Archives of General Psychiatry* 61: 714–719.
- Parikh SV, Quilty LC, Ravitz P, et al. (2016) Canadian Network for Mood and Anxiety Treatments (CANMAT) 2016 clinical guidelines for the management of adults with major depressive disorder: Section 2. Psychological treatments. The Canadian Journal of Psychiatry 61: 524–539.
- Park CL (2010) Making sense of the meaning literature: An integrative review of meaning making and its effects on adjustment to stressful life events. *Psychological Bulletin* 136: 257–301.
- Parker G, Bassett D, Outhred T, et al. (2017) Defining melancholia: A core mood disorder. *Bipolar Disorders* 19: 235–237.
- Parker G, Malhi GS, Hamilton A, et al. (2019) Stepwise treatment of acute bipolar depression. *Bipolar Disorders* 21: 465–469.
- Parmentier T and Sienaert P (2018) The use of triiodothyronine (T3) in the treatment of bipolar depression: A review of the literature. *Journal of Affective Disorders* 229: 410–414.
- Paterson R, Durie M, Disley B, et al. (2018) He Ara Oranga: Report of the government inquiry into mental health and addiction. Government Inquiry into Mental Health and Addiction, Wellington, New Zealand, p. 219.
- Paul M, Ford T, Kramer T, et al. (2013) Transfers and transitions between child and adult mental health services. The British Journal of Psychiatry 202: s36–s40.
- Perepletchikova F, Nathanson D, Axelrod SR, et al. (2017) Randomized clinical trial of dialectical behavior therapy for preadolescent children with disruptive mood dysregulation disorder: Feasibility and outcomes. *Journal of the American Academy of Child & Adolescent* Psychiatry 56: 832–840.
- Perera T, George MS, Grammer G, et al. (2016) The clinical TMS society consensus review and treatment recommendations for TMS therapy for major depressive disorder. *Brain Stimulation* 9: 336–346.
- Perugi G, Medda P, Toni C, et al. (2017) The role of Electroconvulsive Therapy (ECT) in bipolar disorder: Effectiveness in 522 patients with bipolar depression, mixed-state, mania and catatonic features. Current Neuropharmacology 15: 359–371.
- Petersen JZ, Porter RJ and Miskowiak KW (2019) Clinical characteristics associated with the discrepancy between subjective and objective cognitive impairment in depression. *Journal of Affective Disorders* 246: 763–774.
- Petrik AM, Kazantzis N and Hofmann SG (2013) Distinguishing integrative from eclectic practice in cognitive behavioral therapies. *Psychotherapy* 50: 392–397.
- Pham S, Porta G, Biernesser C, et al. (2018) The burden of bereavement: Early-onset depression and impairment in youths bereaved by sudden parental death in a 7-year prospective study. American Journal of Psychiatry 175: 887–896.
- Philip NS, Dunner DL, Dowd SM, et al. (2016) Can medication free, treatment-resistant, depressed patients who initially respond to TMS be maintained off medications? A prospective, 12-month multisite randomized pilot study. *Brain Stimulation* 9: 251–257.
- Phillips EJ, Sukasem C, Whirl-Carrillo M, et al. (2018) Clinical pharmacogenetics implementation consortium guideline for HLA genotype and use of carbamazepine and oxcarbazepine: 2017 update. Clinical Pharmacology & Therapeutics 103: 574–581.

Piccinelli M and Wilkinson G (2000) Gender differences in depression: Critical review. *The British Journal of Psychiatry* 177: 486–492.

- Pierce D (2012) Problem solving therapy Use and effectiveness in general practice. Australian Family Physician 41: 676–679.
- Pinto JV, Saraf G, Frysch C, et al. (2019) Cannabidiol as a treatment for mood disorders: A systematic review. The Canadian Journal of Psychiatry 65: 213–227.
- Poels EMP, Bijma HH, Galbally M, et al. (2018) Lithium during pregnancy and after delivery: A review. *International Journal of Bipolar Disorders* 6: 26.
- Popova V, Daly EJ, Trivedi M, et al. (2019) Efficacy and safety of flexibly dosed esketamine nasal spray combined with a newly initiated oral antidepressant in treatment-resistant depression: A randomized double-blind active-controlled study. *American Journal of Psychiatry* 176: 428–438.
- Porter RJ and Douglas KM (2019) Cognitive impairment in people remitted from major depression. *The Lancet Psychiatry* 6: 799–800.
- Porter RJ, Bowie CR, Jordan J, et al. (2013) Cognitive remediation as a treatment for major depression: A rationale, review of evidence and recommendations for future research. Australian and New Zealand Journal of Psychiatry 47: 1165–1175.
- Porter RJ, Robinson LJ, Malhi GS, et al. (2015) The neurocognitive profile of mood disorders – A review of the evidence and methodological issues. *Bipolar Disorders* 17(Suppl. 2): 21–40.
- Post RM, Altshuler LL, Leverich GS, et al. (2006) Mood switch in bipolar depression: Comparison of adjunctive venlafaxine, bupropion and sertraline. *The British Journal of Psychiatry* 189: 124–131.
- Premoli M, Aria F, Bonini SA, et al. (2019) Cannabidiol: Recent advances and new insights for neuropsychiatric disorders treatment. *Life Sciences* 224: 120–127.
- Productivity Commission (2019) Mental Health, Draft Report, Volume 1 (ed Commonwealth of Australia). Canberra, ACT, Australia: Productivity Commission.
- Proudfoot JG, Jayawant A, Whitton AE, et al. (2012) Mechanisms underpinning effective peer support: A qualitative analysis of interactions between expert peers and patients newly-diagnosed with bipolar disorder. BMC Psychiatry 12: 196.
- Pybis J, Saxon D, Hill A, et al. (2017) The comparative effectiveness and efficiency of cognitive behaviour therapy and generic counselling in the treatment of depression: Evidence from the 2nd UK National Audit of psychological therapies. BMC Psychiatry 17: 215.
- Qirjazi E, McArthur E, Nash DM, et al. (2016) Risk of ventricular arrhythmia with citalopram and escitalopram: A population-based study. PLoS ONE 11: e0160768.
- Rachid F (2018) Maintenance repetitive transcranial magnetic stimulation (rTMS) for relapse prevention in with depression: A review. Psychiatry Research 262: 363–372.
- Raskin J, Wiltse CG, Siegal A, et al. (2007) Efficacy of duloxetine on cognition, depression, and pain in elderly patients with major depressive disorder: An 8-week, double-blind, placebo-controlled trial. *American Journal of Psychiatry* 164: 900–909.
- Rasmussen KG (2015a) Do patients with personality disorders respond differentially to electroconvulsive therapy? A review of the literature and consideration of conceptual issues. The Journal of ECT 31: 6–12.
- Rasmussen KG (2015b) Lithium for post-electroconvulsive therapy depressive relapse prevention: A consideration of the evidence. *The Journal of ECT* 31: 87–90.
- Rasmussen KG (2019) Principles and Practice of Electroconvulsive Therapy. Washington, DC: American Psychiatric Association Publishing
- Raue PJ, Schulberg HC, Heo M, et al. (2009) Patients' depression treatment preferences and initiation, adherence, and outcome: A randomized primary care study. *Psychiatric Services* 60: 337–343.
- Ren J, Li H, Palaniyappan L, et al. (2014) Repetitive transcranial magnetic stimulation versus electroconvulsive therapy for major

- depression: A systematic review and meta-analysis. *Progress in Neuro-Psychopharmacology & Biological Psychiatry* 51: 181–189.
- Reynolds CF 3rd, Butters MA, Lopez O, et al. (2011) Maintenance treatment of depression in old age: A randomized, double-blind, placebo-controlled evaluation of the efficacy and safety of donepezil combined with antidepressant pharmacotherapy. *Archives of General Psychiatry* 68: 51–60.
- Reynolds CF 3rd, Buysse DJ, Miller MD, et al. (2006) Paroxetine treatment of primary insomnia in older adults. American Journal of Geriatric Psychiatry 14: 803–807.
- Reynolds CF 3rd, Frank E, Perel JM, et al. (1999) Nortriptyline and interpersonal psychotherapy as maintenance therapies for recurrent major depression: A randomized controlled trial in patients older than 59 years. *Journal of the American Medical Association* 281: 39–45.
- Richter-Levin G and Xu L (2018) How could stress lead to major depressive disorder? *IBRO Reports* 4: 38–43.
- Roberts AL, Gladish N, Gatev E, et al. (2018) Exposure to childhood abuse is associated with human sperm DNA methylation. *Translational Psychiatry* 8: 194.
- Rosa AR, Mercadé C, Sánchez-Moreno J, et al. (2013) Validity and reliability of a rating scale on subjective cognitive deficits in bipolar disorder (COBRA). *Journal of Affective Disorders* 150: 29–36.
- Ross EL (2018) ECT cost effective for treatment-resistant depression. *PharmacoEconomics & Outcomes News* 805: 15.
- Rostami R, Kazemi R, Nitsche MA, et al. (2017) Clinical and demographic predictors of response to rTMS treatment in unipolar and bipolar depressive disorders. *Clinical Neurophysiology* 128: 1961–1970.
- Rowland TA and Marwaha S (2018) Epidemiology and risk factors for bipolar disorder. *Therapeutic Advances in Psychopharmacology* 8: 251–269.
- Rozental A, Andersson G and Carlbring P (2019) In the absence of effects: An individual patient data meta-analysis of non-response and its predictors in internet-based cognitive behavior therapy. *Frontiers in Psychology* 10: 589.
- Rubinow DR, Johnson SL, Schmidt PJ, et al. (2015) Efficacy of estradiol in perrimenopausal depression: So much promise and so few answers. *Depression and Anxiety* 32: 539–549.
- Ruhe HG, Horikx A, van Avendonk MJP, et al. (2019) Tapering of SSRI treatment to mitigate withdrawal symptoms. *The Lancet Psychiatry* 6: 561–562.
- Ruhé HG, Huyser J, Swinkels JA, et al. (2006) Dose escalation for insufficient response to standard-dose selective serotonin reuptake inhibitors in major depressive disorder: Systematic review. *The British Journal of Psychiatry* 189: 309–316.
- Rush AJ (2017) Engaging depressed patients: An essential step in optimizing care. American Journal of Psychiatry 174: 506–507.
- Rush AJ, Trivedi MH, Wisniewski SR, et al. (2006) Acute and longerterm outcomes in depressed outpatients requiring one or several treatment steps: A STAR*D report. *American Journal of Psychiatry* 163: 1905–1917.
- Sackeim HA (2004) Convulsant and anticonvulsant properties of electroconvulsive therapy: Towards a focal form of brain stimulation. Clinical Neuroscience Research 4: 39–57.
- Sackeim HA (2016) Acute continuation and maintenance treatment of major depressive episodes with transcranial magnetic stimulation. *Brain Stimulation* 9: 313–319.
- Sackeim HA, Prudic J, Rice F, et al. (2007) The cognitive effects of electroconvulsive therapy in community settings. *Neuropsychopharmacology* 32: 244–254.
- Sahlem GL, Short EB, Kerns S, et al. (2016) Expanded safety and efficacy data for a new method of performing electroconvulsive therapy: Focal electrically administered seizure therapy. The Journal of ECT 32: 197–203.
- Saloheimo HP, Markowitz J, Saloheimo TH, et al. (2016) Psychotherapy effectiveness for major depression: A randomized trial in a Finnish community. BMC Psychiatry 16: 131.

- Santos Pina L, Bouckaert F, Obbels J., et al. (2016) Maintenance electroconvulsive therapy in severe bipolar disorder: A retrospective chart review. *The Journal of ECT* 32: 23–28.
- Sarris J, Murphy J, Stough C, et al. (2020) S-Adenosylmethionine (SAMe) monotherapy for depression: An 8-week double-blind, randomised, controlled trial. *Psychopharmacology* 237: 209–218.
- Saunders JB, Aasland OG, Babor TF, et al. (1993) Development of the Alcohol Use Disorders Identification Test (AUDIT): WHO collaborative project on early detection of persons with harmful alcohol consumption-II. Addiction 88: 791–804.
- Schatzberg AF (2014) A word to the wise about ketamine. *American Journal of Psychiatry* 171: 262–264.
- Schmid M and Hammar A (2013) A follow-up study of first episode major depressive disorder. Impairment in inhibition and semantic fluency-potential predictors for relapse? *Frontiers in Psychology* 4: 633.
- Schoeyen HK, Kessler U, Andreassen OA, et al. (2014) Treatment-resistant bipolar depression: A randomized controlled trial of electroconvulsive therapy versus algorithm-based pharmacological treatment. American Journal of Psychiatry 172: 41–51.
- Schuch FB, Vancampfort D, Richards J, et al. (2016) Exercise as a treatment for depression: A meta-analysis adjusting for publication bias. *Journal of Psychiatric Research* 77: 42–51.
- Scott J, Paykel E, Morriss R, et al. (2006) Cognitive-behavioural therapy for severe and recurrent bipolar disorders: Randomised controlled trial. *The British Journal of Psychiatry* 188: 313–320.
- Sehatzadeh S, Daskalakis ZJ, Yap B, et al. (2019) Unilateral and bilateral repetitive transcranial magnetic stimulation for treatment-resistant depression: A meta-analysis of randomized controlled trials over 2 decades. *Journal of Psychiatry & Neuroscience* 44: 151–163.
- Seidler ZE, Dawes AJ, Rice SM, et al. (2016) The role of masculinity in men's help-seeking for depression: A systematic review. *Clinical Psychology Review* 49: 106–118.
- Semkovska M and McLoughlin DM (2010) Objective cognitive performance associated with electroconvulsive therapy for depression: A systematic review and meta-analysis. *Biological Psychiatry* 68: 568–577.
- Semkovska M, Landau S, Dunne R, et al. (2016) Bitemporal versus high-dose unilateral twice-weekly electroconvulsive therapy for depression (EFFECT-Dep): A pragmatic, randomized, non-inferiority trial. American Journal of Psychiatry 173: 408–417.
- Semkovska M, Quinlivan L, O'Grady T, et al. (2019) Cognitive function following a major depressive episode: A systematic review and metaanalysis. *The Lancet Psychiatry* 6: 851–861.
- Shear MK (2015) Clinical practice. Complicated grief. *The New England Journal of Medicine* 372: 153–160.
- Shear MK, Frank E, Houck PR, et al. (2005) Treatment of complicated grief: A randomized controlled trial. *Journal of the American Medical Association* 293: 2601–2608.
- Shear MK, Reynolds CF 3rd, Simon NM, et al. (2016) Optimizing Treatment of complicated grief: A randomized clinical trial. *JAMA Psychiatry* 73: 685–694.
- Shear MK, Wang Y, Skritskaya N, et al. (2014) Treatment of complicated grief in elderly persons: A randomized clinical trial. *JAMA Psychiatry* 71: 1287–1295.
- Shnayder N, Bochanova E, Dmitrenko D, et al. (2020) Pharmacogenetics of carbamazepine. *Epilepsy and Paroxysmal Conditions* 11: 364–378.
- Shulman KI, Almeida OP, Herrmann N, et al. (2019) Delphi survey of maintenance lithium treatment in older adults with bipolar disorder: An ISBD task force report. *Bipolar Disorders* 21: 117–123.
- Sial OK, Parise EM, Parise LF, et al. (2020) Ketamine: The final frontier or another depressing end? *Behavioural Brain Research* 383: 112508.
- Sidorov A and Mayur P (2016) Rapid amelioration of severe manic episodes with right unilateral ultrabrief pulse ECT: A case series of four patients. *Australasian Psychiatry* 25(1): 10–12.

- Sim K, Lau WK, Sim J, et al. (2016) Prevention of relapse and recurrence in adults with major depressive disorder: Systematic review and meta-analyses of controlled trials. *International Journal of Neuropsychopharmacology* 19: pyv076.
- Sinha P, Goyal P and Andrade C (2017) A meta-review of the safety of electroconvulsive therapy in pregnancy. *The Journal of ECT* 33: 81–88.
- Sit DK and Haigh S (2019) Use of 'lights' for bipolar depression. Current Psychiatry Reports 21: 45.
- Sit DK, McGowan J, Wiltrout C, et al. (2017) Adjunctive bright light therapy for bipolar depression: A randomized double-blind placebocontrolled trial. American Journal of Psychiatry 175: 131–139.
- Sit DK, Wisner KL, Hanusa BH, et al. (2007) Light therapy for bipolar disorder: A case series in women. *Bipolar Disorders* 9: 918–927.
- Slotema CW, Blom JD, Hoek HW, et al. (2010) Should we expand the toolbox of psychiatric treatment methods to include Repetitive Transcranial Magnetic Stimulation (rTMS)? A meta-analysis of the efficacy of rTMS in psychiatric disorders. *Journal of Clinical Psychiatry* 71: 873–884.
- Smith DJ, Escott-Price V, Davies G, et al. (2016) Genome-wide analysis of over 106 000 individuals identifies 9 neuroticism-associated loci. *Molecular Psychiatry* 21: 749–757.
- Smith K, Ostinelli E, Macdonald O, et al. (2020) COVID-19 and telepsychiatry: Development of evidence-based guidance for clinicians. *JMIR Mental Health* 7: e21108.
- Soares CN (2019) Depression and menopause: An update on current knowledge and clinical management for this critical window. *Medical Clinics of North America* 103: 651–667.
- Sole B, Jimenez E, Torrent C, et al. (2017) Cognitive impairment in bipolar disorder: Treatment and prevention strategies. *International Journal of Neuropsychopharmacology* 20: 670–680.
- Soreca I (2014) Circadian rhythms and sleep in bipolar disorder: Implications for pathophysiology and treatment. Current Opinion in Psychiatry 27: 467–471.
- Southwick SM, Vythilingam M and Charney DS (2004) The psychobiology of depression and resilience to stress: Implications for prevention and treatment. *Annual Review of Clinical Psychology* 1: 255–291.
- Spodniakova B, Halmo M and Nosalova P (2015) Electroconvulsive therapy in pregnancy A review. *Journal of Obstetrics and Gynaecology* 35: 659–662.
- Stahl EA, Breen G, Forstner AJ, et al. (2019) Genome-wide association study identifies 30 loci associated with bipolar disorder. *Nature Genetics* 51: 793–803.
- Staples LG, Dear BF, Johnson B, et al. (2019) Internet-delivered treatment for young adults with anxiety and depression: Evaluation in routine clinical care and comparison with research trial outcomes. *Journal of Affective Disorders* 256: 103–109.
- Stein A, Pearson RM, Goodman SH, et al. (2014) Effects of perinatal mental disorders on the fetus and child. *The Lancet* 384: 1800–1819.
- Stephens S, Ford E, Paudyal P, et al. (2016) Effectiveness of psychological interventions for postnatal depression in primary care: A metaanalysis. *The Annals of Family Medicine* 14: 463–472.
- Stetler C and Miller GE (2011) Depression and hypothalamic-pituitary-adrenal activation: A quantitative summary of four decades of research. Psychosomatic Medicine 73: 114–126.
- Stoffers JM, Vollm BA, Rucker G, et al. (2012) Psychological therapies for people with borderline personality disorder. The Cochrane Database of Systematic Reviews 8: CD005652.
- Strawbridge R, Carter B, Marwood L, et al. (2019) Augmentation therapies for treatment-resistant depression: Systematic review and meta-analysis. The British Journal of Psychiatry 214: 42–51.
- Stroud CB, Davila J and Moyer A (2008) The relationship between stress and depression in first onsets versus recurrences: A meta-analytic review. *Journal of Abnormal Psychology* 117: 206–213.
- Tafet GE and Nemeroff CB (2015) The links between stress and depression: Psychoneuroendocrinological, genetic, and environmental interactions.

- The Journal of Neuropsychiatry and Clinical Neurosciences 28: 77–88
- Takahashi JS (2017) Transcriptional architecture of the mammalian circadian clock. Nature Reviews Genetics 18: 164–179.
- Takeshima M, Utsumi T, Aoki Y, et al. (2020) Efficacy and safety of bright light therapy for manic and depressive symptoms in patients with bipolar disorder: A systematic review and meta-analysis. *Psychiatry* and Clinical Neurosciences 74: 247–256.
- Targum SD, Cameron BR, Ferreira L, et al. (2018) An augmentation study of MSI-195 (S-adenosylmethionine) in major depressive disorder. *Journal of Psychiatric Research* 107: 86–96.
- Taylor SF, Bhati MT, Dubin MJ, et al. (2017) A naturalistic, multi-site study of repetitive transcranial magnetic stimulation therapy for depression. *Journal of Affective Disorders* 208: 284–290.
- Te Rau Matatini (2015) Kaupapa Māori Mental Health and Addiction Services: Best Practice Framework. Wellington: Te Rau Matatini.
- Teng S, Guo Z, Peng H, et al. (2017) High-frequency repetitive transcranial magnetic stimulation over the left DLPFC for major depression: Session-dependent efficacy: A meta-analysis. *European Psychiatry* 41: 75–84.
- Terman M, Terman JS and Williams JBW (1998) Seasonal affective disorder and its treatments. *Journal of Psychiatric Practice* 4.
- The British Psychological Society (2011) Good Practice Guidelines on the Use of Psychological Formulation. Leicester: The British Psychological Society.
- Thompson C, Hamilton SP and Hippman C. (2015) Psychiatrist attitudes towards pharmacogenetic testing, direct-to-consumer genetic testing, and integrating genetic counseling into psychiatric patient care. *Psychiatry Research* 226: 68–72.
- Tint A, Haddad PM and Anderson IM (2008) The effect of rate of antidepressant tapering on the incidence of discontinuation symptoms: A randomised study. *Journal of Psychopharmacology* 22: 330–332.
- Tohen M, Vieta E, Calabrese J, et al. (2003) Efficacy of olanzapine and olanzapine-fluoxetine combination in the treatment of bipolar I depression. Archives of General Psychiatry 60: 1079–1088.
- Tomson T and Battino D (2012) Teratogenic effects of antiepileptic drugs. The Lancet Neurology 11: 803–813.
- Topol EJ (2015) The Patient Will See You Now: The Future of Medicine is in Your Hands. New York: Basic Books.
- Torrent C, Bonnin Cdel M, Martinez-Aran A, et al. (2013) Efficacy of functional remediation in bipolar disorder: A multicenter randomized controlled study. *American Journal of Psychiatry* 170: 852–859.
- Tørring N, Sanghani SN, Petrides G, et al. (2017) The mortality rate of electroconvulsive therapy: A systematic review and pooled analysis. Acta Psychiatrica Scandinavica 135: 388–397.
- Tourian L, LeBoeuf A, Breton JJ, et al. (2015) Treatment options for the cardinal symptoms of disruptive mood dysregulation disorder. *Journal of the Canadian Academy of Child and Adolescent Psychiatry* 24: 41–54.
- Town JM, Abbass A, Stride C, et al. (2017) A randomised controlled trial of Intensive Short-Term Dynamic Psychotherapy for treatment resistant depression: The Halifax Depression Study. *Journal of Affective Disorders* 214: 15–25.
- Tremain H, Fletcher K and Murray G (2020a) Conceptualizing the later stage of bipolar disorder: Descriptive analyses from the ORBIT trial. *Bipolar Disorders*. Epub ahead of print 29 May. DOI: 10.1111/ bdi.12943.
- Tremain H, Fletcher K and Murray G (2020b) Number of episodes in bipolar disorder: The case for more thoughtful conceptualization and measurement. *Bipolar Disorders* 22: 231–244.
- Tremain H, Fletcher K, Scott J, et al. (2019) Does stage of illness influence recovery-focused outcomes after psychological treatment in bipolar disorder? A systematic review protocol. *Systematic Reviews* 8: 125.
- Trevizol AP, Downar J, Vila-Rodriguez F, et al. (2020) Predictors of remission after repetitive transcranial magnetic stimulation for the treatment

- of major depressive disorder: An analysis from the randomised noninferiority THREE-D trial. *EClinicalMedicine* 22: 100349.
- Tseng P-T, Chen Y-W, Tu K-Y, et al. (2016) Light therapy in the treatment of patients with bipolar depression: A meta-analytic study. *European Neuropsychopharmacology* 26: 1037–1047.
- Tunnard C, Rane LJ, Wooderson SC, et al. (2014) The impact of child-hood adversity on suicidality and clinical course in treatment-resistant depression. *Journal of Affective Disorders* 152–154: 122–130.
- Tyrer P, Mulder R, Kim Y-R, et al. (2019) The development of the ICD-11 classification of personality disorders: An amalgam of science, pragmatism, and politics. *Annual Review of Clinical Psychology* 15: 481–502.
- Uher R (2014) Gene–environment interactions in severe mental illness. Frontiers in Psychiatry 5: 48.
- Uher R and Zwicker A (2017) Etiology in psychiatry: Embracing the reality of poly-gene-environmental causation of mental illness. World Psychiatry 16: 121–129.
- Uher R, Dernovsek MZ, Mors O, et al. (2011) Melancholic, atypical and anxious depression subtypes and outcome of treatment with escitalopram and nortriptyline. *Journal of Affective Disorders* 132: 112–120.
- UK Department of Health (2011) No health without mental health. London. Available at: assets.publishing.service.gov.uk/government/uploads/system/uploads/attachment_data/file/213761/dh_124058.pdf (accessed 24 November 2020).
- UK ECT Review Group (2003) Efficacy and safety of electroconvulsive therapy in depressive disorders: A systematic review and meta-analysis. *The Lancet* 361: 799–808.
- US Department of Health and Human Services (2003) Achieving the Promise. Rockville, MD: New Freedom Commission on Mental Health.
- US Food & Drug Administration (2012) FDA Drug Safety Communication: Revised recommendations for Celexa (citalopram hydrobromide) related to a potential risk of abnormal heart rhythms with high doses. US Food & Drug Administration, Silver Spring, MD.
- Van Der Loos ML, Mulder PG, Hartong EG, et al. (2009) Efficacy and safety of lamotrigine as add-on treatment to lithium in bipolar depression: A multicenter, double-blind, placebo-controlled trial. *Journal of Clinical Psychiatry* 70: 223–231.
- Van Os J, Guloksuz S, Vijn TW, et al. (2019) The evidence-based group-level symptom-reduction model as the organizing principle for mental health care: Time for change? World Psychiatry 18: 88–96.
- Vaudreuil CAH, Faraone SV, Di Salvo M, et al. (2019) The morbidity of subthreshold pediatric bipolar disorder: A systematic literature review and meta-analysis. *Bipolar Disorders* 21: 16–27.
- Vazquez G, Tondo L and Baldessarini RJ (2011) Comparison of antidepressant responses in patients with bipolar vs. unipolar depression: A meta-analytic review. *Pharmacopsychiatry* 44: 21–26.
- Vieta E and Torrent C (2016) Functional remediation: The pathway from remission to recovery in bipolar disorder. World Psychiatry 15: 288–289.
- Voigt J, Carpenter L and Leuchter A (2019) A systematic literature review of the clinical efficacy of repetitive transcranial magnetic stimulation (rTMS) in non-treatment resistant patients with major depressive disorder. *BMC Psychiatry* 19: 13.
- Wang X, Cheng S and Xu H (2019) Systematic review and meta-analysis of the relationship between sleep disorders and suicidal behaviour in patients with depression. *BMC Psychiatry* 19: 303.
- Ward HB, Fromson JA, Cooper JJ, et al. (2018) Recommendations for the use of ECT in pregnancy: Literature review and proposed clinical protocol. *Archives of Women's Mental Health* 21: 715–722.
- Weersing VR, Jeffreys M, Do M-CT, et al. (2017) Evidence base update of psychosocial treatments for child and adolescent depression. *Journal* of Clinical Child & Adolescent Psychology 46: 11–43.
- Weiner RD and Reti IM (2017) Key updates in the clinical application of electroconvulsive therapy. *International Review of Psychiatry* 29: 54–62.

- Weiss A, Hussain S, Ng B, et al. (2019) Royal Australian and New Zealand College of Psychiatrists professional practice guidelines for the administration of electroconvulsive therapy. Australian and New Zealand Journal of Psychiatry 53: 609–623.
- Wesseloo R, Kamperman AM, Munk-Olsen T, et al. (2016) Risk of postpartum relapse in bipolar disorder and postpartum psychosis: A systematic review and meta-analysis. *American Journal of Psychiatry* 173: 117–127.
- Whiting PF, Wolff RF, Deshpande S, et al. (2015) Cannabinoids for medical use: A systematic review and meta-analysis. *Journal of the American Medical Association* 313: 2456–2473.
- Williams NR, Heifets BD, Blasey C, et al. (2018) Attenuation of antidepressant effects of ketamine by opioid receptor antagonism. *American Journal of Psychiatry* 175: 1205–1215.
- Wirz-Justice A, Benedetti F and Terman M (2009) Chronotherapeutics for Affective Disorders: A Clinician's Manual for Light and Wake Therapy. Basel: Karger.
- Wirz-Justice A, Quinto C, Cajochen C, et al. (1999) A rapid-cycling bipolar patient treated with long nights, bedrest, and light. *Biological Psychiatry* 45: 1075–1077.
- Wong VKH, Tor PC, Martin DM, et al. (2019) Effectiveness and cognitive changes with ultrabrief right unilateral and other forms of electroconvulsive therapy in the treatment of mania. *The Journal of ECT* 35: 40–43.
- Woods NF, Smith-DiJulio K, Percival DB, et al. (2008) Depressed mood during the menopausal transition and early postmenopause: Observations from the Seattle Midlife Women's Health Study. *Menopause* 15: 223–232.
- Wray NR, Ripke S, Mattheisen M, et al. (2018) Genome-wide association analyses identify 44 risk variants and refine the genetic architecture of major depression. *Nature Genetics* 50: 668–681.
- Yatham LN, Kennedy SH, Parikh SV, et al. (2018) Canadian Network for Mood and Anxiety Treatments (CANMAT) and International Society for Bipolar Disorders (ISBD) 2018 guidelines for the management of patients with bipolar disorder. *Bipolar Disorders* 20: 97–170.
- Yorguner Kupeli N, Bulut NS, Carkaxhiu Bulut G, et al. (2018) Efficacy of bright light therapy in bipolar depression. *Psychiatry Research* 260: 432–438.
- Young AH, McElroy SL, Bauer M, et al. (2010) A double-blind, placebocontrolled study of quetiapine and lithium monotherapy in adults in the acute phase of bipolar depression (EMBOLDEN I). *Journal of Clinical Psychiatry* 71: 150–162.
- Young AI (2019) Solving the missing heritability problem. *PLoS Genetics* 15: e1008222.
- Young ML, Pipingas A, White JD, et al. (2019) A systematic review and meta-analysis of B vitamin supplementation on depressive symptoms,

- anxiety, and stress: Effects on healthy and 'at-risk' individuals. *Nutrients* 11: 2232.
- Zarate CA, Brutsche NE, Ibrahim L, et al. (2012) Replication of ketamine's antidepressant efficacy in bipolar depression: A randomized controlled add-on trial. *Biological Psychiatry* 71: 939–946.
- Zarate CA Jr, Singh JB, Carlson PJ, et al. (2006) A randomized trial of an N-methyl-D-aspartate antagonist in treatment-resistant major depression. Archives of General Psychiatry 63: 856–864.
- Zhang Z, Zhang L, Zhang G, et al. (2018) The effect of CBT and its modifications for relapse prevention in major depressive disorder: A systematic review and meta-analysis. BMC Psychiatry 18: 50.
- Zheng W, Cai D-B, Xiang Y-Q, et al. (2020a) Adjunctive intranasal esketamine for major depressive disorder: A systematic review of randomized double-blind controlled-placebo studies. *Journal of Affective Disorders* 265: 63–70.
- Zheng W, Li W, Qi H, et al. (2020b) Adjunctive folate for major mental disorders: A systematic review. *Journal of Affective Disorders* 267: 123–130.
- Zhou T-H, Dang W-M, Ma Y-T, et al. (2018) Clinical efficacy, onset time and safety of bright light therapy in acute bipolar depression as an adjunctive therapy: A randomized controlled trial. *Journal of Affective Disorders* 227: 90–96.
- Zhou X, Michael KD, Liu Y, et al. (2014) Systematic review of management for treatment-resistant depression in adolescents. BMC Psychiatry 14: 340.
- Zhou X, Teng T, Zhang Y, et al. (2020) Comparative efficacy and acceptability of antidepressants, psychotherapies, and their combination for acute treatment of children and adolescents with depressive disorder: A systematic review and network meta-analysis. *The Lancet Psychiatry* 7: 581–601.
- Zimmer-Gembeck MJ and Skinner EA (2016) The development of coping: Implications for psychopathology and resilience. In: Cicchetti D (ed.) *Developmental Psychopathology*, 3rd Edition. New York: John Wiley & Sons, pp. 1–61.
- Zimmerman M, Chelminski I, Young D, et al. (2014) A clinically useful self-report measure of the DSM-5 mixed features specifier of major depressive disorder. *Journal of Affective Disorders* 168: 357–362.
- Zohar J, Stahl S, Moller H-J, et al. (2015) A review of the current nomenclature for psychotropic agents and an introduction to the Neuroscience-based Nomenclature. *European Neuropsychopharmacology* 25: 2318–2325.
- Zuardi AW, Crippa JAS, Dursun SM, et al. (2008) Cannabidiol was ineffective for manic episode of bipolar affective disorder. *Journal of Psychopharmacology* 24: 135–137.